





PAGE 4

TERMS & CONDITIONS

PAGE 6

PRODUCT INFO

PAGE 10

MATERIALS & FINISHES

PAGE 13

UNIFLEX

PAGE 43

DISCOVER

PAGE 105

ALPHABET

PAGE 125

PRODIGY

PAGE 129

WARRANTY

<u>Authorized Dealers</u>: Only dealers ("Dealer") that have signed a written dealer agreement with Artcobell Corporation ("ABC"), have been approved by ABC, and are in good standing with ABC are authorized to market, provide pricing, and submit orders for ABC products.

<u>Pricing</u>: All pricing provided by ABC to Dealers is based on the current list price and excludes taxes, freight, delivery, and installation. Except as stated in a quote number issued by ABC, any discount ABC offers a Dealer will be from current list price at the discount stated in the Dealer's agreement. In order to obtain the discount in an issued quote number, Dealer must provide the quote number, discount and pricing at the time it submits a purchase order. If the correct quote number and pricing are not provided, the Dealer will receive its discount stated in the Dealer's agreement.

Payment Terms: ABC will invoice Dealer for product upon shipment, and for services upon their substantial completion, each of which may occur in stages. Dealer agrees to pay each invoice 1% 10 Net 30 days from the invoice date. Payment must be received within 10 days of invoice date to receive the 1% discount. Credit card payment terms are net 30. No payment may be withheld because of partial delivery. Dealer will pay interest on any unpaid amount due at the lower of 1.5% per month or the highest rate allowed by law. If ABC takes any action to collect any amount due, Dealer will pay all costs and expenses, including court costs and reasonable attorney fees, incurred by ABC in collecting such amount.

Order Placement and Acknowledgments: Dealers will submit all orders with complete model number (i.e., color, frame, material, finish), and for product that must be shipped in cartons, carton quantity. ABC will not process or put into production an order without complete model number. Lead time will be calculated based on the time the order is processed. After an order is processed, ABC will acknowledge the order via email or fax. Acknowledgments provided by ABC represent estimated completion dates and are not contractually binding. Any expenses incurred as a result of longer lead times will be the responsibility of the dealer. Dealer is responsible for checking the acknowledgment and immediately notifying ABC of any discrepancies.

<u>Changes and Cancellations:</u> Changes requested by Dealer after ABC has acknowledged the order must be sent in writing and are subject to written approval by ABC and additional charges. If ABC approves in writing any request by Dealer to cancel all or any part of an order after 48 hours from time of acknowledgment, dealer agrees to pay 25% cancellation fee.

<u>Returns:</u> Product will not be returned for refund, credit, or replacement, except on written approval of an officer of ABC. If approved by ABC, dealer agrees to pay a 25% restocking fee of net product price, in addition to pick-up, uninstall and freight charges

<u>Delays:</u> ABC will not be liable for any delay or interruption in its performance caused by circumstances beyond its reasonable control, including, without limitation, strikes, lockouts, work stoppages, accidents, terrorism, and availability of materials, acts of nature or God, inability to obtain transportation, or acts of the enemy. Delays so caused will not release Dealer from its obligation to accept and pay for the product.

Storage: Safe and adequate storage space will be provided by Dealer.

Delivery and Installation: All shipments are F.O.B. ABC's factory or distribution center. Delivery is always quoted to take place during ABC's regular working hours on ABC's regularly scheduled business days (holidays excluded). Dealer will pay additional labor costs resulting from overtime work performed at Dealer's request. Dealer is responsible for providing: a clean, debris-free space with electricity, heat, hoisting/elevator service, and adequate facilities for off-loading, staging, uncartoning, and moving product; insurance and permits required at the site; and disposal containers. Delivery does not include the following additional expenses, which are the responsibility of Dealer: providing a licensed electrician, as required by national or local codes, to connect products to building power. If the space is under construction or other trades are working in the same space during the product installation, Dealer will immediately inspect the product on delivery for defects. If Dealer or Dealer's customer is not available to inspect product on delivery, then Dealer and Dealer's customer accept that all product was delivered in satisfactory condition and Dealer accepts all responsibility for any damages found later.

Loss and Damages: After delivery of product to Dealer' shipper or, if ABC is arranging freight, after delivery to shipping address, all risk of loss or damage shall pass to Dealer, including, without limitation, any loss or damage caused by weather, other trades (such as painting or plastering, electrical or telephone installation), fire or other elements, and Dealer agrees to hold ABC harmless from any such loss or damage.

<u>Title and Ownership:</u> All products will remain the personal property of, and title thereto will remain with, ABC until fully paid. ABC shall have the right, in addition to all other rights it may possess, at any time for credit reasons, ABC's reasonable belief Dealer may default, or Dealer's default, to withhold shipments, in whole or in part. Dealer will, on request of ABC, execute and deliver to ABC such instru-

ments as ABC requests to protect its interests in the state in which such product may be shipped or at any time located.

Warranties: Dealer's remedies are limited exclusively to those set forth in ABC's standard limited warranty as published at www.artcobell.com at the time of delivery of the product to carrier. ABC MAKES NO WARRANTY, EXPRESS OR IMPLIED, WITH RESPECT TO ANY PRODUCT OR SERVICE FURNISHED TO DEALER, AND ANY IMPLIED WARRANTIES OF MERCHANTABILITY OR FITNESS FOR A PARTICULAR PURPOSE ARE EXPRESSLY DISCLAIMED BY ABC. No agent, employee, or representative of ABC has any authority to make any warranty or representation to Dealer on behalf of ABC with respect to any product or service provided to Dealer by ABC. In no event will Artcobell be liable for any consequential, indirect, incidental, or punitive damages.

<u>Shipment Terms:</u> All orders shall be shipped prepaid and, unless specified, by ABC's carrier of choice. "Best way" shipping will be used. Pricing on shipments is an estimate and may vary by special charges incurred due to the consignee. These are estimates and additional charges are the responsibility of the Dealer.

LTL shipments are dock-to-dock at Dealer's expense. Any special delivery considerations are the responsibility of the consignee. This includes any accessorial charges billed by the carrier. LTL shipments may also be subject to a packaging surcharge.

Delivery dates are the responsibility of the carrier unless otherwise agreed to between Artcobell Corporation and the consignee. No expenses will be incurred by Artcobell Corporation for missed delivery appointments. Delivery scheduling is to be handled between the dealer and the carrier. All expenses incurred due to detention or other factors, caused by the consignee, shall be the responsibility of the dealer. If the delivery location is not ready for receipt of a shipment, all charges incurred by the freight company will be passed on to the dealer. If the shipment returns to Artcobell Corporation, the costs for handling and restocking will be billed back to the dealer, along with an administrative fee of 5% of the order total.

ABC will assess a service fee of \$250 per load for all "live loads". If a "live load" appointment is missed by more than 2 hours after the start of the scheduled pick up window, an additional missed appointment fee of \$250 will be assessed to the Dealer responsible for the coordination of the shipment. The carrier will not be guaranteed immediate attention if a live load appointment is missed, and the load may need to be rescheduled. Shipments outside of the continental U.S. are to be pre-arranged by the dealer. Due to dock space, all "live loads" must meet appointment times and "live loads" will be permitted on a "first come - first serve" basis. The carrier will not be guaranteed immediate attention if the appointment is missed. "Live loads" will take a minimum of 3 hours to load. Artcobell Corporation will not be responsible for any expenses incurred by the scheduling dealer if an appointment time is not met. All scheduling and coordination of 3rd party carriers must be arranged by the dealer.

Shipment Damages: All shipments should be carefully inspected at the time of delivery by the consignee. Any damages are to be noted on the bill of lading at the time of delivery. Concealed damage must be reported within 15 days of receipt of shipment. Damaged freight must be held at the point of delivery, along with original packaging to be considered for a claim. Digital photos are required and will speed up the claims process. Shipments left unopened for a period of more than 15 days will not be considered for claim or replacement. Shipment liability ceases after 15 days of delivery.

<u>Shipment Shortages:</u> Shortages not reported within 15 days of shipment receipt will not be honored for a claim. Shortages must be noted on the bill of lading at the time of delivery and reported to Artcobell within 15 days for consideration.

Dealer's and User's Care and Use Instructions: Products are to be used for their intended purpose and inspected on a regular basis to avoid structural failures and possible injury. Inspections are to include verifying there are no loose or missing screws, rivets, or other fasteners. Products are to be inspected for cracks, fatigue, or broken welds. Products that have adjustability are to be inspected to ensure the fasteners are installed and adjusted properly. Any product showing signs of damage or improper adjustment must be removed from service immediately and notice must be promptly provided to ABC and the the furnishing dealer. Repairs are to be made with factory authorized parts and methods.

<u>Other:</u> Questions about invoices must be communicated to ABC within 15 days of the invoice date. These Terms and Conditions may be changed by ABC without notice and are the only terms and conditions which apply to ABC's products. These Terms and Conditions are governed by Texas law, without regard to its conflicts of laws provisions. In the event of a dispute, the non-prevailing party will pay the prevailing party's reasonable attorneys' fees.

* Prices, discounts, payment terms, and other terms and conditions applicable to the sale of products to THE Dealer are subject to change by Artcobell.

artcobel

Uniflex



Uniflex (11 1/2", 13 1/2") Seat 12.25"w x 10.25"d Back 10.25"w x 12"h



Uniflex (15 1/2", 17 1/2" task, stool) Seat 15.75"w x 14.5"d Back 14"w x 15.5"h

Discover



Discover (12", 14") Seat 12.25"w x 11"d Back 12.25"w x 12.25"h



Discover (16", 18") Seat 16"w x 16"d Back 16"w x 15.75"h



Discover (18" A+, 18 1/2") Seat 17"w x 15.5"d Back 17"w x 17"h



Discover HD Seat 17.75"w x 16.5"d Back 17.625"w x 16.5"h

Alphabet



Alphabet (6", 12", 14") Seat 14.125"w x 14"d Back 13"w x 14"h



Alphabet (16", 18") Seat 16.25"w x 16.5"d Back 14.875"w x 15.5"h



Alphabet Plywood Seat 16.5"w x 16"d Back 15.25"w x15"h

Prodigy



Prodigy (15 1/2", 17 1/2") Seat 16.25"w x 15"d Back 15.75"w x 16.5"h



Nylon Surface Saver (4) Swivel Glide All-purpose for use on VCT or Carpet Accepts Interchangeable/ Replaceable Glide Caps



Steel Glide Caps Field Installed ASA-GCK1 100 caps per kit



Bell Glide (B) For use on 5-star task and Stool bases. Nylon base



Non-Skid Glide Caps Field Installed ASA-GCK2 100 caps per kit



Cantilever Toe Glide Select from nylon (3), Steel (1) Felt (F) or Non-skid (2) button Glide inserts.



Nylon Glide Caps Field Installed ASA-GCK3 100 caps per kit



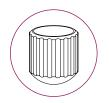
Cantilever Heel Glide Select from nylon (3), Steel (1) Felt (F) or Non-skid (2) button Glide inserts.



Felt Glide Caps Field Installed ASA-GCKF 100 caps per kit



Discover HD Stacker (DSOA) Nylon (4)



Boot Glide (**) Non-Skid Rubber Available in Multiple Colors VCT or Carpet flooring

REFER TO SPECIFIC PRODUCT PAGES FOR GLIDE AVAILABILITY BY MODEL.

NOTE ON GLIDES & FLOOR MAINTENANCE

Our research shows that no single solution can provide optimum performance across all floor types and conditions. Overall performance is based upon the type of flooring, preventative floor maintenance program and glide design & material selection. To maximize the performance of your furniture glides, floors must be properly prepared, and maintained. Soil, grit and the wrong polish can make a floor susceptible to damage regardless of the glides used on your furniture. Your flooring installer and/or manufacturer can provide specific guidelines on floor maintenance.

CASTERS



Hard Wheel (H) 50mm Dual Hard Wheel 7/16 x 7/8 brass grip ring



TA-CPS4 50mm Dual Soft Wheel Locking Caster 3/8" - 16 x 1" Threaded Stem



TA-CPS37T4 37 mm Dual Wheel Caster 3/8" - 16 × 1" Threaded Stem



37 mm Dual Wheel Caster 3/8" - 16 x 1" Steel Grip Ring Stem



Rubber 75mm Caster (8) Locking Caster 3/8" - 16 x 1" Threaded Stem



TA-MPC2 4" Diameter Rubber Caster Locking Caster 3/8" - 16 × 1 1/2" Threaded Stem

REFER TO SPECIFIC PRODUCT PAGES FOR CASTER AVAILABILITY BY MODEL.

NOTE ON GLIDES & FLOOR MAINTENANCE

Our research shows that no single solution can provide optimum performance across all floor types and conditions. Overall performance is based upon the type of flooring, preventative floor maintenance program and glide design & material selection. To maximize the performance of your furniture glides, floors must be properly prepared, and maintained. Soil, grit and the wrong polish can make a floor susceptible to damage regardless of the glides used on your furniture. Your flooring installer and/or manufacturer can provide specific guidelines on floor maintenance.

Student Desks & Combos



Laminate 3/4" MDF Flat Clear Edge (3)



Laminate 3/4" MDF Permatuff Flat Edge (N)



Laminate 3/4" Particleboard Flat Edge (G)



Solid Plastic (S) 9/16" Solid Plastic

Tables



Laminate 11/8" Particleboard Core Flat Edge (F)



Laminate 1" MDF Core Permatuff Edge (M)



Phenolic (P) 1" Phenolic Core Phenolic Edge



Epoxy (Y) 1" Epoxy Core Epoxy Edge

REFER TO SPECIFIC PRODUCT PAGES FOR TOP AVAILABILITY BY MODEL.

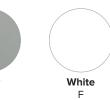
Gricobe


Metal Frames



Phenolic Tops

Black Gray K







Solid Plastic Work Surfaces





Solid Plastic Seats & Backs











NOTE: NOT ALL COLORS ARE AVAILABLE ON ALL MODELS. REFER TO FINISH CODE MATRIX BY PRODUCT CATEGORY FOR AVAILABILITY.

Due to pattern scale and color variations in computer monitors and printers, we strongly suggest you view actual samples before making surface material selections.

Core Laminates



Bannister Oak 80



Fusion Maple 7M



Nepal Teak 72



Wild Cherry 4S



Grey Glace 18



Grey Nebula 69



Mystique Ńight F2

Select Laminates



Blue Agave U9



Eggplant V2



Pomogranate V3



Sprout T5



Sweet Corn U4



Tangerine T4



Aqua Fizz 4Α



Cream Fizz 4C



Organic Cotton 2G



2N

Premium Laminates



Strandz Astro 88



Vapor 8B



Strandz Cosmic 8C



Echo Blond 8H



Echo Tan 8J



High Line 8K



Walnut Heights 8L



Skyline Walnut 8M


Markerboard Laminates



White W5











NOTE: NOT ALL COLORS ARE AVAILABLE ON ALL MODELS. REFER TO FINISH CODE MATRIX BY PRODUCT CATEGORY FOR AVAILABILITY.

Due to pattern scale and color variations in computer monitors and printers, we strongly suggest you view actual samples before making surface material selections.

Permatuff Edge (M, N)

2mm Edge Banding (E), Flat Edge ¾" (G), and 11/8" (F)









Poly Shell Colors



flame retardant poly shells



upholstery colors







NOTE: NOT ALL COLORS ARE AVAILABLE ON ALL MODELS. REFER TO FINISH CODE MATRIX BY PRODUCT CATEGORY FOR AVAILABILITY.

Due to pattern scale and color variations in computer monitors and printers, we strongly suggest you view actual samples before making surface material selections.

UNIFLEX

STATEMENT OF LINE - 14

FINISH CODE MATRIX - 18

SEATING - 20

COMBO DESK - 24

STUDENT DESK - 26

ACTIVITY TABLES - 29

SOLID PLASTIC - 33

COMPUTER TABLE - 37

TEACHER DESK - 38

MOBILE CAFETERIA - 39

grtcobel

STATEMENT OF LINE

UNIFLEX



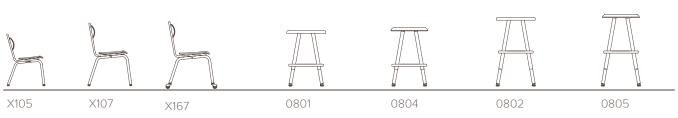
7100 Series | Four Leg Stacking Chair



Gas-Lift Swivel Chair Gas-Lift Swivel Lab Stool 7900 Series | Four Leg Swivel Stool



7400 Series | Four Leg Combo Desk 7800 Series | Sled Combo Desk



Solid Plastic | Four Leg Chair (X-Series) Solid Plastic | Four Leg Stool (08 Series)

STATEMENT OF LINE

UNIFLEX



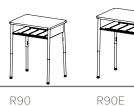
(H400 Series)

Solid Plastic | Four Leg Combo Desk



H057S

Solid Plastic | Sled Combo Desk (H000 Series)



R90

R90 Series | Open Front Desk



7SD Series | Student Desk



Rectangle



Round



Square



Half Round



Trapezoid

1200 Series | Activity Tables





Horseshoe

Kidney

1200 Series | Activity Tables

STATEMENT OF LINE

UNIFLEX

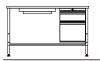


CY Series

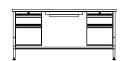
24"d (CY13-16)



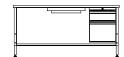
30"d (CY03-06)



D4R0



D500



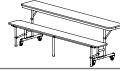
D5R0



D500 Series



ABR | Rectangular



ABC | Convertible



ANSU | Rectangular Stool



ANSP | Elliptical Stool



ANSR | Round Stool

Mobile Cafeteria Tables



ASTU | Rectangular Table Unit Mobile Cafeteria Tables



ASRT | Round Table Unit

				Seating				Con	nbos		Studen	t Desks		Tables		Teacher Desk
Frame Finishes Core	Code	7100 Series Four Leg Chairs	7900 Series Swivel Stool	Gas-Lift Chair & Stool	X - Series Four Leg Chair	08 Series Four Leg Stool	7400 Series Four Leg Combo	7800 Series Sled Combo	H400 Series Four Leg Combo Desk	H000 Series Sled Combo Desk	R90 Open Front Desk	7SD Series Student Desks	1200 Series Activity Tables	Computer Tables	Mobile Cafeteria	D400/D500 Series
Black	7	✓	✓	✓	✓	✓	✓	-	✓	-	✓	✓	✓	✓	✓	✓
Chardark	2	✓	✓	-	✓	✓	✓	-	✓	-	✓	✓	-	✓	-	-
Chrome	5	✓	✓	-	✓	✓	✓	✓	✓	✓	-	✓	-	-	-	-
Titanium	4	✓	✓	-	✓	✓	✓	-	✓	-	✓	✓	✓	✓	✓	-
Laminates Core																
Bannister Oak	08	-	-	-	-	-	√	√	-	-	√	√	√	✓	√	✓
Fusion Maple	7M	-	-	-	-	-	√	√	-	-	✓	√	√	✓	✓	√
Gray Glace	18	-	-	-	-	-	√	√	-	-	✓	√	✓	✓	✓	√
Mystique Night	F2	-	-	-	-	-	✓	√	-	-	√	√	√	✓	✓	✓
Nepal Teak	72	-	-	-	-	-	✓	/	-	-	√	✓	✓	✓	✓	✓
Wild Cherry	4S	-	-	-	-	-	✓	/	-	-	√	✓	✓	✓	✓	√
Grey Nebula	69	-	-	-	-	-	✓	/	-	-	√	✓	✓	✓	✓	√
Laminates Select																
Blue Agave	U9	-	_	-	-	-	-	_	_	-	√	√	√	-	√	
Eggplant	V2	_	_	_	_	_	_	_	_	_	✓ ·	✓	✓	_	<u> </u>	· ·
Pomegranate	V3	_	_	_	_	_	_	_	_	_	✓ ·	√	✓	_		√
Sprout	T5	_	_	_	_	_	_	_	_	_	√ ·	<i>'</i>	· ✓	_		
Sweet Corn	U4	_	_	_	_	_	_	_	_	_	✓	√	✓	_	✓	√
Tangerine	T4	_	-	_	_	_	-	_	_	_	√	√	✓	-	√	_
Fizz Aqua	4A	-	-	-	-	-	-	-	-	-	✓	✓	✓	-	√	✓
Fizz Cream	4C	_	-	_	_	-	_	_	_	_	✓	√	✓	-	√	_
Cotton Organic	2G	-	-	-	-	-	-	-	-	-	✓	✓	✓	-	√	✓
Cotton Raw	2N	-	-	-	-	-	-	-	-	-	√	✓	✓	-	√	✓
Solid Plastic Seats & Backs			l					l								
Black	8	_	_	_	√	√	_	_	√	√	_	-	_	_		_
Burgundy	В	-	_	-	· ·	· ·	-	-	· ·	· /	-	-	-	-		_
Gray	K	_	_	_	· ·	· ·	_	_	· ·	· /	-	_	_	_	_	-
Navy	N	_	_	_	·	· ✓	_	_	·	·	_	_	-	_	_	_
Sand	3	-	-	-	✓	✓	-	-	✓	√	-	_	-	-	-	-
Solid Plastic Tops (S)																
Beige	4	_	_	_	_	_	√	√	✓	√	√	√	_	_		_
Gray	K	-	_	_	_	-	√	√	√	√	√	✓	_	-		-
Sugar Maple	D	-	_	-	_	-	√	→	√	√	√	√	-	-		
Wild Cherry	S	_	_	_	_	_	· ✓	· /	· ·	· ·	<i>'</i>	· ·	_	_		_
Edges Permatuff (N,M)							· ·									
Black	0	-	-	-	-	-	✓	✓	-	-	✓	✓	✓	✓	√	✓
Edges Flat Edge (F)																
Black	0	-	-	-	-	-	-	-	-	-	-	-	✓	✓	-	√
Natural	8	-	-	-	-	-	-	-	-	-	-	-	✓	✓	-	✓
Titanium	4	-	-	-	-	-	-	-	-	-	-	-	✓	✓	-	✓

				Seating				Com	ıbos		Studen	t Desks		Tables		Teacher Desk
Standard Poly Shell Colors	Code	7100 Series Four Leg Chairs	7900 Series Swivel Stool	Gas-Lift Chair & Stool	X - Series Four Leg Chair	08 Series Four Leg Stool	7400 Series Four Leg Combo	7800 Series Sled Combo	H400 Series Four Leg Combo Desk	H000 Series Sled Combo Desk	R90 Open Front Desk	7SD Series Student Desks	1200 Series Activity Tables	Computer Tables	Mobile Cafeteria	D400/D500 Series
Blueberry	9H	√	√	√	-	√	√	√	-	-	-	-	-	-	-	-
Burgundy	В	✓	✓	✓	-	✓	✓	✓	-	-	-	-	-	-	✓	-
Evergreen	Е	✓	√	√	-	√	√	✓	-	-	-	-	-	-	✓	-
Graphite	G	✓	✓	√	-	✓	✓	✓	-	-	-	-	-	-	-	-
Gray	K	✓	✓	✓	-	✓	✓	✓	-	-	-	-	-	-	-	-
Navy Indigo	М	√	✓	√	-	√	√	✓	-	-	-	-	-	-	✓	-
Onyx	D	✓	√	√	-	√	√	✓	-	-	-	-	-	-	✓	-
Royal Blue	9B	✓	✓	✓	-	✓	✓	✓	-	-	-	-	-	-	✓	-
Ruby Red	٧	✓	✓	✓	-	✓	✓	✓	-	-	-	-	-	-	✓	-
Sand	3	✓	✓	✓	-	✓	✓	✓	-	-	-	-	-	-	-	-
FR Poly Shell Colors			!							'						
FR Black	CD	✓	✓	✓	-	-	✓	✓	-	-	-	-	-	-	-	-
FR Blue	CN	✓	✓	✓	-	-	✓	✓	-	-	-	-	-	-	-	-
Fabric Upholstery																
Black Marble	М	✓	✓	✓	-	-	-	-	-	-	-	-	-	-	-	-
Scarlet	S	✓	✓	✓	-	-	-	-	1	-	-	-	-	-	-	-
Titan Blue	T	✓	✓	✓	-	-	-	-	-	-	-	-	-	-	-	-
Boot Glide Colors																
Graphite	G	✓	✓	-	✓	✓	✓	-	✓	-	✓	✓	✓	-	-	-
Navy Indigo	М	✓	✓	-	✓	✓	✓	-	✓	-	✓	✓	✓	-	-	-
Onyx	D	✓	✓	-	✓	✓	✓	-	✓	-	✓	✓	✓	-	-	-

UNIFLEX

Application & Specificati

- > Standard with poly shell, avail fabric seat pads on certain mo
- > All chairs stack to 10 high
- > Standard with Nylon Surface 5 or without glide caps.
- > Optional glide caps are availa or full surface nylon. See page

ALL ITEMS

ALL ITEMS ON THIS PAGE ARE DISCONTINUED

\mathbb{I}	

Base Mode	е				ice Each
7101	_				48
7103					48
7105	_				56
7107					52
7107-1	Seat Pad	171/2"	1.2	9.8	\$116



With Gang	ging Device				
7147		171/2"	1.2	9.7	\$74
7147-1	Seat Pad	171/2"	1.2	10.3	\$128



With Cast	ers				
7167		171/2"	1.2	11.4	\$107
7167-1	Seat Pad	171/5"	12	12.0	\$161

Model Builder

Base Model	1st Option Glide		2nd Option Frame Color			3rd Option Shell Color			4th Option Fabric Color
	Casters, Hardwheel (7167 Only) (6) \$ Boot Glide - Navy Indigo (M) \$ Boot Glide - Onyx (D) \$	60 60 66 66 66	Black (7) Chardark (2) Chrome (5) Titanium (4)	\$0 \$0 \$0 \$0		Standard Poly Colors FR Poly Colors See page 18 for available shell colors and codes	\$0 \$26		Black Marble (M) Scarlet (S) Titan Blue (T) Specify ONLY with -1 base models
7107	4		4		•	M		•	

Model Example Without Pad: 7107.4.4.M Model Example With Pad: 7167-1.6.2.S

asters. Use

FULLY CARTONED

Application & Specification Rules

- > NOTE MODELS ARE FOR CARTON QUANTITIES
- > Carton pack models for LTL shipments
- > Carton pack models are priced and sold as 5 packs or 6 packs only (model dependant)
- > By ordering a quantity of one (1) you will receive 5-6 chairs (model dependant)
- > Standard with poly shell, available with fabric seat pads on certain models.
- > 7167 ONLY available with 37mm dual-wheel casters, standard black only. Specify option code H in the glide field below
- > All chairs stack to 10 high
- > Standard with Nylon Surface Saver glide. For use with or without glide caps.
- > Optional glide caps are available in steel, felt, non-skid or full surface nylon. See page 42.
- > Glide caps are field installed and attach directly to the nylon surface saver glide
- > Poly shell models specified with optional fire retardant (FR) shells meet CAL TB133
- > Models with upholstered seat pads meet CAL TB117-2013







ALL ITEMS ON THIS PAGE ARE DISCONTINUED

Model Builder

Base Model		1st Option Glide			2nd Option Frame Color			3rd Option Shell Color			4th Option Fabric Color
		Nylon Surface Saver (4) Casters, Hardwheel (7167C, 7167C-1 ONLY) (6)	\$0 \$0		Black (7) Chardark (2) Chrome (5) Titanium (4)	\$0 \$0 \$0 \$0		Standard Poly Colors FR Poly Colors 6-Pack Chairs FR Poly Colors 5-Pack Chairs	\$0 \$156 \$130		Black Marble (M) Scarlet (S) Titan Blue (T)
		Boot Glide - Navy Indigo (M)	\$36 (6-pk) \$30 (5-pk)		, ,			See page 18 for available shell colors and codes			Specify ONLY with -1 base models
		Boot Glide - Onyx (D)	\$36 (6-pk) \$30 (5-pk)								
		Boot Glide - Graphite (G) Field installed GLIDE CAPS available in steel, felt, non-skid	\$36 (6-pk) \$30 (5-pk)								
7107C	•	and full surface nylon. See page 42		•	4		•	M		•	S

Model Example Without Pad: 7107C.4.4.M Model Example With Pad: 7167C-1.H.2.S

artcobell

Application & Specification Rules

- > Always ships fully cartoned, one unit per carton
- > Pneumatic height adjustment. Chair adjusts 16 $\frac{1}{2}$ " 20- $\frac{1}{2}$ ", Stool adjusts 23" 33"
- > Available with hard-wheel caster or bell glides
- > Lab stool includes 18" diameter metal foot ring. 10" adjustment range, 8" to 18" from floor
- > Five-star base, black only

- > Poly shell models specified with optional fire retardant (FR) shells meet CAL TB133
- > Models with upholstered seat pads meet CAL TB117-2013.



ALL ITEMS ON THIS PAGE ARE DISCONTINUED

Model Builder

Base Model		1st Option Glide/Caster			2nd Option Shell Color			3rd Option Fabric Color
		. ,	\$0 \$13			\$0 \$26		Black Marble (M) Scarlet (S) Titan Blue (T) Specify ONLY with -1 base models
7L90	•	В		•	М		•	

Model Example Without Pad: 7L90.B.M Model Example With Pad: 7L90-1.B.M.T

UNIFLEX

Application & Specification Rules

> Always ships fully cartoned

> Seat swivels 360-degrees

> Poly shell models specified with optional fire retardant (FR) shells meet CAL TB133

> Height adjustable 23" - 31", in 1" increments

- > Include foot rest, non-adjustable
- > Models with upholstered seat pads meet CAL TB117-2013.



ALL ITEMS ON THIS PAGE ARE DISCONTINUED

Model Builder

Base Model	1st Option Glide			2nd Option Frame Color			3rd Option Shell Color		4th Option Fabric Color
	Steel (1) Boot Glide - Navy Indigo (M) Boot Glide - Onyx (D)	\$0 \$0 \$6 \$6 \$6		Black (7) Chardark (2) Chrome (5) Titanium (4)	\$0 \$0 \$0 \$0		Standard Poly Colors \$0 FR Poly Colors \$26 See page 18 for available shell colors and codes		Black Marble (M) Scarlet (S) Titan Blue (T) Specify ONLY with -1 base models
7990	3		•	2		•	М	•	

Model Example Without Pad: 7990.3.2.M Model Example With Pad: 7990-1.3.2.M.T



- > Always ships fully cartoned
- > Standard with fixed wire book rack, matches specified frame color
- > 3/4" MDF or 9/16" Solid Plastic tops
- > 18" x 24" standard top size
- > Poly shell models specified with optional fire retardant (FR) shells meet CAL TB133
- > Standard with Nylon Surface Saver glide. For use with or without glide caps.
- > Optional glide caps are available in steel, felt, non-skid or full surface nylon. See page 42
- > Glide caps are field installed and attach directly to the nylon surface saver glide.



ALL ITEMS ON THIS PAGE ARE DISCONTINUED

Model Builder

Base Model		1st Option Glide			2nd Option Frame Color		3rd Option Shell Color		4th Option Top Color
		Boot Glide - Navy Indigo (M) Boot Glide - Onyx (D)	\$0 \$6 \$6 \$6		Black (7) \$0 Chardark (2) \$0 Chrome (5) \$0 Titanium (4) \$0		Standard Poly Colors \$0 FR Poly Colors \$26 See page 18 for available shell colors and codes	5	See page 17 for available laminate and solid plastic top colors and codes.
7457N	•	4		•	7	•	М	•	7M

Model Example: 7457N.4.7.M.7M

artcobell

Application & Specification Rules

- > Always ships fully cartoned
- > Standard with fixed wire book rack, matches specified frame color
- > Chrome frame only

- > 3/4" MDF or 9/16" Solid Plastic tops
- > 18" x 24" standard top size

- > Poly shell models specified with optional fire retardant (FR) shells meet CAL TB133
- > Standard without glides



ALL ITEMS ON THIS PAGE ARE DISCONTINUED

Model Builder

Base Model		1st Option Glide		2nd Option Frame Color			3rd Option Shell Color			4th Option Top Color
		None (X)	\$0	Chrome (5)	\$0		Standard Poly Colors FR Poly Colors See page 18 for available shell colors and codes	\$0 \$26		See page 17 for available laminate and solid plastic colors and codes.
78573	•	х		5		•	М		•	7M

Model Example: 78573.X.5.M.7M

artcobel

Application & Specification Rules

- > Always ships fully cartoned
- > Fully integrated metal book box, matches specified frame color
- > Available in 18"d x 24"w or 20"d x 26"w top sizes
- > Standard adjustable height legs, 22" 30" in 1" increments

> Requires field installation of leg inserts

Lbs Each

List Price

Cubes Each



Top Material | Edge Base Model Per Ctn Ctn Ctn Each Rectangle 18" x 24" R90D3 Laminate | Clear Edge (3) 3.2 28.0 \$126 R90DN Laminate | Permatuff Edge (N) 3.2 28.0 \$144 R90DS 3.2 28.0 \$180 Solid Plastic (S)

Max Units



Rectangle 20" x 26'	1				
R90E3	Laminate I Clear Edge (3)	2	3.9	29.4	\$151
R90EN	Laminate Permatuff (N)	2	3.9	29.4	\$171
R90ES	Solid Plastic (S)	2	3.9	29.4	\$213

Model Builder

Base Model		1st Option Glide			2nd Option Frame Color		3rd Option Top Color
		Nylon (3) Steel (1) Boot Glide - Navy Indigo (M) Boot Glide - Onyx (D) Boot Glide - Graphite (G)	\$0 \$0 \$6 \$6 \$6		Black (7) \$0 Chardark (2) \$0 Titanium (4) \$0		See page 17 for available laminate and solid plastic colors and codes.
R90D3	•	3		•	4	•	7M

Model Example: R90D3.3.4.7M

> Always ships fully cartoned

- > Standard with 22" 30" height adjustable legs
- > Top options include 3/4" MDF with a clear or permatuff flat edge. Also available in 9/16" Solid Plastic
- > Legs require field installation of lower leg inserts
- > Accommodates a variety of book box and back pack hook accessories. See page 28
- > Accessories are specified and priced separately. All accessories are field installed

Base Mode	Top Material Edge	Height	Max Units Per Ctn	Cubes Each Ctn	Lbs Each Ctn	List Price Each
Four Leg St	udent Desk Rectangle 18" x 24"					
7SD4A03	Laminate I Clear Flat Edge (3)	Adjustable 22" - 30"	2	2.6	20.0	\$118
7SD4A0N	Laminate I Permatuff Flat Edge (N)	Adjustable 22" - 30"	2	2.6	20.0	\$136
7SD4A0S	Solid Plastic (S)	Adjustable 22" - 30"	2	2.6	22.0	\$172



DISCONTINUED



Four Leg St	tudent Desk Rectangle 20" x 2	6"		-		
7SD4A63	Laminate Clear Edge (3)	Adjustable 22" - 30"	2	2.9	20.0	\$145
7SD4A6N	Laminate Permatuff (N)	Adjustable 22" - 30"	2	2.9	20.0	\$165
7SD4A6S	Solid Plastic (S)	Adjustable 22" - 30"	2	29	200	\$207

Model Builder

Base Model	1st Option Glide			2nd Option Frame Color			3rd Option Top Color
	Nylon (3) Steel (1) Boot Glide - Navy Indigo (M) Boot Glide - Onyx (D) Boot Glide - Graphite (G)	\$0 \$0 \$6 \$6 \$6		Chardark (2) \$ Titanium (4) \$	\$0 \$0 \$0 \$0		See page 17 for available laminate and solid plastic colors and codes.
7SD4A0N	3		•	4		•	7M

Model Example: 7SD4A0N.3.4.7M

artcobell

Application & Specification Rules

> Top options include 3/4" MDF with a clear or

permatuff flat edge. Also available in 9/16" Solid Plastic

> Always ships fully cartoned

- > Fully welded cross-brace assembly
- > Legs require field installation of lower leg inserts
- > Accommodates a variety of book box and back pack hook accessories. See page 28
- > Accessories are specified and priced separately.
 All accessories are field installed

Base Model	Top Material Edge	Height	Max Units Per Ctn	Cubes Each Ctn	Lbs Each Ctn	List Price Each
Tri-Top Stud	ent Desk 28" x 28"					
7SD3A3	Laminate I Clear Flat Edge (3)	Adjustable 22" - 30"	2	4.2	24.0	\$155
7SD3AN	Laminate I Permatuff Flat Edge (N)	Adjustable 22" - 30"	2	4.2	24.0	\$175
7SD3AS	Solid Plastic (S)	Adjustable 22" - 30"	2	4.2	26.0	\$246
7SD3F363	Laminate Clear Flat Edge (3)	Fixed, 36"	2	8.8	25.0	\$258
7SD3F36N	Laminate I Permatuff Flat Edge (N)	Fixed, 36"	2	8.8	25.0	\$278
7SD3F36S	Solid Plastic (S)	Fixed, 36"	2	8.8	27.0	\$349
7SD3F423	Laminate Clear Flat Edge (3)	Fixed, 42"	2	10.3	26.0	\$287
7SD3F42N	Laminate I Permatuff Flat Edge (N)	Fixed, 42"	2	10.3	26.0	\$307
7SD3F42S	Solid Plastic (S)	Fixed, 42"	2	10.3	28.0	\$378
Trapezoid 2	20" x 32"					
7SD4AT3	Laminate I Clear Flat Edge (3)	Adjustable 22" - 30"	2	4.1	25.0	\$157
7SD4ATN	Laminate Permatuff Flat Edge (N)	Adjustable 22" - 30"	2	4.1	25.0	\$180
7SD4ATS	TS Solid Plastic (S) Adjustable 22" - 30		2	4.1	27.0	\$237

Model Builder

Base Model		1st Option Glide			2nd Option Frame Color		3rd Option Top Color
		Nylon (3) Steel (1) Boot Glide - Navy Indigo (M) Boot Glide - Onyx (D) Boot Glide - Graphite (G)	\$0 \$0 \$6 \$6 \$6		Chardark (2) S Titanium (4) S	\$0 \$0 \$0 \$0	See page 17 for available laminate and solid plastic colors and codes.
7SD3AN	•	3		•	4		7M

Model Example: 7SD3AN.3.4.7M

artcobell

Application & Specification Rules

- > NOTE CARTON QUANTITIES. All book box models are 4-packs. For example, ordering one (1) TA-BBW20 you will receive four (4) book boxes. Back pack hooks are sold individually and packed to order.
- > All accessories require field installation. Student desk tops are NOT pre-drilled
- > No color specification is required.

> Includes mounting hardware

Base Model	Description	Units Per Ctn	Cubes Each Ctn	Lbs Each Ctn	List Price
Poly Translucer	nt Book Box. 4-Pack				
TA-BBP17	17.13"w x 13.25"d x 5.5"h	4-pack	3.1	12.0	\$18
Wire Book Box,	,4-Pack				
TA-BBW15	15"w x 13.25"d x 5.25"h, Chrome	4-pack	1.9	10.0	\$13
TA-BBW20	20"w x 18.5"d x 5.25"h, Chrome	4-pack	3.2	16.0	\$16
Perforated Met	al Book Box, 4-Pack				
TA-BBM16	16"w x 13.22"d x 5.13"h, Titanium	4-pack	1.6	14.0	\$24
TA-BBM22	21.75"w x 14.25"d x 5.13"h, Titanium	4-pack	3.8	17.0	\$24
Full Metal Book	Box, 4-Pack				
TA-BBFM17	17"w x 14.0"d x 5"h, Titanium	4-pack	3.1	19.4	\$24
Backpack Hook	κ, Single Pack				
TA-BPH1	2.25"w x 1.22"d x 2.35"h, Chrome	1	0.1	0.1	\$10

	POLY	WI	RE	PERFORAT	TED METAL	FULL METAL	ноок
APPLICATION GUIDE	Universal	Small	Large	Small	Large		
Model Number	TA-BBP17	TA-BBW15	TA-BBW20	TA-BBM16	TA-BBM22	TA-BBFM17	TA-BPH
Width	17.13"w	15"w	20.0"w	16"w	21.75"w	17.5" w	2.25"w
Depth	13.25"d	13.25"d	18.5"d	13.22"d	14.25"d	14.0" d	1.22"d
Height	5.5"h	5.25"h	5.25"h	5.13"h	5.13"h	5.0" h	2.35"h
Uniflex 4L 18" x 24" (7SD4A0)	YES	YES	NO	YES	NO	YES	YES
Uniflex 4L 18" x 48" (7SD4A2)	YES	YES	NO	YES	NO	YES	YES
Uniflex 4L 20" x 26" (7SD4A6)	YES	YES	NO	YES	NO	YES	YES
Uniflex Tri- Top (7SD3A, 7SD3F36, 7SD3F42)	YES	YES	NO	YES	NO	YES	YES
Uniflex Trapezoid (7SD4AT)	YES	YES	NO	YES	NO	YES	YES
Discover Shape Student Desks ALL tops	YES	YES	NO	YES	NO	YES	YES
Discover T-Leg Student Desk 20x26, Expanse 20 x 36	YES	YES	NO	YES	NO	YES	YES
Discover T-Leg Student Desk 20x36	YES	YES	YES	YES	YES	YES	YES
Alphabet Student Desk (ASWA)	YES	YES	NO	YES	NO	YES	YES

- > Always ships fully cartoned
- > Specify leg type as last character in base model
- > Tops and legs ship in separate cartons
- > Leg options include;
 - > Adult, Adjustable Height, 21" 29" (A)
 - > Youth, Adjustable Height, 16" 24" (Y)
 - > Fixed Height, 29" (9)

> Specified and priced as a complete table (top & legs)



ALL ITEMS ON THIS PAGE ARE DISCONTINUED





Model Builder

Base Model			1st Option Glide			2nd Option Leg Color			3rd Option Laminate Color	4th Option Edge Color
Youth 16" - 24" (Y) Adult 21" - 29" (A) Fixed Height 29" (9)	\$0 \$0 \$26		Nylon (3) Steel (1) Boot Glide - Navy Indigo (M) Boot Glide - Onyx (D) Boot Glide - Graphite (G)	\$0 \$0 \$6 \$6 \$6			50		See page 17 for available top laminates and codes	Black (0) Natural (8) Titanium (4)
1206F 🔼		•	3		•	7		•	7M	0

Model Builder Example: 1206FA.3.7.7M.0



- > Always ships fully cartoned
- > Specify leg type as last character in base model
- > Tops and legs ship in separate cartons
- > Leg options include;
 - > Adult, Adjustable Height, 21" 29" (A)
 - > Youth, Adjustable Height, 16" 24" (Y)
 - > Fixed Height, 29" (9)

> Specified and priced as a complete table (top & legs)



ALL ITEMS ON THIS PAGE ARE DISCONTINUED

Model Builder

Base Model			1st Option Glide			2nd Option Leg Color			3rd Option Laminate Color		4th Option Edge Color
Youth 16" - 24" (Y) Adult 21" - 29" (A) Fixed Height 29" (9)	\$0 \$0 \$26		Nylon (3) Steel (1) Boot Glide - Navy Indigo (M) Boot Glide - Onyx (D) Boot Glide - Graphite (G)	\$0 \$0 \$6 \$6 \$6		\ /	\$0 \$0		See page 17 for available top laminates and codes		Black (0) Natural (8) Titanium (4)
1275F Y		•	3		•	7		•	M2	•	8

Model Builder Example: 1275FY.3.7.M2.8



- > Always ships fully cartoned
- > Specify leg type as last character in base model
- > Tops and legs ship in separate cartons
- > Leg options include;
 - > Adult, Adjustable Height, 21" 29" (A)
 - > Youth, Adjustable Height, 16" 24" (Y)
 - > Fixed Height, 29" (9)

> Specified and priced as a complete table (top & legs)



ALL ITEMS ON THIS PAGE ARE DISCONTINUED





Model Builder

Base Model			1st Option Glide			2nd Option Leg Color			3rd Option Laminate Color		4th Option Edge Color
Youth 16" - 24" (Y) Adult 21" - 29" (A) Fixed Height 29" (9)	\$0 \$0 \$26		Nylon (3) Steel (1) Boot Glide - Navy Indigo (M) Boot Glide - Onyx (D) Boot Glide - Graphite (G)	\$0 \$0 \$6 \$6 \$6		\ /	\$0 \$0		See page 17 for available top laminates and codes		Black (0)
1281M 9		•	3		•	4		•	08	•	0

Model Builder Example: 1281M9.3.4.08.0



artcobel

Application & Specification Rules

- > Always ships fully cartoned
- > Specify leg type as last character in base model
- > Tops and legs ship in separate cartons
- > Leg options include;
 - > Adult, Adjustable Height, 21" 29" (A)
 - > Youth, Adjustable Height, 16" 24" (Y)
 - > Fixed Height, 29" (9)

> Specified and priced as a complete table (top & legs)



ALL ITEMS ON THIS PAGE ARE DISCONTINUED

Model Builder

Base Model			1st Option Glide			2nd Option Leg Color			3rd Option Laminate Color	4th Option Edge Color
Youth 16" - 24" (Y) Adult 21" - 29" (A) Fixed Height 29" (9)	\$0 \$0 \$26		Nylon (3) Steel (1) Boot Glide - Navy Indigo (M) Boot Glide - Onyx (D) Boot Glide - Graphite (G)	\$0 \$0 \$6 \$6 \$6		Black (7) Titanium (4)	\$0 \$0		See page 17 for available top laminates and codes	Black (0)
1275M 9		•	3		•	4		•	72	0

Model Builder Example: 1275M9.3.4.72.0

drtcobell

Application & Specification Rules

- > Always ships fully cartoned
- > Standard with Nylon Surface Saver glide. For use with or without glide caps.
- > Solid plastic seat and back
- > Optional glide caps are available in steel, felt, non-skid or full surface nylon. See page 42
- > All chairs stack to 4 high
- > Glide caps are field installed and attach directly to the nylon surface saver glide





ALL ITEMS ON THIS PAGE ARE DISCONTINUED

Model Builder

Base Model	1st Option Glide			2nd Option Frame Color			3rd Option Seat and Back Color
	Nylon Surface Saver (4) Casters, Hardwheel (H) (X167 only) Boot Glide - Navy Indigo (M) Boot Glide - Onyx (D) Boot Glide - Graphite (G) Field installed GLIDE CAPS available in steel, felt, non-skid and full surface nylon. See page 42	\$0 \$0 \$6 \$6 \$6		Black (7) Chardark (2) Chrome (5) Titanium (4)	\$0 \$0 \$0 \$0		Black (8) Burgundy (B) Gray (K) Navy (N) Sand (3)
X107	4		•	4		•	8

Model Example: X107.4.4.8

UNIFLEX

Application & Specification Rules

> Always ships fully cartoned

> 13.5" diameter seat

> Available with polypropylene or solid plastic seats



ALL ITEMS ON THIS PAGE ARE DISCONTINUED

Model Builder

Base Model	1st Option Glide		2nd Option Frame Color		3rd Option Seat Color	
	Steel (1) Boot Glide - Navy Indigo (M) Boot Glide - Onyx (D)	\$0 \$0 \$6 \$6 \$6	Black (7) Chardark (2) Chrome (5) Titanium (4)	\$0 \$0 \$0 \$0	SOLID PLASTIC Black (8) Burgundy (B) Gray (K) Navy (N) Sand (3)	POLY SEAT Blueberry (9H) Burgundy (B) Evergreen (E) Gray (K) Onyx (D) Navy Indigo (M) Royal Blue (9B) Ruby Red (V) Sand (3)
0802	3		4		E	

Model Example: 0802.3.4.E



drtcobell

Application & Specification Rules

- > Always ships fully cartoned Maximum two units per carton
- > Standard with solid plastic top
- > Standard with fixed wire book rack Matches specified frame color
- > Available in 17 1/2" seat height only
- > Top size 18" x 24"
- > Standard with Nylon Surface Saver glide. For use with or without glide caps.
- > Optional glide caps are available in steel, felt, non-skid or full surface nylon. See page 42
- > Glide caps are field installed and attach directly to the nylon surface saver glide



ALL ITEMS ON THIS PAGE ARE DISCONTINUED

Model Builder

Base Model	1st Option Glide		2nd Option Frame Color			3rd Option Seat & Back Color		4th Option Top Color
	Nylon Surface Saver (4) Boot Glide - Navy Indigo (M) Boot Glide - Onyx (D) Boot Glide - Graphite (G) Field installed GLIDE CAPS available in steel, felt, non-skid and full surface nylon. See page 42	\$0 \$6 \$6 \$6	Black (7) Chardark (2) Chrome (5) Titanium (4)	\$0 \$0 \$0 \$0		Black (8) Burgundy (B) Gray (K) Navy (N) Sand (3)		Beige (4) Gray (K) Sugar Maple (D) Wild Cherry (S)
H457S	4		2		•	3	•	S

Model Example: H457S.4.2.3.S

drtcobell

Application & Specification Rules

- > Always ships full cartoned Maximum two units per carton
- > 18" x 24" standard top size

- > Standard with solid plastic work surface
- > Standard without glides
- > Standard with fixed chrome wire book rack



ALL ITEMS ON THIS PAGE ARE DISCONTINUED

Model Builder

Base Model		1st Option Glide			2nd Option Frame Color	3rd Option Seat & Back Color	4th Option Top Color
		None (X)	\$0		Chrome (5) \$0	Black (8) Burgundy (B) Gray (K) Navy (N) Sand (3)	Beige (4) Gray (K) Sugar Maple (D) Wild Cherry (S)
H057S	•	х		•	5	K	K

Model Example: H057S.X.5.K.K

Application & Specification Rules

- > Always ships fully cartoned. 1-per carton
- > Height adjustable 25" 32", 1" increments
- > Top options include 1-1/8" Particleboard with flat edge or 1" MDF with permatuff
- > Standard with grommets. 1-grommet on 36"w and 48"w tables, 2-grommets on 60"w and 72"w tables
- > Double post leg, includes wire management panel field installed



ALL ITEMS ON THIS PAGE ARE DISCONTINUED



Model Builder

Base Model	1st Option Glide/Caster		2nd Option Frame Color		3rd Option Top Color	4th Option Edge Color
	Nylon (3) Steel (1) Casters (8)	\$0 \$6 \$63	Black (7) Chardark (2) Titanium (4)	\$0 \$0 \$0	See page 17 for available laminate top colors and codes	FLAT EDGE (F) Black (0) Natural (8) Titanium (4) PERMATUFF EDGE (M) Black (0)
CY15F	8		2		18	0

Model Example: CY15F.8.2.18.0

Application & Specification Rules

- > All desks are height adjustable 27" 36" in 1" increments
- > 1-1/8" particleboard top with Flat Edge (F) or 1" Permatuff (M) edge options
- > Fully welded frame and modesty panel
- > 3" casters may be separately specified for field installation. Casters extend height range to 38"
- > Specify 3" round grommet separately for field installation. See page 88 (TA-GR3)
- > All pedestals are box/file configuration.
 Pedestals are standard locking with common key
- > All models standard with non-locking center drawer



D500F shown

ALL ITEMS ON THIS PAGE ARE DISCONTINUED



D4R0F shown

Caster Pac



LTL Carton

> Specify for all L



artcobell

Application & Specification Rules

RECTANGULAR BENCH

- > Standard 5/8" MDF with HPL surface and Permatuff Edge (N)
- > Features heavy duty square tube transit lock
- > UL Listed UL2040 Folding Rollaway Tables

> Easy-reach latch release standard

DISCONTINUED



CONVERTIBLE BENCH

- > Standard 3/4" MDF with HPL surface and Permatuff Edge (N)
- > Standard with couplings

- > Meets ANSI/BIFMA X6.1-2012 test standard
- > UL Listed UL2040 Folding Rollaway Tables

Base Model	Description	Bench Height	Units Per Ctn	Cubes Each Ctn	Lbs Each Ctn	Permatuff (N)
Convertible B	ench					
ABC69PN	6'w x 29h"	17"	1	22.5	117.0	\$1,336
ABC89PN	8'w x 29"h	17"	1	30.0	136.0	\$1,433



Model Builder

Base Model		1st Option Frame		2nd Option Top Laminate		3rd Option Bench Laminate		4th Option Edge Color
		Black (7) \$0 Titanium (4) \$0		See page 17 for available laminate colors and codes		See page 17 for available laminate colors and codes		Permatuff (N) Tops & Bench Black (0)
ABR89N	•	7	•	7M	•	7M	•	0

Model Example: ABR89PN.7.7M.7M.0

Application & Specification Rules

- > Standard 5/8" MDF with HPL surface and Permatuff Edge (N) on Rectangular and Round models
- > Standard 5/8" particleboard with HPL surface and Permatuff Edge (N) on Elliptical model.
- > UL Listed UL2040 Folding Rollaway Tables







ALL ITEMS ON THIS PAGE ARE DISCONTINUED

Model Builder

Base Model		1st Option Frame	2nd Option Top Laminate	3rd Option Edge Color	4th Option Stool Color
		Black (7) \$0 Titanium (4) \$0	See page 17 for available laminate colors and codes	Permatuff (N) Tops Only Black (0)	Burgundy (B) Evergreen (E) Navy Indigo (M) Onyx (D) Royal Blue (9B) Ruby Red (V)
ANSU898PN	•	4	T5	0	M

Model Example: ANSU898PN.4.T5.0.M

Application & Specification Rules

> Standard 5/8" MDF with HPL surface and Permatuff Edge (N)





ALL ITEMS ON THIS PAGE ARE DISCONTINUED

Model Builder

Base Model		1st Option Frame		2nd Option Top Laminate		3rd Option Edge Color
		Black (7) \$0 Titanium (4) \$0		See page 17 for available laminate colors and codes		Permatuff (N) Tops Only Black (0)
ASRT489PN	•	4	•	7M	•	0

Model Example: ASRT489PN.4.7M.0

Application & Specification Rules

Surface Saver Glide Caps

- > For use on all chairs or desks with nylon surface saver glides (4)
- > 100 glide caps per kit

> Caps are interchangable

Cubes Each

- > Glide caps are field installed and attach directly to the nylon surface saver glide (4)
- > Includes one (1) glide cap removal tool per kit

> Glide caps are NOT for use on standard nylon (3) or steel (1) swivel glides

Lbs Each

Base Model	Description	Ctn	Ctn	Ctn	List Price
Surface Saver Gli	de Caps				
ASA-GCK1	Glide Caps I Steel	100	0.1	2.0	\$78
ASA-GCK2	Glide Caps I Non-Skid	100	0.1	1.0	\$64
ASA-GCK3	Glide Caps I Nylon	100	0.1	0.8	\$41
ASA-GCKF	Glide Caps I Felt	100	0.1	1.4	\$64

Units Per

Chair Dollies

Base Model	Description	Units Per Ctn	Cubes Each Ctn	Lbs Each Ctn	List Price
2-Wheel Unive	rsal > Reference application guide below to determine	4	44.0	24.0	\$366
0100	compatible chair series. > Lifts under the seat	I	11.3	31.0	4000



4-Wheel Heavy	Duty Universal				
0167	> Reference application guide below to determine compatible chair series.	1	8.0	29.0	\$290

CHAIR DOLLY	APPLICATION GUIDE	2-Wheel Universal	4-Wheel Heavy Duty Universal
Product Line	Product Series	016U	0167
Uniflex	7100 Series I Four Leg Stacking Chairs	10-Chairs	10-Chairs
	X-Series Four Leg Chair	4-Chair	N\A

DISCOVER

STATEMENT OF LINE - 44

FINISH CODE MATRIX - 49

SEATING - 52

COMBO DESK - 63

STUDENT DESK - 66

SHAPE TABLES – 72

MULTIPURPOSE TABLE - 91

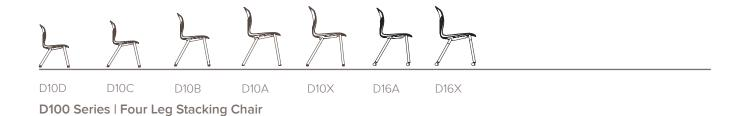
CAFÈ TABLE – 100

TEACHER DESK - 102

artcobel

STATEMENT OF LINE

DISCOVER



D109

D100 Series | Four Leg Stacking Music Chair



D00A

D00X

D000 Series | Sled Stacking Chair



D30C

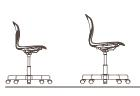
D30B

D30A

DS0A

D300 Series | Cantilever Chair

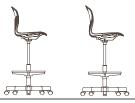
HD Stack Chair



DP9A

DP9X

D-Series | Gas-Lift Swivel Chair



DL9A

DL9X

D-Series | Gas-lift Swivel Stool



D99A

D-Series | Four Leg Swivel Stool

STATEMENT OF LINE

DISCOVER



D25A

D25X

D200 Tablet Combination Desk



D75A

D75X

D700 Series | Four Leg Combo Desk





D800 Series | Sled Combo Desk











Rectangle

Rain

Aperture

Expanse

Trapezoid 6

Trapezoid 8

Shape Student Desk













DAOD

20" x 26"

20" x 36"

20" x 48"

DT Expanse DT Rectangle

D-Series | Open Front Desk

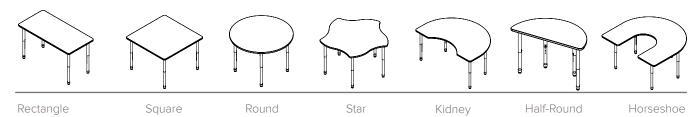
4100 Series | Cantilever Desk

T-Leg Study Desk

artcobel

STATEMENT OF LINE

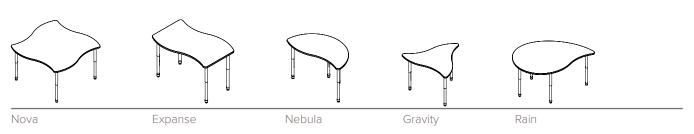
DISCOVER



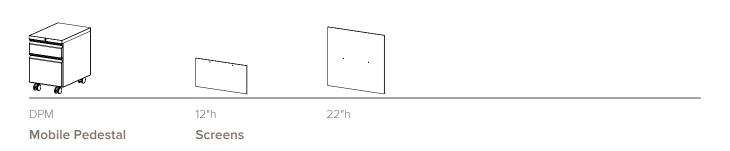
Shape Tables | Legacy Collection



Shape Tables | Neo Collection



Shape Tables | Space Collection



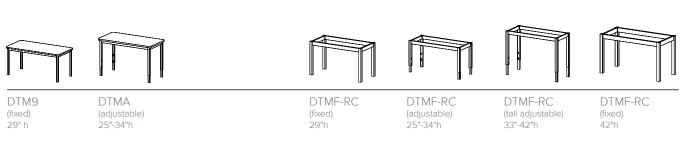
artcobel

STATEMENT OF LINE

DISCOVER



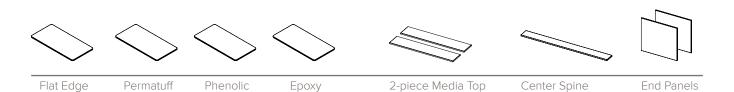
T-Leg Tables | Fixed Leg



Multipurpose Tables | 1.5 Medium Duty

Multipurpose Tables | 2.0 Heavy Duty Frames

T-Leg Tables | Nesting



Multipurpose Tables | Tops for 2.0 Heavy Duty Frames

Multipurpose Media Tables | Options



artcobell

STATEMENT OF LINE

DISCOVER





Single Pedestal I 2" Post Legs

Single Pedestal | T-Leg

Teacher Desks | Rectangular Top (Specified as individual components)



T-Leg Base

Teacher Desks | D-Shape Top (Specified as individual components)



T-Leg Base

Teacher Desks | P-Shape Top (Specified as individual components)

			s	eating			(Comb	oos		Stude	ent Desk				Tables	•		Teacher Desk	Pedestal	Accessories
Frame Finishes Core	Code	D100 Four Leg Chairs D-Series Four Leg Swivel Stool	D300 Series Cantilever	D000 Series Sled Chairs	HD Stack Chair	D-Series Gas-Lift Chair & Stool	D200 Series Tablet	D700 Series 4L Combo	D800 Series Sled Combo	Shape Student Desks	T-Leg Study Desk	D-Series Open Front Desk	4100 Series Cantilever Desk	Shape Tables (DTT, DTLK)	T-Leg Tables	Multipurpose Tables	Multipurpose Media Table Center Spine & End Panels	Cafe' Tables	Teacher Desk	Mobile Pedestal (DPM-BFR)	Desk Rail & Tool
Black	7	✓	✓	-	-	✓	✓	✓	-	√	-	✓	✓	✓	-	✓	-	✓	✓	✓	-
Chardark	2	✓	✓	-	-	-	✓	V	-	-	-	✓	-	-	-	-	-	-	-	-	✓ (tools only)
Chrome	5	✓	✓	✓	✓	-	✓	✓	✓	-	-	✓	-	-	-	-	-	-	-	-	-
Titanium	4	✓	✓	-	✓	-	✓	✓	-	✓	✓	✓	✓	✓	✓	✓	-	✓	✓	✓	✓ (rail &tools)
Laminates Core																					
Bannister Oak	08	-	-	-	-	-	✓	✓	✓	√	✓	✓	✓	✓	✓	✓	-	✓	✓	-	-
Fusion Maple	7M	-	-	-	-	-	✓	V	✓	✓	✓	√	✓	✓	✓	✓	-	✓	✓	-	-
Gray Glace	18	-	-	-	-	-	✓	✓	✓	✓	✓	✓	✓	✓	√	✓	-	✓	✓	-	-
Mystique Night	F2	-	=.	-	-	-	✓	V	✓	✓	✓	✓	✓	✓	✓	✓	-	✓	✓	-	-
Nepal Teak	72	-	-	-	-	-	✓	✓	✓	✓	✓	✓	✓	✓	✓	✓	-	✓	✓	-	-
Wild Cherry	4S	-		-	-	-	✓	✓	✓	✓	✓	✓	✓	✓	✓	✓	-	✓	✓	-	=
Grey Nebula	69	-	-	-	-	-	✓	✓	✓	✓	✓	✓	✓	✓	✓	✓	-	✓	✓	-	-
Laminates Select																					
Blue Agave	U9	-	-	-	-	-	✓	✓	✓	✓	✓	✓	✓	✓	✓	✓	-	✓	✓	-	-
Eggplant	V2	-	=	-	-	-	✓	✓	✓	✓	✓	✓	✓	✓	✓	✓	-	✓	✓	-	=
Pomegranate	V3	-		-	-	-	✓	✓	✓	✓	✓	✓	✓	✓	✓	✓	-	✓	✓	-	=
Sprout	T5	-	-	-	-	-	✓	✓	✓	✓	✓	✓	✓	✓	✓	✓	-	✓	✓	-	-
Sweet Corn	U4	-	-	-	-	-	✓	✓	✓	✓	✓	✓	✓	✓	✓	✓	-	✓	✓	-	-
Tangerine	T4	-	-	-	-	-	✓	✓	✓	✓	✓	✓	✓	✓	✓	✓	-	✓	✓	-	-
Fizz Aqua	4A	-	-	-	-	-	✓	✓	✓	✓	✓	✓	✓	✓	✓	✓	-	✓	✓	-	=
Fizz Cream	4C	-		-	-	-	✓	✓	✓	✓	✓	✓	✓	✓	✓	✓	-	✓	✓	-	-
Cotton Organic	2G	-	-	-	-	-	✓	✓	✓	✓	✓	✓	✓	✓	✓	✓	-	✓	✓	-	-
Cotton Raw	2N	-	-	-	-	-	✓	✓	✓	✓	✓	✓	✓	✓	✓	✓	-	✓	✓	-	-
Laminates Premiu	ım																				
Strandz Astro	8A	-	-	-	-	-	-	-	-	-	-	-	-	-	-	-	-	✓	-	-	-
Strandz Vapor	8B	-	-	-	-	-	-	-	-	-	-	-	-	-	-	-	-	✓	-	-	-
Strandz Cosmic	8C	-		-	-	-	-	-	-	-	-	-	-	-	-	-	-	✓	-	-	-
Echo I Blond	8H	-	-	-	-	-	-	-	-	-	-	-	-	-	-	-	✓	✓	-	-	-
Echo I Tan	8J	-	-	-	-	-	-	-	-	-	-	-	-	-	-	-	✓	✓	-	-	=
High Line	8K	-	-	-	-	-	-	-	-	-	-	-	-	-	-	-	✓	✓	-	-	-
Walnut Heights	8L	-	-	-	-	-	-	-	-	-	-	-	-	-	-	-	✓	✓	-	-	-
Skyline Walnut	8M		=	-	-	-	-	-	-	-	-	-	-	-	-	-	✓	✓	-	-	-

			s	eating			(Comb	os		Stude	ent Desk				Tables			Teacher Desk	Pedestal	Accessories
Laminates I Markerboard	Code	D100 Four Leg Chairs D-Series Four Leg Swivel Stool	D300 Series Cantilever	D000 Series Sled Chairs	HD Stack Chair	D-Series Gas-Lift Chair & Stool	D200 Series Tablet	D700 Series 4L Combo	D800 Series Sled Combo	Shape Student Desks	T-Leg Study Desk	D-Series Open Front Desk	4100 Series Cantilever Desk	Shape Tables (DTT, DTLK)	T-Leg Tables	Multipurpose Tables	Multipurpose Media Table Center Spine & End Panels	Cafe' Tables	Teacher Desk	Mobile Pedestal (DPM-BFR)	Desk Rail & Tool
White	W5	-	-	-	-		-	-	-	✓	-	-	·	✓	✓	-	-	✓	-	-	=
Dali	WL	-	-	-	-	-	-	-	-	✓	-	-	-	✓	✓	-	-	✓	-	-	-
Sol	WY	-	-	-	-	-	-	-	-	✓	-	-	-	✓	✓	-	-	✓	-	-	-
Vibrant Green	WG	-	-	-	-	-	-	-	-	✓	-	-	-	✓	✓	-	-	✓	-	-	-
Spectrum Blue	WB	-	-	-	-	-	-	-	-	✓	-	-	-	✓	✓	-	-	✓	-	-	-
Laminates Chemsu	urf																				
Black Chemsurf	0C	-	-	-	-	-	-	-	-	-	-	-	-	-	-	✓	-	-	-	-	-
Phenolic Tops (P)																					
Black Black Edge	Q	-	-	-	-	-	-	-	-	-	-	-	-	-	-	✓	✓	-	-	-	=
Gray Black Edge	K	-	-	-	-	-	-	-	-	-	-	-	-	-	-	✓	✓	-	-	-	=
White I Black Edge	F	-	-	-	-	-	-	-	-	-	-	-	-	-	-	✓	✓	-	-	-	-
Epoxy Tops (Y)																					
Black	Q	-		-	-	=-	-	-	=.	-	-	-	-	=.		✓	-	-	-	-	-
Solid Plastic Tops	(S)																				
Beige	4	-		-	T -	-	-	/	✓	-	-	✓	✓		-	-	-	-	-	-	-
Gray	К	-	-	-	-	-	-	✓	✓	-	-	✓	✓	-	-	-	-	-	-	-	=
Sugar Maple	D	-	-	-	-	-	-	✓	✓	-	-	✓	✓	-	-	-	-	-	-	-	-
Wild Cherry	S	-	-	-	-	-	-	✓	✓	-	-	✓	✓	-	-	-	-	-	-	-	-
Edges Permatuff (I	N,M)																				
Black	0	-	-	-	-	-	√	✓	✓	✓	√	✓	✓	✓	✓	✓	-	✓	✓	-	-
Edges 2mm Edge	Bandin	g (E)																			
Black	0	-	-	-	-	-	-	-	-	-	-	-	-	-	-	-	✓	-	-	_	-
Edges 3/4" or 1-1/8	B" Core	Flat Ed	ge (G,F)											1							
Black	0	-	-	-	-	-	-	-	-	√	√	-	√	✓	✓	✓	-	✓	✓	-	-
Natural	8	-	-	-	-	-	-	-	-	✓	✓	-	√	✓	✓	✓	-	✓	✓	-	-
Titanium	4	-	-	-	-	-	-	-	-	✓	✓	-	√	✓	✓	√	-	✓	✓	-	=

			S	eating			(Comb	oos		Stude	ent Desk	(Tables	5		Teacher Desk	Pedestal	Accessories
Standard Poly Shell Colors	Code	D100 Four Leg Chairs D-Series Four Leg Swivel Stool	D300 Series Cantilever	D000 Series Sled Chairs	HD Stack Chair	D-Series Gas-Lift Chair & Stool	D200 Series Tablet	D700 Series 4L Combo	D800 Series Sled Combo	Shape Student Desks	T-Leg Study Desk	D-Series Open Front Desk	4100 Series Cantilever Desk	Shape Tables (DTT, DTLK)	T-Leg Tables	Multipurpose Tables	Multipurpose Media Table Center Spine & End Panels	Cafe' Tables	Teacher Desk	Mobile Pedestal (DPM-BFR)	Desk Rail & Tool
Apple Green	9E	✓	✓	✓	-	✓	✓	✓	✓	-	-	✓	-	-	-	-		-	=	-	=
Azure	Z	✓	✓	✓	-	✓	✓	✓	✓	-	-	✓	-	-	-	-	-	-	-	-	=
Blueberry	9H	✓	✓	✓	✓	✓	✓	✓	✓	-	-	✓	-	-	-	-	-	-	-	-	-
Burgundy	В	✓	✓	✓	✓	✓	✓	✓	✓	-	-	✓	-	-	-	-	-	-	-	-	-
Chocolate	91	✓	✓	✓	-	✓	✓	✓	✓	-	-	✓	-	-	-	-	-	-	-	-	-
Evergreen	Е	✓	✓	✓	✓	✓	✓	✓	✓	-	-	✓	-	-	-	-	-	-	-	-	-
Graphite	G	✓	✓	✓	✓	✓	V	✓	✓	-	-	✓	-	-	-	-	-	-	=	-	-
Gray	K	✓	✓	✓	✓	✓	✓	✓	✓	-	-	✓	-	-	-	-	-	-	=	-	-
Navy Indigo	М	✓	✓	✓	-	✓	✓	✓	✓	-	-	✓	-	-	-	-	-	-	-	-	-
Onyx	D	✓	✓	✓	✓	✓	✓	✓	✓	-	-	✓	-	-	-	-	-	-	-	-	-
Royal Blue	9B	✓	✓	✓	✓	✓	✓	✓	✓	-	-	✓	-	-	-	-	-	-	-	-	-
Ruby Red	V	✓	✓	✓	✓	✓	✓	✓	✓	-	-	✓	-	-	-	-	-	-	-	-	-
Sand	3	✓	✓	✓	√	✓	✓	✓	✓	-	-	✓	-	-	-	-	-	-	-	-	-
Squash	9L	✓	✓	✓	-	✓	✓	✓	✓	-	-	✓	-	-	-	-	-	-	-	-	-
Sunset Orange	95	✓	✓	✓	-	✓	✓	✓	✓	-	-	✓	-	-	-	-	-	-	-	-	-
Yellow	Υ	✓	✓	✓	-	✓	✓	✓	✓	-	-	✓	-	-	-	-	-	-	-	-	-
FR Poly Shell Cold	rs																				
FR Black	CD	✓	✓	✓	✓	✓	✓	✓	✓	-	-	-	-	-	-	-	-	-	-	-	-
FR Blue	CN	✓	✓	✓	✓	✓	✓	✓	✓	-	-	-	-	-	-	-	-	-	-	-	-
Fabric Upholster	y																				
Black Marble	М	✓	-	✓	-	✓	-	-	-	-	-	-	-	-	-	-	-	-	-	-	-
Scarlet	S	✓	-	✓	-	✓	-	-	-	-	-	-	-	-	-	-	-	-	-	-	-
Titan Blue	Т	✓	-	✓	-	✓	-	-	-	-	-	-	-	-	-	-	-	-	-	-	-
Boot Glide Colors																					
Graphite	G	✓		-	-	-	✓	✓	-	-	-	✓	-	-	-	-	-	-	-	-	-
Navy Indigo	М	✓	-	-	-	-	✓	✓	-	-	-	✓	-	-	-	-	-	-	-	-	-
Onyx	D	✓	-	-	-	-	✓	✓	-	-	-	✓	-	-	-	-	-	-	=	-	-

Application & Specification Rules

- > Ships without cartons on truckloads
- > Specify carton specific models for LTL shipments. See page $55\,$
- > List Price shown is for EACH chair without carton
- > All chairs stack to 10 high
- > Standard with poly shell, available with fabric seat pads on certain models
- > Poly shell models specified with optional fire retardant (FR) shells meet CAL TB133
- > Models with upholstered seat pads meet CAL TB117-2013



		Seat	Cubes Each	Lbs Each	List Price
Base Model	Description	Height	Unctn	Unctn	Each
D10D		12"	1.3	5.9	\$54
D10C		14"	1.3	6.2	\$54
D10B		16"	1.4	7.6	\$63
D10A		18"	1.5	8.9	\$70
D10A-1	Seat Pad	18"	1.5	8.9	\$124
D10X		18"	1.6	12.4	\$83
D10X-1	Seat Pad	18"	1.6	12.4	\$137

Model Builder

Base Model		1st Option Glide		2nd Option Frame Color			3rd Option Shell Color			4th Option Fabic Color
		Boot Glide - Navy Indigo (M) Boot Glide - Onyx (D)	\$0 \$6 \$6 \$6	Black (7) Chardark (2) Chrome (5) Titanium (4)	\$0 \$0 \$0 \$0		Standard Poly Colors FR Poly Colors See page 51 for available shell colors and codes	\$0 \$26		Black Marble (M) Scarlet (S) Titan Blue (T) Specify ONLY with -1 base models.
D10A-1	•	4		. 4		•	N		•	S

Model Example Without Pad: D10A.4.4.N

Model Example With Pad: D10A-1.4.4.N.S

Application & Specification Rules

- > Ships without cartons on truckloads
- > Specify carton specific models for LTL shipments. See page 55
- > List Price shown is for EACH chair without carton
- > All chairs stack to 10 high
- > D16A/D16X ONLY available with 37mm dual wheel casters. Use code H in glide option field below
- > Standard with poly shell, available with fabric seat pads on certain models
- > Poly shell models specified with optional fire retardant (FR) shells meet CAL TB133
- > Models with upholstered seat pads meet CAL TB117-2013



Base Model	Description	Seat Height	Cubes Each Unctn	Lbs Each Unctn	List Price Each
D16A		18"	1.5	12.2	\$120
D16A-1	Seat Pad	18"	1.5	12.2	\$174
D16X		18"	1.6	13.8	\$131
D16X-1	Seat Pad	18"	16	13.8	\$185

Model Builder

Base Model		1st Option Glide		2nd Option Frame Color		3rd Option Shell Color	4th Option Fabic Color
		Casters, Hardwheel (H) \$0 Boot Glide - Navy Indigo (M) \$6 Boot Glide - Onyx (D) \$6 Boot Glide - Graphite (G) \$6		Black (7) \$0 Chardark (2) \$0 Chrome (5) \$0 Titanium (4) \$0		Standard Poly Colors \$0 FR Poly Colors \$2 See page 51 for available shell colors and codes	Black Marble (M) Scarlet (S) Titan Blue (T) Specify ONLY with -1 base models.
D16A-1	•	Н	•	4	•	N	Т

Model Example Without Pad: D16A.H.4.N

Model Example With Pad: D16A-1.H.4.N.T

Application & Specification Rules

- > Ships without cartons on truckloads
- > Specify carton specific models for LTL shipments. See page 55
- > List Price shown is for EACH chair without carton
- > Upright band-pitch chair for band rooms and stage risers. 4-degree forward pitch.
- > Limited stacking, music chairs stack 3-high
- > Poly shell models specified with optional fire retardant (FR) shells meet CAL TB133

> Upholstered models meet CAL TB117-2013

- > Standard with poly shell, available with fabric seat pads

Base Model	Description	Seat Height	Cubes Each Unctn	Lbs Each Unctn	List Price Each
D109		18"	1.5	8.9	\$92
D109-1	Seat Pad	18"	1.5	8.9	\$146

Model Builder

Base Model		1st Option Glide		2nd Option Frame Color	3rd Option Shell Color			4th Option Fabic Color
		Boot Glide - Navy Indigo (M) \$ Boot Glide - Onyx (D) \$	66 66 66	Black (7) \$ Chardark (2) \$ Chrome (5) \$ Titanium (4) \$		\$0 \$26		Black Marble (M) Scarlet (S) Titan Blue (T) Specify ONLY with -1 base models.
D109-1	•	4		2	G		•	Т

Model Example Without Pad: D109.4.2.G Model Example With Pad: D109-1.4.2.G.T

FULLY CARTONED

Application & Specification Rules

> NOTE MODELS ARE FOR CARTON QUANTITIES

- > Carton pack models for LTL Shipments
- > Carton Pack models are priced and sold as 5-packs only.
- > By ordering a quantity of one (1) you will receive 5 chairs
- > All chairs stack to 10 high
- > Standard with Nylon Surface Saver glide. For use with or without glide caps.
- > Optional glide caps are available in steel, felt, non-skid or full surface nylon. See page 61
- > Glide caps are field installed and attach directly to the nylon surface saver glide
- > Poly shell models specified with optional fire retardant (FR) shells meet CAL TB133
- > Models with upholstered seat pads meet CAL TB117-2013



Base Model	Description	Seat Height	Chairs Per Ctn	Cubes Ctn	Lbs Ctn	List Price
D10DC	5-Chairs, Fully Cartoned	12"	5	6.9	33.0	\$282
D10CC	5-Chairs, Fully Cartoned	14"	5	6.9	37.5	\$282
D10BC	5-Chairs, Fully Cartoned	16"	5	9.9	45.0	\$330
D10AC	5-Chairs, Fully Cartoned	18"	5	13.2	55.5	\$372
D10AC-1	Seat Pad, 5-Chairs, Fully Cartoned	18"	5	13.2	65.0	\$642
D10XC	5-Chairs, Fully Cartoned	18"	5	19	69.5	\$443
D10XC-1	Seat Pad, 5-Chairs, Fully Cartoned	18"	5	19	79.5	\$713



With Caster	rs					
D16AC	4-Chairs, Fully Cartoned	18"	4	13.2	54.3	\$502
D16AC-1	Seat Pad, 4-Chairs, Fully Cartoned	18"	4	13.2	66.3	\$718
D16XC	4-Chairs, Fully Cartoned	18"	4	19	62.7	\$552
D16XC-1	Seat Pad, 4-Chairs, Fully Cartoned	18"	4	19	74.7	\$768



Music Chai	r					
D109C	5-Chairs, Fully Cartoned	18"	5	13.2	55.5	\$482
D109C-1	Seat Pad, 5-Chairs, Fully Cartoned	18"	5	13.2	65.0	\$752

Model Builder

Base Model	1st Option Glide		2nd Option Frame Color			3rd Option Shell Color		4th Option Fabic Color
	Nylon Surface Saver (4) Casters, Hardwheel (H) (D16AC, D16AC-1, D16XC, D16XC-1 ONLY) Boot Glide - Navy Indigo (M) Boot Glide - Onyx (D) Boot Glide - Graphite (G) Field installed GLIDE CAPS available in steel, felt, non-skid and full surface nylon. See page 62	\$0 \$0 \$30 (5-pk) \$30 (5-pk) \$30 (5-pk)	Black (7) Chardark (2) Chrome (5) Titanium (4)	\$0 \$0 \$0 \$0		Standard Poly Colors FR Poly Colors 4-Pack Chairs FR Poly Colors 5-Pack Chairs See page 51 for available shell colors and codes	\$0 \$104 \$130	Black Marble (M) Scarlet (S) Titan Blue (T) Specify ONLY with -1 base models.
D10AC	4		4		•	М		

Model Example Without Pad: D10AC.4.4.M

Model Example With Pad: D10AC-1.4.4.M.T

D000 Series | Sled Stacking Chair

Application & Specification Rules

- > Ships without cartons on truckloads
- > Specify carton separately for LTL shipments. See page 57
- > List Price shown is for EACH chair without carton
- > Standard with poly shell, available with fabric seat pads on certain models
- > Chrome finish only

- > Standard models stack 10-high.
- > Poly shell models specified with optional fire retardant (FR) shells meet CAL TB133
- > Upholstered models meet CAL TB117-2013



Base Model	Description	Seat Height	Cubes Each Unctn	Lbs Each Unctn	List Price Each
DOOA		18"	1.4	9.4	\$111
D00A-1	Seat Pad	18"	1.4	9.4	\$165
D00X		18"	1.4	11.2	\$112
D00X-1	Seat Pad	18"	1.4	11.2	\$166

Model Builder

Base Model	1st Option Glide			2nd Option Frame Color		3rd Option Shell Color			4th Option Fabic Color
	None (X)	\$0		Chrome (5) \$0		Standard Colors FR Colors See page 51 for available shell colors and codes	\$0 \$26		Black Marble (M) Scarlet (S) Titan Blue (T) Specify ONLY with -1 base models.
D00A	Х		•	5	•	9G		•	

Model Example Without Pad: D00A.X.5.9G
Model Example With Pad: D00A-1.X.5.9G.M

FULLY CARTONED

Application & Specification Rules

> NOTE MODELS ARE FOR CARTON QUANTITIES

- > Carton pack models for LTL Shipments
- > Carton Pack models are priced and sold as 5-packs only
- > By ordering a quantity of one (1) you will receive
- > Standard with poly shell, available with fabric seat pads on certain models.
- > All chairs stack to 10 high

- > Standard without glide
- > Poly shell models specified with optional fire retardant (FR) shells meet CAL TB133
- > Models with upholstered seat pads meet CAL TB117-2013



Base Model	Description	Seat Height	Chair Per Ctn	Cubes Ctn	Lbs Ctn	List Price Each
D00AC	5-Chairs, Fully Cartoned	18"	5	14.2	56.5	\$577
D00AC-1	Seat Pad, 5-Chairs, Fully Cartoned	18"	5	14.2	66.0	\$847
D00XC	5-Chairs, Fully Cartoned	18"	5	20.0	65.0	\$588
D00XC-1	Seat Pad. 5-Chairs. Fully Cartoned	18"	5	20.0	75.0	\$858

Model Builder

Base Model	1st Option Glide			2nd Option Frame Color			3rd Option Shell Color			4th Option Fabic Color
	None (X)	\$0		Chrome (5)	\$0		Standard Colors FR Poly Colors 5-Pack Chairs See page 51 for available shell colors and codes	\$0 \$130		Black Marble (M) Scarlet (S) Titan Blue (T) Specify ONLY with -1 base models.
D00AC	х		•	5		•	М		•	

Model Example Without Pad: D00AC.X.5.M

Model Example With Pad: D00AC-1.X.5.M.M

Application & Specification Rules

> Always ships fully cartoned

> Standard with poly shell

- > Chairs stack 4 high
- > Poly shell models specified with optional fire retardant (FR) shells meet CAL TB133
- > Meets or Exceeds ANSI/BIFMA X6.1-2012 Educational Furniture Standards



Base Model	Seat Height	Max Units Per Ctn	Cubes Each Ctn	Lbs Each Ctn	List Price Each
D30C	14"	4	2.8	10.7	\$132
D30B	16"	4	3.2	12.7	\$134
D30A	18"	4	4.0	15.4	\$136

Model Builder

Base Model		1st Option Glide		2nd Option Frame Color		3rd Option Shell Color
		Nylon (3) \$0 Steel (1) \$0		Black (7) \$0 Chardark (2) \$0 Chrome (5) \$0		Standard Poly Colors \$0 FR Poly Colors \$26
		Felt (F) \$6 Non-Skid (2) \$6		Titanium (4) \$0		See page 51 for available shell colors and codes
D30B	•	3	•	4	•	В

Model Example: D30B.3.4.B

Application & Specification Rules

- > Always ships fully cartoned
- > Ganging device available for field installation. Sold per pair, use 2-per chair
- > Chrome or Titanium Frame Finishes only
- > DS0A armless chairs stack 20 high.

> Available with nylon or steel glides



ALL ITEMS ON THIS PAGE ARE DISCONTINUED

Dolly



Model Builder | HD Stack Chair

Base Model		1st Option Glide		2nd Option- Frame Color		3rd Option Shell Color
		Nylon (4) \$0 Steel (1) \$0			60	Blueberry (9H) \$0 Burgundy (B) \$0 Evergreen (E) \$0 Gray (K) \$0 Graphite (G) \$0 Royal Blue (9B) \$0 Ruby Red (V) \$0 Sand (3) \$26 FR Black (CD) \$26 FR Blue (CN) \$26
DSOA	•	4	•	4	•	В

Model Example: DSOA.4.4.B

Application & Specification Rules

- > Always ships fully cartoned, one unit per carton
- > Pneumatic height adjustment. Chair adjusts 17 ½" – 22", Stool adjusts 24" – 34"

> Poly shell models specified with optional fire retardant (FR) shells meet CAL TB133

- > Available with hard-wheel caster or bell glides
- > Lab stool includes 18" diameter metal foot ring. 10" adjustment range, 8" to 18" from floor

Seat

> Upholstered models met CAL TB117-2013

Lbs Each

Cubes Each

> Five-star base, black only

66 80	

Base Model	Description	Height	Per Ctn	Ctn	Ctn	List Price
Gas-Lift Swi	vel Chair					
DP9A		17" - 22"	1	6.2	22.3	\$230
DP9A-1	Seat Pad	17" - 22"	1	6.2	22.9	\$284
DP9X	A+ Shell Size	17" - 22"	1	6.2	23.5	\$255
DP9X-1	Seat Pad, A+ Shell Size	17" - 22"	1	6.2	24.1	\$309

Max Units



Gas-Lift Swivel Stool											
DL9A		24" - 34"	1	6.2	29.0	\$270					
DL9A-1	Seat Pad	24" - 34"	1	6.2	29.6	\$324					
DL9X	A+ Shell Size	24" - 34"	1	6.2	30.2	\$294					
DL9X-1	Seat Pad, A+ Shell Size	24" - 34"	1	6.2	30.8	\$348					

Model Builder

Base Model		1st Option Glide/Caster		2nd Option Shell Color		3rd Option Fabic Color
		Hard Wheel Caster (H) \$0 Bell Glide (B) \$13		Standard Poly Colors FR Poly Colors See page 51 for available shell colors and codes		Black Marble (M) Scarlet (S) Titan Blue (T) Specify ONLY with -1 base models.
DL9A-1	•	Н	•	9G	•	M

Model Example Without Pad: DL9A.H.9G Model Example With Pad: DL9A-1.H.9G.M

D-Series | Four Leg Swivel Stool

Application & Specification Rules

- > Always ships fully cartoned, maximum two units per carton
- > Seat swivels 360-degrees
- > Include foot rest, non-adjustable
- > Felt glide caps available for field installation. See page 62
- > Specify upper frame paint color, lower leg chrome only
- > Height adjustable 25" 33", in 1" increments
- > Poly shell models specified with optional fire retardant (FR) shells meet CAL TB133
- > Upholstered models meet CAL TB117-2013



Base Model	Description	Shell Size	Seat Height	Max Units Per Ctn	Cubes Each Ctn	Lbs Each Ctn	List Price Each
D99A		А	25" - 33"	2	5.0	21.7	\$207
D99Δ-1	Seat Pad	Δ	25" - 33"	2	5.0	223	\$261

Model Builder

Base Model		1st Option Glide			2nd Option Frame Color			3rd Option Shell Color			4th Option Fabic Color
		Nylon (3) Steel (1) Boot Glide - Navy Indigo (M) Boot Glide - Onyx (D) Boot Glide - Graphite (G)	\$0 \$0 \$6 \$6 \$6		Black (7) Chardark (2) Chrome (5) Titanium (4)	\$0 \$0 \$0 \$0		Standard Poly Colors FR Poly Colors See page 51 for available shell colors and codes	\$0 \$26		Black Marble (M) Scarlet (S) Titan Blue (T) Specify ONLY with -1 base models.
D99A-1	•	1		•	7		•	М		•	М

Model Example Without Pad: D99A.1.7.M Model Example With Pad: D99A-1.1.7.M.M

> 100 glide caps per kit

artcobe

Surface Saver Glide Caps

Application & Specification Rules

- > For use on all chairs or desks with nylon surface saver glides (4)
- > Glide caps are field installed and attach directly to the nylon surface saver glide (4) removal tool per kit

- > Caps are interchangable
- > Glide caps are NOT for use on standard nylon (3) or steel (1) swivel glides

Base Model	Description	Units Per Ctn	Cubes Each Ctn	Lbs Each Ctn	List Price
Surface Saver Gli	de Caps				
ASA-GCK1	Glide Caps Steel	100	0.1	2.0	\$78
ASA-GCK2	Glide Caps I Non-Skid	100	0.1	1.0	\$64
ASA-GCK3	Glide Caps I Nylon	100	0.1	0.8	\$41
ASA-GCKF	Glide Caps Felt	100	0.1	1.4	\$64

Chair Dollies





CHAIR DOLLY	APPLICATION GUIDE	2-Wheel Universal	4-Wheel Heavy Duty Universal
Product Line	Product Series	016U	0167
Discover	D100 Series Four Leg Stacking Chairs	10-Chairs	10-Chairs
	D100 Series Four Leg Stacking Music Chairs	10-Chairs	10-Chairs
	D000 Series Sled Stacking Chairs	10-Chairs	N\A
	D300 Series Cantilever Chairs	4-Chairs	4-Chairs
	HD Stack Chair	N/A	N/A

Application & Specification Rules

- > Always ships fully cartoned, maximum two units per carton
- > 22" × 17" × 12" tablet size

- > Standard with fixed wire book rack, matches specified frame color
- > Poly shell models specified with optional fire retardant (FR) shells meet CAL TB133





ALL ITEMS ON THIS PAGE ARE DISCONTINUED

Model Builder

Base Model		1st Option Glide	2nd Option Frame Color		3rd Option Shell Color		4th Option Laminate Color
		Nylon Surface Saver (4) \$0 Boot Glide - Navy Indigo (M) \$6 Boot Glide - Onyx (D) \$6 Boot Glide - Graphite (G) \$6	Black (7) \$0 Chardark (2) \$0 Chrome (5) \$0 Titanium (4) \$0		Standard Poly Colors \$ FR Poly Colors \$: See page 51 for available shell colors and codes	26	See page 49 for available laminate colors and codes.
D25XN	•	4	5	•	9G		08

Model Example: D25XN.4.5.9G.08

artcobell

Application & Specification Rules

- > Always ships fully cartoned, maximum two units per carton
- > 3/4" MDF or 9/16" solid plastic tops
- > 18" x 24" standard top size
- > Poly shell models specified with optional fire retardant (FR) shells meet CAL TB133
- > 18" seat height with A or A+ shell size options
- > Standard with fixed wire book rack, matches specified frame color





ALL ITEMS ON THIS PAGE ARE DISCONTINUED

Model Builder

Base Model	1st Option Glide		2nd Option Frame Color		3rd Option Shell Color	4th Option Top Color	
		Nylon Surface Saver (4) \$0 Boot Glide - Navy Indigo (M) \$6 Boot Glide - Onyx (D) \$6 Boot Glide - Graphite (G) \$6	Black (7) \$0 Chardark (2) \$0 Chrome (5) \$0 Titanium (4 \$0		Standard Poly Colors \$0 FR Poly Colors \$26 See page 51 for available shell colors and codes	See pages 49-50 for available laminate and solid plastic top colors and codes.	
D75X3		4	7		G	8F	

Model Example: D75X3.4.7.G.8F

artcobell

Application & Specification Rules

- > Always ships fully cartoned, maximum two units per carton
- > 18" x 24" standard top size
- > 18" seat height with A or A+ shell size options
- > 3/4" MDF or 9/16" solid pastic tops
- > Poly shell models specified with optional fire retardant (FR) shells meet CAL TB133
- > Standard with fixed chrome wire book rack

- > Standard without glides
- > Chrome frame only





ALL ITEMS ON THIS PAGE ARE DISCONTINUED

Model Builder

Base Model		1st Option Glide			2nd Option Frame Color			3rd Option Shell Color			4th Option Top Color
		None (X)	\$0		Chrome (5)	\$0		Standard Poly Colors FR Poly Colors See page 51 for available shell colors and codes	\$0 \$26		See pages 49-50 for available top colors and codes.
D85X3	•	х		•	5		•	9G		•	4B

Model Example: D85X3.X.5.9G.4B

Shape Student Desks | Tops

Application & Specification Rules

- > Tops and legs are specified and priced separately. Use DSLK leg kits, see page 67
- > Always ships fully cartoned, one top per carton
- > Tops and legs ship in separate cartons
- > Tops include attached quick-set brackets for easy field installation of legs
- > 3/4" tops (G,N) to align in height with Discover shape tables
- Accessories are specified separately.See page 67

Base Model	Description	Units Per Ctn	Cubes Each Ctn	Lbs Each Ctn	List Price Laminate	List Price Markerboard	Number of Legs Required
Rectangle 20" x	26"						
DST-RC2026G	3/4" Laminate Flat Edge (G)	1	.95	15.6	\$142	\$177	4
DST-RC2026N	3/4" Laminate Permatuff Edge (N)	1	.95	14.3	\$180	n/a	4
Rectangle 20" x	34"						
DST-RC2034G	3/4" Laminate FlatEdge (G)	1	1.14	19.6	\$170	\$206	4
DST-RC2034N	3/4" Laminate Permatuff Edge (N)	1	1,14	18.9	\$216	n/a	4
Expanse 22" x 3	2"						
DST-EX2232G	3/4" Laminate Flat Edge (G)	1	1.12	18.4	\$170	\$206	4
DST-EX2232N	3/4" Laminate Permatuff Edge (N)	1	1,12	17.3	\$216	n/a	4
Aperture 18" x 3	0"	-1					
DST-AP1830G	3/4" Laminate Flat Edge (G)	1	1.41	17.1	\$163	\$198	4
DST-AP1830N	3/4" Laminate Permatuff Edge (N)	1	1.41	16.1	\$207	n/a	4
Rain 29" x 36"							
DST-RA2936G	3/4" Laminate FlatEdge (G)	1	1.66	22.6	\$196	\$231	4
DST-RA2936N	3/4" Laminate Permatuff Edge (N)	1	1.66	21.6	\$248	n/a	4
Trapezoid 6 20"	x 32"						
DST-T6G	3/4" Laminate Flat Edge (G)	1	1.06	14.0	\$154	\$189	4
DST-T6N	3/4" Laminate Permatuff Edge (N)	1	1.06	13.2	\$194	n/a	4
Trapezoid 8 21"	x 31"						
DST-T8G	3/4" Laminate Flat Edge (G)	1	1.04	14.9	\$154	\$189	4
DST-T8N	3/4" Laminate Permatuff Edge (N)	1	1.04	13.6	\$194	n/a	4

Model Builder

Woder Builder							
Base Model		1st Option Top Laminate				2nd Option Edge Color	
		Bannister Oak (08) Fusion Maple (7M) Gray Glace (18) Gray Nebula (69) Mystique Night (F2) Nepal Teak (72) Wild Cherry (4S) Blue Agave (U9) Eggplant (V2)	Pomegranate (V3) Sprout (T5) Sweet Corn (U4) Tangerine (T4) Fizz Aqua (4A) Fizz Cream (4C) Cotton Organic (2G) Cotton Raw (2N)	Markerboard White (W5) Dali (WL) Sol (WY) Vibrant Green (WG) Spectrum Blue (WB)		FLAT EDGE (G) TOP ONLY Black (O) Natural (8) Titanium (4)	PERMATUFF EDGE (N) TOP ONLY Black (0)
DST-EX2232G	•	7M			•	8	

Model Example: DST-EX2232G.7M.8

Units

Cubes Each

Lbs Each

List

artcobel

Application & Specification Rules

- > Accessories are field installed
- > Caster pack includes four (4) 37mm dual wheel locking casters, black only
- > All top shapes require four legs

- > Glide pack include one-hundred (100) 1" diameter felt glides with threaded stems
- > Tops are NOT pre-drilled for accessories
- > Use screens on width side only for models DST-RC2026, DST-RC2034 and DST-TT2828 only
- > For leg kits, use model builder. Accessories. specify base model only

Base Model	Description	Units Per Ctn	Cubes Each Ctn	Lbs Each Ctn	List Price
Leg Kits for Sh	ape Student Desk Tops				
DSLK-4AAP	22" - 34" Adjustable Legs, 4-Pack	4 pack	.61	14.0	\$96



Model Builder

Base Model	1st Option Glide		2nd Option Paint Color
	Nylon (3) \$0		Black (7) \$0 Titanium (4) \$0
DSLK-4AAP	3	•	4

Model Example: DSLK-4AAP.3.4

Accessories for Shape Student Desks

Base Model	Description	Per Ctn	Cubes Each	Ctn	Price
Glides/Casters					
TA-GFK	Felt Glide Pack, 100 Pack	100	.10	5.0	\$334
TA-CPS37T4	37mm Casters, 4-Pack	4	.10	.85	\$25
Poly Transluce	nt Book Box				
TA-BBP17	Poly Translucent Book Box, 4-Pack 17.13" w x 13.25" d x 5.5" h	4	3.1	12.0	\$182
Wire Book Box					
TA-BBW15	Wire Book Box, Small (Chrome Only), 4-Pack 15" w x 13.25" d x 5.25" h	4	1.9	10.0	\$130
Metal Perforate	ed Book Box				
TA-BBM16	Metal Perforated Book Box, Small (Titanium Only), 4-Pack 16" w x 13.22" d x 5.13" h	4	1.6	14.0	\$247
Metal Book Bo	x				
TA-BBFM17	17"w x 14.0"d x 5"h, Titanium	4-pack	3.1	19.4	\$24
Backpack Hool	k				
TA-BPH1	Backpack Hook (Chrome Only) 2.25" w x 1.22" d x 2.35" h	1	O.1	O.1	\$10
Screens					
TA-SA1224.F	Screen Clear Frosted Acrylic 12" h x 24" w	1	.03	4.0	\$150
TA-SA2224.F	Screen Clear Frosted Acrylic 22" h x 24" w	1	.07	7.1	\$255

Max Units

Per Ctn

artcobell

Application & Specification Rules

- > Always ships fully cartoned, maximum two units per carton
- > Ships KD, field installation of legs required
- > Standard adjustable height legs, 22" 30" in 1" increments
- > Specify upper leg paint color, lower leg chrome only

> Fully integrated polypropylene book box

Lbs Each

Ctn

List Price

Each

Cubes Each

Ctn



Rectangle 18" x 24"

Description

Base Model

DA0D3	Laminate Clear Edge (3)	22" - 30"	2	1.9	18.7	\$103
DAODN	Laminate Permatuff Edge (N)	22" - 30"	2	1.9	18.7	\$121
DAODS	Solid Plastic (S)	22" - 30"	2	1.9	18.7	\$157

Height

Model Builder

Base Model	1st Option Model • Glide			2nd Option Frame Color			3rd Option Book Box Color		4th Option Top Color
		Boot Glide - Onyx (D) \$		Black (7) Chardark (2) Chrome (5) Titanium (4)	\$0 \$0 \$0 \$0		Standard Book Box Poly Colors See page 51 for available poly colors and codes	50	See pages 49-50 for available laminate or solid plastic colors and codes.
DAODS	•	3	•	5		•	9E	•	D

Model Example: DA0DS.3.5.9E.D

Gricobe

Application & Specification Rules

- > Always ships fully cartoned 20x26 size ships maximum 2-per carton 20x36 and 20x48 sizes always ships 1-per carton
- > Top options include 3/4" MDF with a flat edge (G) or permatuff edge (N). Also available in Solid plastic (S)
- > Accommodates a variety of book box and backpack hook accessories. See page 67.

17.0

40.0

\$349

- > Accessories are specified and priced separately. All accessories are field installed
- > Use 20x36 for Wheelchair accessibility

Base Model	Description	Height	Max Units Per Ctn	Cubes Each Ctn	Lbs Each Ctn	List Price Each
Rectangle 20" x	26"					
4F276G	Laminate Flat Edge (G)	Fixed, 27"	2	6.4	31.0	\$221
4F276N	Laminate I Permatuff Edge (N)	Fixed, 27"	2	6.4	31.0	\$244
4F276S	Solid Plastic (S)	Fixed, 27"	2	6.4	31.0	\$283
4F296G	Laminate Flat Edge (G)	Fixed, 29"	2	6.4	31.0	\$221
4F296N	Laminate I Permatuff Edge (N)	Fixed, 29"	2	6.4	31.0	\$244
4F296S	Solid Plastic (S)	Fixed, 29"	2	6.4	31.0	\$283
Rectangle 20" x	36"					
4F27JG	Laminate Flat Edge (G)	Fixed, 27"	1	12.8	35.0	\$256
4F27JN	Laminate Permatuff Edge (N)	Fixed, 27"	1	12.8	35.0	\$302
4F29JG	Laminate Flat Edge (G)	Fixed, 29"	1	12.8	35.0	\$256
4F29JN	Laminate I Permatuff Edge (N)	Fixed, 29"	1	12.8	35.0	\$302
Rectangle 20" x	48"					
4F272G	Laminate Flat Edge (G)	Fixed, 27"	1	17.0	40.0	\$296
4F272N	Laminate I Permatuff Edge (N)	Fixed, 27"	1	17.0	40.0	\$349
4F292G	Laminate Flat Edge (G)	Fixed, 29"	1	17.0	40.0	\$296

Fixed, 29"

Model Builder

4F292N

Laminate | Permatuff Edge (N)

Base Model		1st Option Glide			2nd Option Frame Color			3rd Option Top Color			4th Option Edge Color
		Nylon (3) Steel (1) Felt (F) Non-Skid (2)	\$0 \$0 \$6 \$6		Black (7) Titanium (4)	\$0 \$0		See pages 49 for available laminate colors and codes.	\$0		Flat Edge (G) Black (O) Natural (8) Titanium (4) Permatuff (N) Black (O) *Note: not required for solid plastic models
4F296G	•	3		•	4		•	7M		•	4

Model Example: 4F296G.3.4.7M.4

Application & Specification Rules

- > Always ships fully cartoned. Maximum two units per carton
- > Available with adjustable nylon or felt base leveling glides, 3/4" adjustment range
- > Available with 24" or 30" fixed height legs
- >See page 67 to order book boxes or backpack hooks separately for field installation

Lbs Each

Ctn

List Price

Each

Cubes Each

Ctn

_	•
G	

24" Fixed Height

Description

Base Model

DT246G	20"d x 26"w, Rectangular Top, ¾" Flat Edge (G)	24"	2	6.3	23.2	\$387
DT246N	20"d x 26"w, Rectangular Top, ¾" Permatuff Edge (N)	24"	2	6.3	23.2	\$425
DT24PG	Expanse Top, ¾" Flat Edge (G)	24"	1	11.7	24.5	\$421
DT24PN	Expanse Top, ¾" Permatuff Edge (N)	24"	1	11.7	24.5	\$467

Max Units

Per Ctn

Height



30" Fixed Height

30" Fixed H	eignt					
DT306G	20"d x 26"w, Rectangular Top, ¾" Flat Edge (G)	30"	2	6.8	25.2	\$399
DT306N	20"d x 26"w, Rectangular Top, ¾" Permatuff Edge (N)	30"	2	6.8	25.2	\$437
DT30PG	Expanse Top, ¾" Flat Edge (G)	30"	1	14.4	25.5	\$433
DT30PN	Expanse Top, ¾" Permatuff Edge (N)	30"	1	14.4	25.5	\$479

Model Builder

Base Model		1st Option Glide		2nd Option Frame Color			3rd Option Top Laminate	4th Option Edge Color
			\$0 \$6	Titanium (4)	\$0		See pages 49 for available laminate colors and codes.	Flat Edge (G) Black (O) Natural (8) Titanium (4) Permatuff (N) Black (O)
DT306G	•	3		4		•	T4	4

Model Example: DT306G.3.4.T4.4

drtco be

Application & Specification Rules

- > Always ships fully cartoned Maximum one unit per carton
- >Available with adjustable nylon or felt base eveling glides, 3/4" adjustment range
- > Available with 30" fixed height legs
- >See page 67 to order book boxes or backpack hooks separately for field installation

Base Model	Description	Height	Max Units Per Ctn	Cubes Each Ctn	Lbs Each Ctn	List Price Each
30" Fixed He	eight					
DT30JG	20"d x 36"w, Rectangular Top, ¾" 3mm T-Mold Edge (G)	30"	1	15.4	29.1	\$433
DT30JN	20"d x 36"w, Rectangular Top, ¾" Permatuff Edge (N)	30"	1	15.4	29.1	\$479



Model Builder

Base Model		1st Option Glide			2nd Option Frame Color			3rd Option Top Laminate	4th Option Edge Color
		Nylon (3) Felt (F)	\$0 \$6		Titanium (4)	\$0		See pages 49 for available laminate colors and codes.	Flat Edge (G) Black (O) Natural (8) Titanium (4) Permatuff (N) Black (O)
DT30JN	•	3		•	4		•	T4	0

Model Example: DT30JN.3.4.T4.0

Shape Table Tops | Legacy Collection

Application & Specification Rules

- > Tops and legs are specified and priced separately. Use DTLK leg kits, see page 79
- > Always ships fully cartoned, one top per carton
- > Tops and legs ship in separate cartons
- > Tops include attached quick-set brackets for easy field installation of legs
- > Flat edge is standard 1-1/8" Particleboard core with high pressure laminate
- > Permatuff is standard 1" MDF core with high pressure laminate
- > 3" round grommets available for field installation. Specify separately. See page 90
- > Specify ganging clips separately for field installation



Base Model	Description	Size	Units Per Ctn	Cubes Each Ctn	Lbs Each Ctn	List Price Laminate	List Price Markerboard	Number of Legs Required
Rectangle Flat	Edge							
DTT-RC2436F	Flat Edge (F)	24" × 36"	1	2.4	37.0	\$192	\$267	4
DTT-RC2448F	Flat Edge (F)	24" × 48"	1	3.1	44.4	\$228	\$319	4
DTT-RC2460F	Flat Edge (F)	24" x 60"	1	3.9	58.9	\$277	\$387	4
DTT-RC2472F	Flat Edge (F)	24" × 72"	1	4.6	69.7	\$309	\$433	4
DTT-RC3048F	Flat Edge (F)	30" × 48"	1	3.9	54.3	\$248	\$348	4
DTT-RC3060F	Flat Edge (F)	30" × 60"	1	4.8	72.6	\$294	\$412	4
DTT-RC3072F	Flat Edge (F)	30" × 72"	1	5.6	90.6	\$328	\$459	4
DTT-RC3660F	Flat Edge (F)	36" x 60"	1	5.7	88.8	\$351	\$491	4
DTT-RC3672F	Flat Edge (F)	36" x 72"	1	6.7	108.2	\$370	\$517	4



Rectangle Permatuff Edge										
DTT-RC2436M	Permatuff Flat Edge (M)	24" × 36"	1	2.4	37.0	\$240	n/a	4		
DTT-RC2448M	Permatuff Flat Edge (M)	24" × 48"	1	3.1	44.4	\$285	n/a	4		
DTT-RC2460M	Permatuff Flat Edge (M)	24" × 60"	1	3.9	58.9	\$343	n/a	4		
DTT-RC2472M	Permatuff Flat Edge (M)	24" × 72"	1	4.6	69.7	\$386	n/a	4		
DTT-RC3048M	Permatuff Flat Edge (M)	30" x 48"	1	3.9	54.3	\$310	n/a	4		
DTT-RC3060M	Permatuff Flat Edge (M)	30" x 60"	1	4.8	72.6	\$367	n/a	4		
DTT-RC3072M	Permatuff Flat Edge (M)	30" x 72"	1	5.6	90.6	\$409	n/a	4		
DTT-RC3660M	Permatuff Flat Edge (M)	36" × 60"	1	5.7	88.8	\$428	n/a	4		
DTT-RC3672M	Permatuff Flat Edge (M)	36" × 72"	1	6.7	108.2	\$456	n/a	4		

Model Builder

Base Model		1st Option Top Laminate		2nd Option Edge Color
		See page 49 for available top colors and codes.		See pages 50 for available edge colors and codes
DTT-RC2448F	•	7M	•	8

Model Example: DTT-RC2448F.7M.8



drtcobell

Application & Specification Rules

- > Tops and legs are specified and priced separately. Use DTLK leg kits, see page 79
- > Always ships fully cartoned, one top per carton
- > Tops and legs ship in separate cartons
- > Tops include attached quick-set brackets for easy field installation of legs
- > Flat edge is standard 1-1/8" Particleboard core with high pressure laminate
- > Permatuff is standard 1" MDF core with high pressure laminate
- > 3" round grommets available for field installation. Specify separately. See page 90

	Base Model	Description	Size	Units Per Ctn	Cubes Each Ctn	Lbs Each Ctn	List Price Laminate	List Price Markerboard	Number of Legs Required
	Square Flat E	dge							
$\langle \ \rangle$	DTT-SQ36F	Flat Edge (F)	36"	1	3.5	58.0	\$288	\$404	4
~	DTT-SQ42F	Flat Edge (F)	42"	1	4.7	71.7	\$294	\$412	4
	DTT-SQ48F	Flat Edge (F)	48"	1	6.0	101.3	\$301	\$422	4
	Square Perma	atuff Edge							
	DTT-SQ36M	Permatuff Flat Edge (M)	36"	1	3.5	58.0	\$345	n/a	4
	DTT-SQ42M	Permatuff Flat Edge (M)	42"	1	4.7	71.7	\$361	n/a	4
	DTT-SQ48M	Permatuff Flat Edge (M)	48"	1	6.0	101.3	\$377	n/a	4
	Round Flat Ed	lge Flat Edge (F)	42"		4.5	58.2	\$292	\$409	4
	DTT-RD48F	Flat Edge (F)	48"	1	5.8	75.0	\$301	\$422	4
	Round Perma	tuff Edge							
	DTT-RD42M	Permatuff Flat Edge (M)	42"	1	4.5	58.2	\$346	n/a	4
	DTT-RD48M	Permatuff Flat Edge (M)	48"	1	5.8	75.0	\$362	n/a	4
	Star Flat Edge								
	DTT-ST60F	Flat Edge (F)	60"	1	8.8	88.2	\$539	n/a	5
	Star Permatuf	f Edge		-					
	DTT-ST60M	Permatuff Flat Edge (M)	60"	1	8.8	75.0	\$645	n/a	5

Model Builder

Base Model	1st Option Top Laminate				2nd Option Edge Color
	Bannister Oak (08) Fusion Maple (7M) Gray Glace (18) Gray Nebula (69) Mystique Night (F2) Nepal Teak (72) Wild Cherry (4S) Blue Agave (U9) Eggplant (V2)	Pomegranate (V3) Sprout (T5) Sweet Corn (U4) Tangerine (T4) Fizz Aqua (4A) Fizz Cream (4C) Cotton Organic (2G) Cotton Raw (2N)	Markerboard White (W5) Dali (WL) Sol (WY) Vibrant Green (WG) Spectrum Blue (WB)		Flat Edge (F) Tops ONLY Black (0) Natural (8) Titanium (4) Permatuff (M) Tops ONLY Black (0)
DTT-RD42F	T4			•	4

Model Example: DTT-RD42F.T4.4

Shape Table Tops | Legacy Collection

Application & Specification Rules

- > Tops and legs are specified and priced separately. Use DTLK leg kits, see page 79
- > Always ships fully cartoned, one top per carton
- > Tops and legs ship in separate cartons
- > Tops include attached quick-set brackets for easy field installation of legs
- > Flat edge is standard 1-1/8" Particleboard core with high pressure laminate
- > Permatuff edge is standard 1" MDF core with high pressure laminate
- > 3" round grommets available for field installation. Specify separately. See page 90

	Base Model	Description	Size	Units Per Ctn	Cubes Each Ctn	Lbs Each Ctn	List Price Laminate	List Price Markerboard	Number of Legs Required
	Kidney Flat Ed	ge							
	DTT-KD4872F	Flat Edge (F)	48" x 72"	1	8.8	112.4	\$476	\$667	4
	Kidney Permat	uff Edge							
	DTT-KD4872M	Permatuff Flat Edge (M)	48" x 72"	1	8.8	112.4	\$561	n/a	4
	Half Round Fla	t Edge							
	DTT-HR48F	Flat Edge (F)	48"	1	3.1	51.0	\$271	\$379	4
	Half Round Per	matuff Edge							
	DTT-HR48M	Permatuff Flat Edge (M)	48"	1	3.1	51.0	\$326	n/a	4
\bigcirc	Horseshoe Flat	t Edge							
	DTT-HS6066F	Flat Edge (F)	60" x 66"	1	9.9	116.2	\$513	n/a	4
	Horseshoe Per	matuff Edge							
	DTT-HS6066M	Permatuff Flat Edge (M)	60" x 66"	1	9.9	116.2	\$619	n/a	4

Model Builder

Base Model		1st Option Top Laminate			2nd Option Edge Color
		Bannister Oak (08) Fusion Maple (7M) Gray Glace (18) Gray Nebula (69) Mystique Night (F2) Nepal Teak (72) Wild Cherry (4S) Blue Agave (U9) Eggplant (V2)	Pomegranate (V3) Sprout (T5) Sweet Corn (U4) Tangerine (T4) Fizz Aqua (4A) Fizz Cream (4C) Cotton Organic (2G) Cotton Raw (2N)	Markerboard White (W5) Dali (WL) Sol (WY) Vibrant Green (WG) Spectrum Blue (WB)	Flat Edge (F) Tops ONLY Black (0) Natural (8) Titanium (4) Permatuff (M) Tops ONLY Black (0)
DTT-KD4872M	•	V2			0

Model Example: DTT-KD4872M.V2.0



Shape Table Tops | Neo Collection

Application & Specification Rules

- > Tops and legs are specified and priced separately. Use DTLK leg kits, see page 79
- > Always ships fully cartoned, one top per carton
- > Tops and legs ship in separate cartons
- > Tops include attached quick-set brackets for easy field installation of legs
- > Flat edge is standard 1-1/8" Particleboard core with high pressure laminate
- > Permatuff edge is standard 1" MDF core with high pressure laminate
- > 3" round grommets available for field installation. Specify separately. See page 90

Base Model	Description	Size	Units Per Ctn	Cubes Each Ctn	Lbs Each Ctn	List Price Laminate	List Price Markerboard	Number of Legs Required
Trapezoid Flat	Edge							
DTT-TZ3060F	Flat Edge (F)	30" x 60"	1	4.4	63.5	\$309	\$432	4
Trapezoid Perr	matuff Edge							
DTT-TZ3060M	Permatuff Flat Edge (M)	30" x 60"	1	4.4	63.5	\$382	n/a	4
Aperture Flat E	Edge							
DTT-AP2440F	Flat Edge (F)	24"× 40"	1	3.8	44.4	\$372	\$521	4
DTT-AP3050F	Flat Edge (F)	30"x 50"	1	5.9	65.7	\$445	n/a	4
Aperture Perm	atuff Edge							
DTT-AP2440M	Permatuff Flat Edge (M)	24"× 40"	1	3.8	44.4	\$438	n/a	4
DTT-AP3050M	Permatuff Flat Edge (M)	30"x 50"	1	5.9	65.7	\$521	n/a	4

Model Builder

Base Model	1st Option Top Laminate			2nd Option Edge Color
	Bannister Oak (08) Fusion Maple (7M) Gray Glace (18) Gray Nebula (69) Mystique Night (F2) Nepal Teak (72) Wild Cherry (4S) Blue Agave (U9) Eggplant (V2)	Pomegranate (V3) Sprout (T5) Sweet Corn (U4) Tangerine (T4) Fizz Aqua (4A) Fizz Cream (4C) Cotton Organic (2G) Cotton Raw (2N)	Markerboard White (W5) Dali (WL) Sol (WY) Vibrant Green (WG) Spectrum Blue (WB)	Flat Edge (F). Tops ONLY Black (0) Natural (8) Titanium (4) Permatuff (M) Tops ONLY Black (0)
DTT-AP2440F	7M			8

Model Example: DTT-AP2440F.7M.8



Shape Table Tops | Neo Collection

Application & Specification Rules

- > Tops and legs are specified and priced separately.
 Use DTLK leg kits, see page 79
- > Always ships fully cartoned, one top per carton
- > Tops and legs ship in separate cartons
- > Tops include attached quick-set brackets for easy field installation of legs
- > Flat edge is standard 1-1/8" Particleboard core with high pressure laminate
- > Permatuff edge is standard 1" MDF core with high pressure laminate
- > 3" round grommets available for field installation. Specify separately. See page 90

Base Model	Description	Size	Units Per Ctn	Cubes Each Ctn	Lbs Each Ctn	List Price Laminate	List Price Markerboard	Number of Legs Required
Boomerang Fla	at Edge							
DTT-BR2046F	Flat Edge (F)	20" × 46"	1	3.9	37.8	\$335	\$469	5
DTT-BR3072F	Flat Edge (F)	30" x 72"	1	8.6	87.5	\$467	\$654	5
Boomerang Pe	rmatuff Edge							
DTT-BR2046M	Permatuff Flat Edge (M)	20" × 46"	1	3.9	37.8	\$397	n/a	5
DTT-BR3072M	Permatuff Flat Edge (M)	30" x 72"	1	8.6	37.8	\$553	n/a	5
3P-120 Flat Edg	ge							
DTT-3P3060F	Flat Edge (F)	30" × 60"	1	8.2	86.1	\$539	n/a	6
3P-120 Permat	uff Edge	,						
DTT-3P3060M	Permatuff Flat Edge (M)	30" × 60"	1	8.2	86.1	\$645	n/a	6

Model Builder

Base Model	1st Option Top Laminate				2nd Option Edge Color
	Bannister Oak (08) Fusion Maple (7M) Gray Glace (18) Gray Nebula (69) Mystique Night (F2) Nepal Teak (72) Wild Cherry (4S) Blue Agave (U9) Eggplant (V2)	Pomegranate (V3) Sprout (T5) Sweet Corn (U4) Tangerine (T4) Fizz Aqua (4A) Fizz Cream (4C) Cotton Organic (2G) Cotton Raw (2N)	Markerboard White (W5) Dali (WL) Sol (WY) Vibrant Green (WG) Spectrum Blue (WB)		(F) TOPS ONLY Black (0) Natural (8) Titanium (4) (M) TOPS ONLY Black Permatuff (0)
DTT-BR2046F	T5			•	4

Model Example: DTT-BR2046F.T5.4



GITTCODE

4

4

Application & Specification Rules

- > Tops and legs are specified and priced separately. Use DTLK leg kits, see page 79
- > Always ships fully cartoned, one top per carton
- > Tops and legs ship in separate cartons
- > Tops include attached quick-set brackets for easy field installation of legs
- > Flat edge is standard 1-1/8" Particleboard core with high pressure laminate
- > Permatuff edge is standard 1" MDF core with high pressure laminate
- > 3" round grommets available for field installation. Specify separately. See page 90

\$411

\$411

n/a

n/a

35.0

35.0

4.3

Base Model	Description	Size	Units Per Ctn	Cubes Each Ctn	Lbs Each Ctn	List Price Laminate	List Price Markerboard	Number of Legs Required
Nova Flat Edge								
DTT-NV60F	Flat Edge (F), CW	60"	1	9.0	145.0	\$539	n/a	4
DTT-NVM60F	Flat Edge (F), CCW	60"	1	9.0	145.0	\$539	n/a	4
Nova Permatuff	Edge							
DTT-NV60M	Permatuff Flat Edge (M), CW	60"	1	9.0	145.0	\$645	n/a	4
DTT-NVM60M	Permatuff Flat Edge (M), CCW	60"	1	9.0	145.0	\$645	n/a	4
Gravity Flat Edg	je							
DTT-GV50F	Flat Edge (F), CW	50"	1	6.1	45.0	\$445	n/a	3
DTT-GVM50F	Flat Edge (F), CCW	50"	1	6.1	45.0	\$445	n/a	3
Gravity Permate	uff Edge							
DTT-GV50M	Permatuff Flat Edge (M), CW	50"	1	6.1	45.0	\$521	n/a	3
DTT-GVM50M	Permatuff Flat Edge (M), CCW	50"	1	6.1	45.0	\$521	n/a	3
Nebula Flat Edg	ge							
DTT-NB3054F	Flat Edge (F), CW	30" × 54"	1	4.3	35.0	\$339	\$474	4
DTT-NBM3054F	Flat Edge (F), CCW	30" x 54"	1	4.3	35.0	\$339	\$474	4
Nebula Permate	 uff Edge							

Model Builder

DTT-NB3054M

DTT-NBM3054M

Base Model		1st Option Top Laminate				2nd Option Edge Color
		Bannister Oak (08) Fusion Maple (7M) Gray Glace (18) Gray Nebula (69) Mystique Night (F2) Nepal Teak (72) Wild Cherry (4S) Blue Agave (U9) Eggplant (V2)	Pomegranate (V3) Sprout (T5) Sweet Corn (U4) Tangerine (T4) Fizz Aqua (4A) Fizz Cream (4C) Cotton Organic (2G) Cotton Raw (2N)	Markerboard White (W5) Dali (WL) Sol (WY) Vibrant Green (WG) Spectrum Blue (WB)		(F) TOPS ONLY Black (0) Natural (8) Titanium (4) (M) TOPS ONLY Black Permatuff (0)
DTT-GVM50F	•	72			•	8

30" x 54"

Model Example: DTT-GVM50F.72.8

Permatuff Flat Edge (M), CW

Permatuff Flat Edge (M), CCW

Shape Table Tops | Space Collection

Application & Specification Rules

- > Tops and legs are specified and priced separately. Use DTLK leg kits, see page 79
- > Always ships fully cartoned, one top per carton
- > Tops and legs ship in separate cartons
- > Tops include attached quick-set brackets for easy field installation of legs
- > Flat edge is standard 1-1/8" Particleboard core with high pressure laminate
- > Permatuff edge is standard 1" MDF core with high pressure laminate
- > 3" round grommets available for field installation. Specify separately. See page 90

Dana Madal	Description	C:	Units Per	Cubes Each	Lbs Each	List Price	List Price	Number of Legs
Base Model	Description	Size	Ctn	Ctn	Ctn	Laminate	Markerboard	Required
Expanse Flat Ec	lge							
DTT-EX3054F	Flat Edge (F), CW	30" × 54"	1	5.2	69.0	\$351	\$491	4
DTT-EXM3054F	Flat Edge (F), CCW	30" × 54"	1	5.2	69.0	\$351	\$491	4
Expanse Perma	tuff Edge							
DTT-EX3054M	Permatuff Flat Edge (M), CW	30" x 54"	1	5.2	69.0	\$424	n/a	4
DTT-EXM3054M	Permatuff Flat Edge (M), CCW	30" × 54"	1	5.2	69.0	\$424	n/a	4
Rain Flat Edge								
DTT-RA48F	Flat Edge (F), CW	48"	1	8.2	86	\$539	\$754	4
Rain Permatuff	Edge							
DTT-RA48M	Permatuff Flat Edge (M), CW	48"	1	8.2	86	\$624	n/a	4

Model Builder

Base Model	1st Option Top Laminate				2nd Option Edge Color
	Bannister Oak (08) Fusion Maple (7M) Gray Glace (18) Gray Nebula (69) Mystique Night (F2) Nepal Teak (72) Wild Cherry (4S) Blue Agave (U9) Eggplant (V2)	Pomegranate (V3) Sprout (T5) Sweet Corn (U4) Tangerine (T4) Fizz Aqua (4A) Fizz Cream (4C) Cotton Organic (2G) Cotton Raw (2N)	Markerboard White (W5) Dali (WL) Sol (WY) Vibrant Green (WG) Spectrum Blue (WB)		(F) TOPS ONLY Black (0) Natural (8) Titanium (4) (M) TOPS ONLY Black Permatuff (0)
DTT-RA48M	T5			•	0

Model Example: DTT-RA48M.T5.0



Shape Table | Leg Kits

Application & Specification Rules

- > Legs and tops are specified and priced separately. Use with DTT tops only, see pages 72-78
- > Tops and legs ship in separate cartons
- > Available in Youth (15"-24") and Adult (25"-34") adjustable heights
- > Legs are field installed only
- > Standard with nylon glides, ¾" leveling range
- > Specify upper leg paint color, lower leg chrome only
- > Decorative collar matches specified paint color
- > Casters and felt glides are available for field installation. See page 90

_			
1	7	7	7
Ų			
		•	

Base Model	Description	Height	Units Per Ctn	Cubes Each Ctn	Lbs Each Ctn	List Price
Youth Adjusta	ble 15" - 24"					
DTLK-3AYP	3-Legs	15" - 24"	3-Legs	0.9	14.5	\$84
DTLK-4AYP	4-Legs	15" - 24"	4-Legs	0.9	17.1	\$112
DTLK-5AYP	5-Legs	15" - 24"	5-Legs	1.4	21.4	\$140
DTLK-6AYP	6-Legs	15" - 24"	6-Legs	1.4	25.3	\$167



Adult Adjusta	ble 25" - 34"					
DTLK-3AAP	3-Legs	25" - 34"	3-Legs	1.4	17.0	\$100
DTLK-4AAP	4-Legs	25" - 34"	4-Legs	1.4	21.5	\$134
DTLK-5AAP	5-Legs	25" - 34"	5-Legs	2.4	27.0	\$167
DTLK-6AAP	6-Legs	25" - 34"	6-Legs	2.4	31.9	\$201

Model Builder | Leg Packs

Base Model		1st Option Glide		2nd Option Leg Color
		Nylon (3) \$0		Black (7) \$0 Titanium (4) \$0
DTLK-4AAP	•	3	•	4

Model Example: DTLK-4AAP.3.4



Caster Packs

- > For use on Shape Table Legs (DTLK) and Alphabet Table legs (ATLI)
- > 50mm Dual-Soft wheel casters, 3/8"- 16×1 " threaded stem, black only
- > No options, specify base model only
- > All casters are standard locking 360 degree swivel
- > Casters add 2" to the height range

> Casters are NOT approved for use on Nebula tops

- > Field installed only
 - > Not for use on Discover Shape Student Desks (DSLK) or Discover T-Leg Student Desks (DT)

Base Model	Description	Max Units Per Ctn	Cubes Each	Lbs Each Unctn	List Price
Casters					
TA-CPS4	4-Pack	4-pack	.02	1.0	\$38
TA-CPS5	5-Pack	5-pack	.02	1.3	\$48
TA-CPS6	6-Pack	6-pack	.02	1.5	\$57



Felt Glide Pack

- > Use with DTLK legs, field installed only
- $> 3/8" 16 \times 1"$ threaded stem

> No color specification, specify base model only

- > May also be used on Discover Shape Student Desk legs (DSLK) or Alphabet table legs (ATLI)
- > Not for use on Discover T-Leg Student Desks (DT)

Base Model	Description	Units Per Ctn	Cubes Each	Lbs Each Unctn	List Price
Glides					
TA-GFK	100-Pack	100	.10	5.0	\$334



Glides					
TA-GFK	100-Pack	100	.10	5.0	\$334

Mobile Pedestal

- > Overall dimensions 15"w x 22 %"d x 22"h
- > Includes counter weight

> Full radius drawer pull

Lbs Each

List

Cubes Each

- > Standard with lock, 2 keys provided
- > Box drawer includes 1-pencil and 1-divider. File drawer includes 1 - compressor

60 60	40

Base Model	Description	Per Ctn	Ctn	Ctn	Price
Pedestals					
DPM-BFR.L.4	Mobile box I File Pedestal, Titanium	1	6.0	92	\$453
DPM-BFR.L.7	Mobile box I File Pedestal, Black	1	6.0	92	\$453

Units



artcobell

Application & Specification Rules

- > Use on rectangular tops for privacy above or below work surface
- > Field installed, tops are not pre-drilled
- > 12" screens may be installed in two positions Above as a privacy screen (9" above worksurface) Below as a modesty panel (12" below worksurface)

> Clear, frosted acrylic panels

- > Includes screen, brackets and hardware
- > 22"h screens extend 9" above and 12" below worksurface

Base Model	Size	Units Per Ctn	Cubes Each Ctn	Lbs Each Ctn	List Price
12" H Screens					
TA-SA1224.F	12"h x 24"w	1	0.3	4.0	\$150
TA-SA1236.F	12"h x 36"w	1	0.5	5.8	\$225
TA-SA1248.F	12"h × 48"w	1	0.7	7.7	\$259
TA-SA1260.F	12"h x 60"w	1	0.9	9.6	\$324
	22"h x 24"w	1	0.7	7.1	\$25!
TA-SA2224.F	22 II A 24 W	,			
TA-SA2224.F TA-SA2236.F	22"h x 36"w	1	1.0	10.4	
		1			\$293 \$479

Application Guide | Discover Shape Table Tops

Table Width					Table Depth		
Table	36"w	48"w	60"w	72"w	24"d	30"d	36"d
Use Screen Width	24"w	36"w	48"w	60"w	n/a	24"w	24"w

^{* 24&}quot;w screens may be used on the following shapes/sizes: 3P3060 (3), AP2440 (2), AP3050 (2), BR2046 (2), EX3054 (2), SQ36 (4), SQ42 (4)

^{* 36&}quot;w screens may be used on the following shapes/sizes: HR2448 (1), SQ48 (4)

 $^{^{\}ast}$ 60"w screens may be used on the following shapes/sizes: HR3672 (1)

^{*} The following shapes support multiple sizes: BR3072 (2-24" & 2-36") TZ 3060 (3-24 & 1-36)

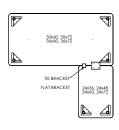
- > For use on Rectangular Shape DTT table tops
- > Specify brackets individually, includes mounting hardware

- > Refer to Discover table flat & tie bracket installation instructions for application and planning information
- > Black only

> Use planning info to determine bracket needs, reduce leg quantity as appropriate

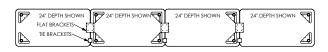
Base Model	Description	ription Units Per Ctn Cu		Lbs Each Ctn	List Price
Table Brackets	3				
TA-FB1	Flat bracket, 5.0" x 6.0"	Pack to Order	0.05	0.9	\$11
TA-TB1	Tie bracket, 2.5" x 2.5"	Pack to Order	0.02	0.2	\$6

Return Applications



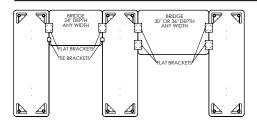
- > Any size secondary table up to 36"d x 72" w
- > 24"d returns use 1 flat bracket and 1 tie bracket
- > 30"d and 36"d returns use 2 flat brackets

Side to Side Applications



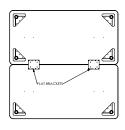
- > Any depth table of equal size
- > Tables with 2 legs may be ganged to other tables with 2 legs as long as the run has at least one table with 4 legs
- > 24"d tables use 1 flat bracket and 1 tie bracket
- > 30"d and 36"d tables use 2 flat brackets

Bridge Applications



- > Any size secondary table up to 36"d x 72"w
- > 24"d bridge use 1 flat bracket and 1 tie bracket per side
- > 30"d and 36"d bridges use 2 flat brackets per side

Back to Back Applications



- > Any width table of equal size
- > Any combination of depths
- > Use 2 flat brackets

> Includes hardware for field installation. Tops are not pre-drilled

Base Model

> For use on laminate tops only

- > Requires a minimum clearance of rail width x 1.75"d for installation
- > Bundle (TA-DRB16) includes 1-16" rail, 1-Media holder, 1-Device holder
- > Rails are only available in titanium finish, holders in titanium or chardark

Lbs Each

Ctn

List

Price

	{	<i>}</i>
	<	\$

Desk Rail & Holder Bundle

Description

TA-DRB16.4.4	16"w Titanium Rail, Titanium Holders	1	0.35	7.1	\$117
TA-DRB16.4.2	16"w Titanium Rail, Chardark Holders	1	0.35	7.1	\$117

Max Units

Per Ctn

Cubes Each

Ctn



Desk Rail					
TA-RAIL16	16"w Rail	1	0.21	3.0	\$41
TA-RAIL20	20"w Rail	1	0.37	4.2	\$51
TA-RAIL32	32"w Rail	1	0.57	6.8	\$69



Device Holder					
TA-DH1	Device Holder, 6.0"w x 3.6"d x 5.8"h	1	0.16	1.5	\$34



)	Media Holder					
	TA-MH1	Media Holder, 8.12"w x 2"d x 9"h	1	0.23	2.7	\$44

Model Builder | Individual Accessories

Base Model		1st Option Paint Color
		RAIL Titanium (4) \$0
		HOLDERS Titanium (4) \$0 Chardark (2) \$0
TA-MH1	•	2

Model Example: TA-MH1.2

drtcobell

Application & Specification Rules

- > Top options include 1 1/6" Particleboard with HPL surface and Flat Edge (F) or 1" MDF with HPL surface and Permatuff Edge (N)
- > Ordered and sold as a COMPLETE table (top & legs)
- > Tables specified with casters include 2-locking and 2-nonlocking dual wheel black casters

glides with 1" adjustment range

- > Tables specified with glides have four adjustable

> Field installation of legs required

> Grommets available as a separately specified and field installed item. See page 90

Base Model	Description	Leg Type, Height	Units Per Ctn	Cubes Each Ctn	Lbs Each Ctn	List Price Laminate	List Price Markerboard
Rectangular							
DTF-RC14F	18"d x 54"w, Flat Edge (F)	Fixed, 30"	1	6.4	47.2	\$573	\$657
DTF-RC15F	18"d x 60"w, Flat Edge (F)	Fixed, 30"	1	6.9	52.4	\$625	\$729
DTF-RC16F	18"d x 72"w, Flat Edge (F)	Fixed, 30"	1	8.0	62.9	\$655	\$771
DTF-RC24F	24"d x 54"w, Flat Edge (F)	Fixed, 30"	1	6.4	62.9	\$593	\$684
DTF-RC25F	24"d × 60"w, Flat Edge (F)	Fixed, 30"	1	6.9	69.9	\$642	\$752
DTF-RC26F	24"d x 72"w, Flat Edge (F)	Fixed, 30"	1	8.0	80.7	\$674	\$798
DTF-RC34F	30"d x 54"w, Flat Edge (F)	Fixed, 30"	1	6.4	75.7	\$613	\$713
DTF-RC35F	30"d × 60"w, Flat Edge (F)	Fixed, 30"	1	6.9	83.6	\$659	\$777
DTF-RC36F	30"d x 72"w, Flat Edge (F)	Fixed, 30"	1	8.0	101.6	\$693	\$824
Half-Round							
DTF-HR48F	32"d × 48"w, Flat Edge (F)	Fixed, 30"	1	6.2	69.0	\$636	\$744
DTF-HR60F	30"d x 60"w, Flat Edge (F)	Fixed, 30"	1	6.9	73.0	\$661	\$696
Expanse							
DTF-EX34F	30"d x 54"w, CW, Flat Edge (F)	Fixed, 30"	1	6.4	80.0	\$716	\$856
DTF-EM34F	30"d x 54"w, CCW, Flat Edge (F)	Fixed, 30"	1	6.4	80.0	\$716	\$856
Nebula							
DTF-NB34F	30"d x 54"w, CW, Flat Edge (F)	Fixed, 30"	1	6.4	46.0	\$704	\$839

6.4

46.0

\$704

\$839

Model Builder

DTF-NM34F

30"d \times 54"w, CCW, Edge (F)

Base Model	1st Option Glide		2nd Option Frame Color		3rd Option Top Laminate		4th Option Edge Color
	Nylon (3) \$0 Felt (F) \$6 Caster (H) \$44		Titanium (4) \$0		See page 49 for available laminate colors and codes		Flat Edge (F) Tops ONLY Black (0) Natural (8) Titanium (4)
DTF-RC25F	3	•	4	•	T5	•	4

Fixed, 30"

Model Example: DTF-RC25F.3.4.T5.4

T-Leg Tables | Fixed Leg | Permatuff Edge

Application & Specification Rules

- > Top options include 1-1/8" Particleboard with HPL surface and Flat Edge (F) or 1" MDF with HPL surface and Permatuff Edge (N)
- > Ordered and sold as a COMPLETE table (top & legs)
- > Tables specified with casters include 2-locking and 2-nonlocking dual wheel black casters
- > Field installation of legs required
- > Tables specified with glides have four adjustable glides with 1" adjustment range
- > Grommets available as a separately specified and field installed item. See page 90

Base Model	Description	Leg Type, Height	Units Per Ctn	Cubes Each Ctn	Lbs Each Ctn	List Price Laminate	List Price Markerboard
Rectangular							
DTF-RC14M	18"d × 54"w, Permatuff (M)	Fixed, 30"	1	6.4	47.2	\$625	n/a
DTF-RC15M	18"d x 60"w, Permatuff (M)	Fixed, 30"	1	6.9	52.4	\$684	n/a
DTF-RC16M	18"d x 72"w, Permatuff (M)	Fixed, 30"	1	8.0	62.9	\$728	n/a
DTF-RC24M	24"d x 54"w, Permatuff (M)	Fixed, 30"	1	6.4	62.9	\$650	n/a
DTF-RC25M	24"d x 60"w, Permatuff (M)	Fixed, 30"	1	6.9	69.9	\$708	n/a
DTF-RC26M	24"d x 72"w, Permatuff (M)	Fixed, 30"	1	8.0	80.7	\$751	n/a
DTF-RC34M	30"d x 54"w, Permatuff (M)	Fixed, 30"	1	6.4	75.7	\$675	n/a
DTF-RC35M	30"d x 60"w, Permatuff (M)	Fixed, 30"	1	6.9	83.6	\$732	n/a
DTF-RC36M	30"d x 72"w, Permatuff (M)	Fixed, 30"	1	8.0	101.6	\$774	n/a
Half-Round							
DTF-HR48M	32"d x 48"w, Permatuff (M)	Fixed, 30"	1	6.2	69.0	\$691	n/a
DTF-HR60M	30"d x 60"w, Permatuff (M)	Fixed, 30"	1	6.9	73.0	\$716	n/a
Expanse							
DTF-EX34M	30"d × 54"w, CW, Permatuff (M)	Fixed, 30"	1	6.4	80.0	\$789	n/a
DTF-EM34M	30"d x 54"w, CCW, Permatuff (M)	Fixed, 30"	1	6.4	80.0	\$789	n/a
Nebula							
DTF-NB34M	30"d x 54"w, CW, Permatuff (M)	Fixed, 30"	1	6.4	46.0	\$776	n/a

Model Builder

DTF-NM34M

30"d \times 54"w, CCW, Permatuff (M)

Base Model	1st Option Glide			2nd Option Frame Color	3rd Option Top Laminate	4th Option Edge Color
	Felt (F)	\$0 \$6 \$44		Titanium (4) \$0	See page 49 for available laminate colors and codes	Permatuff (M) Tops ONLY Black (0)
DTF-NM34M	3		•	4	T5	0

Fixed, 30"

6.4

46.0

\$776

n/a

Model Example: DTF-NM34M.3.4.T5.0



T-Leg Tables | Nesting | Flat Edge

Application & Specification Rules

- > Top options include 1 1/8" Particleboard with HPL surface and Flat Edge (F) or 1" MDF with HPL surface and Permatuff Edge (N)
- 2 non-locking dual wheel black casters

> Standard with casters includes 2-locking and

> Depth of unit (except foot) when flipped up/storage position is 8-1/4"

- > Ordered and sold as a COMPLETE table (top & legs)
- > Two handle operation required to unlatch and pivot top
- > Grommets available as a separately specified and field installed item. See page 90

> Field installation of legs required

Base Model	Description	Leg Type, Height	Units Per Ctn	Cubes Each Ctn	Lbs Each Ctn	List Price Laminate	List Price Markerboard
Rectangular							
DTN-RC14F	18"d x 54"w, Flat Edge (F)	Nesting, 30" Fixed	1	6.4	56.2	\$728	\$812
DTN-RC15F	18"d x 60"w, Flat Edge (F)	Nesting, 30" Fixed	1	6.9	61.4	\$780	\$884
DTN-RC16F	18"d x 72"w, Flat Edge (F)	Nesting, 30" Fixed	1	8.0	71.9	\$810	\$926
DTN-RC24F	24"d x 54"w, Flat Edge (F)	Nesting, 30" Fixed	1	6.4	71.9	\$748	\$839
DTN-RC25F	24"d x 60"w, Flat Edge (F)	Nesting, 30" Fixed	1	6.9	78.9	\$797	\$907
DTN-RC26F	24"d x 72"w, Flat Edge (F)	Nesting, 30" Fixed	1	8.0	89.7	\$829	\$953
DTN-RC34F	30"d x 54"w, Flat Edge (F)	Nesting, 30" Fixed	1	6.4	84.7	\$768	\$868
DTN-RC35F	30"d x 60"w, Flat Edge (F)	Nesting, 30" Fixed	1	6.9	92.6	\$814	\$932
DTN-RC36F	30"d x 72"w, Flat Edge (F)	Nesting, 30" Fixed	1	8.0	110.6	\$848	\$979
Half-Round							
DTN-HR48F	32"d x 48"w, Flat Edge (F)	Nesting, 30" Fixed	1	6.2	78.0	\$791	\$899
DTN-HR60F	30"d x 60"w, Flat Edge (F)	Nesting, 30" Fixed	1	6.9	82.0	\$816	\$934
Expanse							
DTN-EX34F	30"d x 54"w, CW, Flat Edge (F)	Nesting, 30" Fixed	1	6.4	89.0	\$871	\$1,011
DTN-EM34F	30"d x 54"w, CCW, Flat Edge (F)	Nesting, 30" Fixed	1	6.4	89.0	\$871	\$1,011

Model Builder

Base Model		1st Option Frame Color		2nd Option Top Laminate		3rd Option Edge Color
		Titanium (4) \$0		See page 49 for available laminate colors and codes		See page 50 for available edge colors and codes
DTN-HR48M	•	4	•	T5	•	0

Model Example: DTN-HR48M



drtcobe

Application & Specification Rules

- > Top options include 1 1/6" Particleboard with HPL surface and Flat Edge (F) or 1" MDF with HPL surface and Permatuff Edge (N)
- > Ordered and sold as a COMPLETE table (top & legs)
- > Field installation of legs required

- > Standard with casters includes 2-locking and 2 non-locking dual wheel black casters
- > Two handle operation required to unlatch and pivot top
- > Depth of unit (except foot) when flipped up/storage position is 8-1/4"
- > Grommets available as a separately specified and field installed item. See page 90

Rectangular DTN-RC14M DTN-RC15M DTN-RC16M					Ctn	Laminate	Markerboard
DTN-RC15M							
	18"d x 54"w, Permatuff (M)	Nesting, 30" Fixed	1	6.4	56.2	\$780	n/a
DTN-RC16M	18"d x 60"w, Permatuff (M)	Nesting, 30" Fixed	1	6.9	61.4	\$839	n/a
	18"d x 72"w, Permatuff (M)	Nesting, 30" Fixed	1	8.0	71.9	\$883	n/a
DTN-RC24M	24"d x 54"w, Permatuff (M)	Nesting, 30" Fixed	1	6.4	71.9	\$805	n/a
DTN-RC25M	24"d x 60"w, Permatuff (M)	Nesting, 30" Fixed	1	6.9	78.9	\$863	n/a
DTN-RC26M	24"d x 72"w, Permatuff (M)	Nesting, 30" Fixed	1	8.0	89.7	\$906	n/a
DTN-RC34M	30"d x 54"w, Permatuff (M)	Nesting, 30" Fixed	1	6.4	84.7	\$830	n/a
DTN-RC35M	30"d x 60"w, Permatuff (M)	Nesting, 30" Fixed	1	6.9	92.6	\$887	n/a
DTN-RC36M	30"d x 72"w, Permatuff (M)	Nesting, 30" Fixed	1	8.0	110.6	\$929	n/a
Half-Round							
DTN-HR48M	32"d x 48"w, Permatuff (M)	Nesting, 30" Fixed	1	6.2	78.0	\$846	n/a
DTN-HR60M	30"d x 60"w, Permatuff (M)	Nesting, 30" Fixed	1	6.9	82.0	\$871	n/a
Expanse							
DTN-EX34M	30"d x 54"w, CW, Permatuff (M)	Nesting, 30" Fixed	1	6.4	89.0	\$944	n/a

6.4

89.0

\$944

Model Builder

Base Model		1st Option Frame Color		2nd Option Top Laminate		3rd Option Edge Color
		Titanium (4) \$0		See page 49 for available laminate colors and codes		Permatuff (M) Tops ONLY Black (0)
DTN-EX34M	•	4	•	T5	•	0

Nesting, 30" Fixed

Model Example: DTN-EX34M.4.T5.0

30"d x 54"w, CCW, Permatuff (M)

Power Data Center | Free Standing

- > Standard high gloss white finish only, no color specification
- lly, > Standard 6' 15-amp cord & 3-prong plug (4-power outlet model includes circuit breaker)
- > Overall size 3%"w x 3%"d x 2"h

- > Freestanding model no mounting required
- > Not for use with modular power system
- > Specify base model only, no options



Base Model	Description	Per Ctn	Each	Unctn	Price
PDC-MT21	Table Top I 2-Power I 1-USB	1	0.2	2.0	\$335
PDC-MT40	Tabe Top I 4-Power I 0-USB	1	0.2	2.0	\$262

Power Data Center | Grommet Mount

- > Standard high gloss white finish only, no color specification
- > Standard 6' 15-amp cord & 3-prong plug (4-power outlet model includes circuit breaker)
- > Overall size 3%"w x 3%"d x 2"h

- > Fits in 3" round hole, maximum work surface thickness of 1.50"
- > Field installed only
- > Specify base model only, no options
- > Not for use with modular power system
- > Not for use on CY computer tables



Base Model	Description	Per Ctn	Each	Unctn	Price
PDC-MG22	Grommet Mount 2-Power 2-USB	1	0.2	2.0	\$414
PDC-MG40	Grommet Mount 4-Power 0-USB	1	0.2	2.0	\$262

Power Data Center | Flush Grommet Mount

> Black finish only. No color specification required

> 6ft 15-amp cord & 3-prong plug

> Fits in 3" round hole, maximum work surface thickness of 1.50"

> Field installed only

> Not for use with modular power system

> Not for use on CY computer tables



Base Model	Description	Units Per Ctn	Cubes Each	Lbs Each Unctn	List Price
PDC-3G20	3" Round Grommet Flush Mount I 2-Power I 0-USB	1	0.2	2.0	\$94



Modular Power System

- > For use on Discover rectangular tops Field installation of grommets required.
- > Modular power system is a pluggable single circuit electrical system
- > UL recognized as a powered table system and meets the requirements of UL962
- > Non-sequential, allows system to be arranged and rearranged quickly and easily in any order
- > Power components are field installed only
- > Maximum allowable run is 40' or no more than 8-power harnesses off one infeed. With is based upon harness width not table width
- > System status indicator light provides convenient go (green), no go (red) status
- > Specify base model only, no options

Base Model	Description	Units Per Ctn	Cubes Each Ctn	Lbs Each Ctn	List Price
MPS-QBF	In-Feed Control Unit	1	0.2	3.0	\$407
MPS-QPH312	12" Harness with 3" Round Duplex Power Unit	1	0.2	2.0	\$131
MPS-QPH360	60" Harness with 3" Round Duplex Power Unit	1	0.2	2.0	\$146

Application Guide | Modular Power System

Top Width	One (1) Power Unit Per Table		Two (2) Power	Units Per Table
TOP WIGHT	Components Required	Maximum Table Run	Components Required	Maximum Table Run
48"	MPS-QPH360 (1)	8 - Tables	MPS-QPH360 (1) MPS-QPH312 (1)	4 - Tables
60"	MPS-QPH360 (1)	8 - Tables	MPS-QPH360 (1) MPS-QPH312 (1)	4 - Tables
72"	N/A	N/A	MPS-QPH360 (1) MPS-QPH312 (1)	4 - Tables

Determine table width and the desired number of power units per table (1 or 2). Specify the in-feed (MPS-QBF) and then use the matrix above to identify and specify the type and quantity of power harnesses needed per table. Note the MAXIMUM number of tables allowed in a run per in-feed. For example, to power two 60" tables you will need one (1) in-feed (MPS-QBF), two (2) 60" power harnesses (MPS-QPH360) and two (2) 12" power harnesses (MPS-QPH312).



drtcobel

Application & Specification Rules

Wire Manager, Vertical

> Field installed, attaches with double sided tape

> Ideal for use on legs or flat work surface edges

> Light gray or black color options



Base Model	Description	Units Per Ctn	Cubes Each	Lbs Each Unctn	List Price
TA-WMV12.K	12"w Light Gray	1	0.2	< 1	\$13
TA-WMV12.7	12"w Black	1	0.2	< 1	\$13

Wire Manager, Horizontal

> Field installed, attaches with double sided tape

> Ideal for use on the underside of work surfaces

> Black only, no color specification

I be Each

Cuboc

> Size: 3 9/16"h \times 1 7/32"d \times 1 3/4"h trough



Base Model	Description	Per Ctn	Each	Unctn	Price
TA-WMH24	24"w I Black Only	1	.04	< 1	\$22
TA-WMH36	36"w I Black Only	1	.06	< 1	\$32
TA-WMH48	48"w I Black Only		07	< 1	\$43

Linite

Wire Manager, General Purpose

> Field installed, attaches with double sided tape

> Velcro clasp secures wires

> Black only, no color specification

> Size: 3 1/2"w x 1 3/4"d



	Base Model	Description	Units Per Ctn	Cubes Each Ctn	Lbs Each Ctn	List Price
/	TA-WMG	Velcro Clasp I Black Only	1	-	-	\$13

Grommet

> Fits in 3" round hole, field installed

> Black only, no color specification



Base Model	Description	Per Ctn	Ctn	Ctn	Price
TA-GR3	3" Round I Black Only	1	0.2	< 1	\$13

Table Ganging Clip

> Use to gang two tables together

> Dark gray only, no color specification

> Tops are not pre-drilled

> Includes two clips and hardware per pack

> Field installed

Base Model	Description	Units Per Ctn	Cubes Each Ctn	Lbs Each Ctn	List Price
TA-GC2	Graphite Only	1 (1-pair)	0.1	<1	\$29

artcobell

Application & Specification Rules

- > Complete table, ships KD in single carton
- > 1.5" x 1.5" 14ga steel leg attaches to apron/frame with bolts
- > 1" x 2" 14ga steel fully welded apron/frame construction

- > Standard with nylon or steel adjustable leveling glides, 3/4" range
- > Tops ship attached to frame, legs ship unassembled, field assembly required
- > Flat edge standard 1 1/8" particleboard core with high pressure laminate
- > Permatuff flat edge standard with 1" MDF core with high pressure laminate
- > Legs are available in paint only, chrome is not available
- > Optional caster packs available for field installation. See page 94



ALL ITEMS
ON THIS PAGE
ARE DISCONTINUED



Model Builder

Base Model		1st Option Glide		2nd Option Frame		3rd Option Top Laminate		4th Option Edge Color
		Nylon (3) \$0 Steel (1) \$6		Black (7) Titanium (4)		Bannister Oak (08) Fusion Maple (7M) Gray Glace (18) Gray Nebula (69) Mystique Night (F2) Nepal Teak (72) Wild Cherry (4S) Blue Agave (U9) Eggplant (V2) Pomegranate (V3) Sweet Corn (U4) Tangerine (T4) Fizz Aqua (4A) Fizz Cream (4C) Cotton Organic (2G) Cotton Raw (2N) Blue Agave (U9) Eggplant (V2) Chemsurf Black (0C)		FLAT EDGE (F) Tops ONLY Black (0) Natural (8) Titanium (4) PERMATUFF EDGE (M) Tops ONLY Black (0)
DTM92472F	•	1	•	4	•	T5	•	4

Model Example: DTM92472F.1.4.T5.4

- > Complete table, ships KD in single carton
- > 1.5" \times 1.5" 14ga steel leg attaches to apron/frame with bolts
- > 1" x 2" 14ga steel fully welded apron/frame construction

- > Standard with nylon or steel adjustable leveling glides, 3/4" range
- > Tops ship attached to frame, legs ship unassembled, field assembly required
- > Flat edge standard 11/8" particleboard core with high pressure laminate
- > Permatuff flat edge standard with 1" MDF core with high pressure laminate
- > Legs are available in paint only, chrome is not available
- > Optional caster packs available for field installation. See page 94



ALL ITEMS ON THIS PAGE ARE DISCONTINUED



Model Builder

Base Model		1st Option Glide	2nd Option Frame	3rd Option Top Laminate		4th Option Edge Color
		Nylon (3) \$0 Steel (1) \$6	Black (7) Titanium (4)	Bannister Oak (08) Fusion Maple (7M) Gray Glace (18) Gray Nebula (69) Mystique Night (F2) Nepal Teak (72) Wild Cherry (4S) Blue Agave (U9) Eggplant (V2) Pomegranate (V3) Sweet Corn (U4) Tangerine (T4) Fizz Aqua (4A) Fizz Cream (4C) Cotton Organic (2G) Cotton Raw (2N) Chemsurf Black (0C)		FLAT EDGE (F) Tops ONLY Black (0) Natural (8) Titanium (4) PERMATUFF EDGE (M) Tops ONLY Black (0)
DTMA3072F	•	1	4	U4	•	8

Model Example: DTMA3072F.1.4.U4.8

Grtcobe

Application & Specification Rules

- > Frame ONLY
- > 2.0" x 2.0" 14-GA legs with 1" x 3" 14ga fully welded unitized legs and frame. 30"d and 36"d frames include two (2) 13 gauge L-channel cross-supports.
- > Frames and tops are priced and specified separately
- > Frames and tops ship in separate cartons, field assembly of tops required
- > Standard with nylon or steel adjustable leveling glides, ¾" range
- > Specify frame/upper leg paint color, lower leg insert is chrome only on adjustable
- > Frame/upper leg available in paint only
- > Optional caster packs available for field installation. See page 94
- > Includes attachment hardware for laminate (F, M) tops



			Max Units	Cubes Each	Lbs Each	List Price
Base Model	Size	Description	Per Ctn	Ctn	Ctn	Each
29" Fixed Height Leg	1					
DTMF-RC24489	24" × 48"	Fixed Leg (9)	2	10.5	51.8	\$368
DTMF-RC24549	24" × 54"	Fixed Leg (9)	2	11.8	53.8	\$372
DTMF-RC24609	24" × 60"	Fixed Leg (9)	2	13.1	55.7	\$375
DTMF-RC24729	24" × 72"	Fixed Leg (9)	2	15.7	59.5	\$386
DTMF-RC30609	30" × 60"	Fixed Leg (9)	2	16.1	57.6	\$380
DTMF-RC30729	30" × 72"	Fixed Leg (9)	2	19.3	61.5	\$387
DTMF-RC36729	36" x 72"	Fixed Leg (9)	2	22.9	63.4	\$394



42" Fixed Height Leg			1		,	
DTMF-RC2448C	24" × 48"	Fixed Leg (C)	1	14.8	61.4	\$430
DTMF-RC2454C	24" × 54"	Fixed Leg (C)	1	16.6	63.3	\$434
DTMF-RC2460C	24" × 60"	Fixed Leg (C)	1	18.4	65.2	\$437
DTMF-RC2472C	24" × 72"	Fixed Leg (C)	1	22.0	69.1	\$448
DTMF-RC3060C	30" × 60"	Fixed Leg (C)	1	22.7	69.6	\$442
DTMF-RC3072C	30" × 72"	Fixed Leg (C)	1	27.1	73.5	\$449
DTMF-RC3672C	36" x 72"	Fixed Leg (C)	1	32.3	75.4	\$456



25" - 34" Standard Adjustable Height Leg									
DTMF-RC2448A	24" × 48"	Adjustable Leg (A)	2	9.4	49.0	\$418			
DTMF-RC2454A	24" × 54"	Adjustable Leg (A)	2	10.6	50.9	\$422			
DTMF-RC2460A	24" × 60"	Adjustable Leg (A)	2	11.7	52.8	\$425			
DTMF-RC2472A	24" × 72"	Adjustable Leg (A)	2	14.0	56.7	\$436			
DTMF-RC3060A	30" × 60"	Adjustable Leg (A)	2	14.4	54.8	\$430			
DTMF-RC3072A	30" x 72"	Adjustable Leg (A)	2	17.2	58.6	\$437			
DTMF-RC3672A	36" x 72"	Adjustable Leg (A)	2	20.5	60.6	\$444			



33" - 42" Tall Adjusta	ble Height Leg					
DTMF-RC2448H	24" × 48"	Adjustable Leg, Tall (H)	2	12.3	54.8	\$455
DTMF-RC2454H	24" × 54"	Adjustable Leg, Tall (H)	2	13.9	56.7	\$459
DTMF-RC2460H	24" × 60"	Adjustable Leg, Tall (H)	2	15.4	58.6	\$462
DTMF-RC2472H	24" × 72"	Adjustable Leg, Tall (H)	2	18.4	52.5	\$473
DTMF-RC3060H	30" × 60"	Adjustable Leg, Tall (H)	2	18.9	60.5	\$467
DTMF-RC3072H	30" x 72"	Adjustable Leg, Tall (H)	2	22.6	64.4	\$474
DTMF-RC3672H	36" × 72"	Adjustable Leg, Tall (H)	2	26.9	66.3	\$481

Model Builder | Frames

Base Model		1st Option Glide		2nd Option Frame Color
		Nylon (3) \$0 Steel (1) \$6		Black (7) \$0 Titanium (4) \$0
DTMF-RC2472A	•	3	•	7

Model Example: DTMF-RC2472A.3.7

Table Caster Pack

Application & Specification Rules

- > 4" locking caster, field Installed
- > Use with all medium or heavy duty table legs
- > Fixed height legs require the use of four (4) casters. Add 3" to overall table height with casters installed
- > Adjustable height tables may be used with two (2) or four (4) casters
- > Adjustable height range with casters increases by 3" (standard height 28"-37", tall height 37"- 45")



Base Model	Description	Units Per Ctn	Cubes Ctn	Lbs Ctn	List Price
TA-MPC2	Locking I 2-Pack	1 (2-casters)	0.3	1.0	\$45



drtcobell

Application & Specification Rules

- > Top ONLY
- > Use with 2.0 Heavy Duty Frames only
- > Tops and frames are priced and specified separately
- > Flat edge standard 11/8" particleboard core with high pressure laminate
- > Tops and frames ship in separate cartons, field assembly of tops required
- > Permatuff flat edge standard with 1" MDF core with high pressure laminate

Base Model	Size	Units Per Ctn	Cubes Each Ctn	Lbs Each Ctn	List Price Laminate	List Price Chemsurf
11/8" Laminate Flat E	dge (F)					
DTMT-RC2448F	24" × 48"	1	3.1	44.4	\$228	\$346
DTMT-RC2454F	24" × 54"	1	3.5	51.7	\$277	\$402
DTMT-RC2460F	24" × 60"	1	3.9	58.9	\$277	\$402
DTMT-RC2472F	24" × 72"	1	4.6	69.7	\$309	\$444
DTMT-RC3060F	30" x 60"	1	4.8	72.6	\$294	\$424
DTMT-RC3072F	30" × 72"	1	5.6	90.6	\$328	\$471
DTMT-RC3672F	36" × 72"	1	6.7	108.2	\$370	\$545



1" Laminate Permatuff Flat Edge (M)								
DTMT-RC2448M	24" x 48"	1	3.1	44.4	\$282	\$400		
DTMT-RC2454M	24" × 54"	1	3.5	51.7	\$343	\$468		
DTMT-RC2460M	24" × 60"	1	3.9	58.9	\$343	\$468		
DTMT-RC2472M	24" × 72"	1	4.6	69.7	\$386	\$521		
DTMT-RC3060M	30" × 60"	1	4.8	72.6	\$367	\$497		
DTMT-RC3072M	30" × 72"	1	5.6	90.6	\$409	\$552		
DTMT-RC3672M	36" × 72"	1	6.7	108.2	\$456	\$631		

Model Builder

Base Model		1st Option Top Laminate		2nd Option Edge Color
		Gray Glace (18) Gray Nebula (69) Mystique Night (F2) Nepal Teak (72) Wild Cherry (4S) Blue Agave (U9) Tange Fizz A Cottor Cottor	nt (T5) t Corn (U4) erine (T4) equa (4A) Cream (4C) n Organic (2G) n Raw (2N) essurf Black (OC)	FLAT EDGE (F) Tops ONLY Black (O) Natural (8) Titanium (4) PERMATUFF EDGE (M) Tops ONLY Black (O)
DTMT-RC2448M	•	7M	•	0

Model Example: DTMT-RC2448M.7M.0

Cubes

Each Ctn

Application & Specification Rules

- > Top ONLY
- > Use with 2.0 Heavy Duty Frames only
- > Phenolic and Epoxy tops are 1" thick

Base Model

- > Tops and frames are priced and specified separately
- > Tops and frames ship in separate cartons, field assembly of tops required
- > Adhesive is recommended for attachment of phenolic and epoxy tops. Adhesive must be sourced locally
- > Phenolic and Epoxy tops ship on pallets

Lbs

Each Ctn

List

Price

Phenolic (P) DTMT DC3440D

Size

> DTMT-RC2448P	24" x 48"	1	1.0	64.0	\$523
DTMT-RC2454P	24" × 54"	1	1.1	72.0	\$595
DTMT-RC2460P	24" × 60"	1	1.2	80.0	\$661
DTMT-RC2472P	24" × 72"	1	1.3	96.0	\$787
DTMT-RC3060P	30" × 60"	1	1.4	100.0	\$818
DTMT-RC3072P	30" × 72"	1	1.6	120.0	\$981
DTMT-RC3672P	36" x 72"	1	1.9	144.0	\$1,178

Units

Per Ctn

\bigcirc	>
	>

Epoxy (Y)					
DTMT-RC2448Y	24" × 48"	1	1.0	96.0	\$576
DTMT-RC2454Y	24" × 54"	1	1.1	108.0	\$655
DTMT-RC2460Y	24" x 60"	1	1.2	120.0	\$727
DTMT-RC2472Y	24" × 72"	1	1.3	144.0	\$866
DTMT-RC3060Y	30" × 60"	1	1.4	150.0	\$900
DTMT-RC3072Y	30" × 72"	1	1.6	180.0	\$1,080
DTMT-RC3672Y	36" x 72"	1	1.9	216.0	\$1,296

Model Builder

Base Model		Option Top Color
		PHENOLIC
		Black Black Edge (Q) Gray Black Edge (K) White Black Edge (F)
		<u>EPOXY</u>
		Black Black Edge (Q)
DTMT-RC2448P	•	Q

Model Example: DTMT-RC2448P.Q

artcobe

Application & Specification Rules

- > FRAME ONLY for use with 2-piece and center spine media tops. For a complete table, also specify both the 2-piece media top and center spine separately.
- > Media tables require separate specification of the frame, 2-piece media top and center spine
- > 2.0" x 2.0" 14-guage legs with 1" x 3" 14-gauge apron fully welded unitized leg and frame. 30"d and 36"d frames include two (2) 13-gauge L-channel cross-supports.
- > Standard with nylon or steel adjustable leveling glides, 3/4" range
- > Specify frame/upper leg paint color. Lower leg insert is chrome only on adjustable legs
- > 30"d and 36"d frames are predrilled to accept end panels
- > Optional caster packs available for field installation. See page 94
- > Frame and tops ship in separate cartons
- > Frame/apron available in paint only



ALL ITEMS ON THIS PAGE ARE DISCONTINUED







Model Builder | Frames

Base Model		1st Option Glide		2nd Option Frame Color
		Nylon (3) \$0 Steel (1) \$6		Black (7) \$0 Titanium (4) \$0
DTMF-RC3048H	•	3	•	7

Model Example: DTMF-RC3048H.3.7

Media Top I 2-Piece Tops

- > 2 PC TOP ONLY for use on media frames. For a complete table, also specify the frame and center spine separately.
- > Media tables require separate specification of the frame, 2-piece media top and center spine
- > Sold/shipped as a pair. Order one (1) and receive 1 pair (two tops).
- > Available in phenolic top only
- > Available in 2 depths. Specify 12"d for use on 30"d frames. Specify 15"d for use on 36"d frames.
- > Adhesive is recommended for attachment of phenolic and epoxy tops. Adhesive must be sourced locally
- > 2-piece tops ship as a pair on pallets





ALL ITEMS ON THIS PAGE ARE DISCONTINUED

Model Builder | 2-Piece Media Top

Base Model		Top Color
		PHENOLIC Black Black Edge (Q) Gray Black Edge (K) White Black Edge (F)
DTMT-MD1560P	•	Q

Model Example: DTMT-MD1560P.Q

Media Top | Center Spine

- > CENTER SPINE ONLY for use on media frames. For a complete table, also specify the frame and 2-piece top separately.
- > Media tables require separate specification of the frame, 2-piece media top and center spine
- > Available with or without factory installed grommets 48"w top grommet options: None, 1- centered 60"w & 72"w top grommet options: None, 1- centered, 2- off center (15" from each end)
- > Standard with Black 2mm edge band only

> Field installed, hardware included



Base Model	Description	Units Per Ctn	Cubes Each Ctn	Lbs Each	Premium Laminate List Price
DTMT-CS48E	6"d x 48"w 2mm Edge Band	1	0.3	7.0	\$155
DTMT-CS60E	6"d x 60"w I 2mm Edge Band	1	0.4	8.5	\$166
DTMT-CS72F	6"d x 72"w L 2mm Edge Band	1	0.5	10.5	\$200

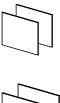
Model Builder | Center Spine

Base Model	1st Option Laminate Color	2nd Option Edge Color	3rd Option Grommets
	Echo Blond (8H) Walnut Heights (8L) Echo Tan (8J) Skyline Walnut (8M) High Line (8K)	Black (0)	None (X) \$0 One Grommet (1) \$18 Two Grommets (2) \$30
DTMT-CS48E	8J	0	х

Model Example: DTMT-CS48E.8J.0.X



- adjustable legs set at 29" or 42".
- > For use on any 30"d or 36"d 2.0 welded frames. Not available for 24"d frames.
- > Specified laminate will be the same on both sides
- > Includes attachment brackets and hardware. Brackets are titanium only.
- > Standard with Black 2mm edge band only





ALL ITEMS ON THIS PAGE ARE DISCONTINUED

Model Builder | Frames

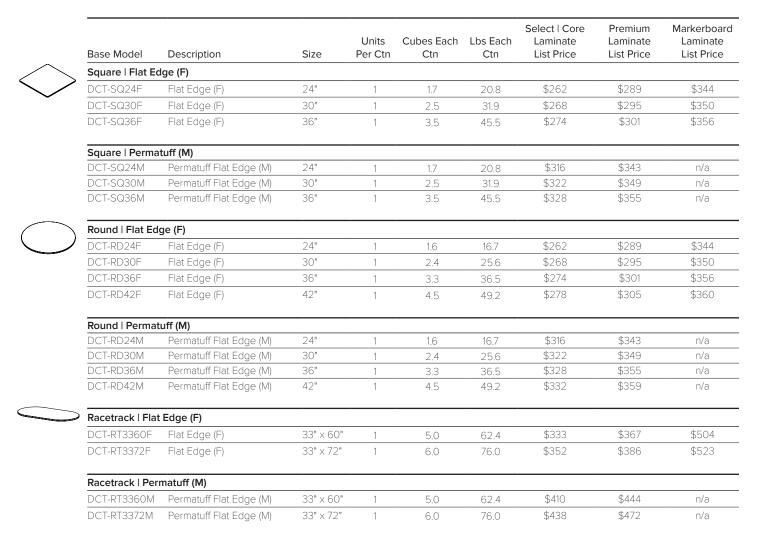
Base Model		1st Option Laminate Color		2nd Option Edge Color
		Echo Blond (8H) Echo Tan (8J) High Line (8K) Walnut Heights (8L) Skyline Walnut (8M)		Black (0)
DTMEP-3042E	•	8L	•	0

Model Example: DTMEP-3042E.8L.0

drtcobe

Application & Specification Rules

- > Tops and bases are priced and specified separately
- > Tops and bases ship in separate cartons, field assembly of tops required
- > Separately specified 3" round grommets available for field installation. See page 89
- > 3" round grommet opening compatible with Power Data Centers. See page 89
- > Use a single 18" diameter base for 24" and 30" square or round tops. Use 2 for racetrack tops.
- > Use a single 24" diameter base for 36" and 42" square or round tops



Model Builder

Base Model		1st Option Top Color		2nd Option Edge Color
		See page 49-50 for available top colors and codes.		EDGES ONLY (F) Black (0) Natural (8) Titanium (4) EDGE ONLY (M) Black (0)
DCT-SQ24M	•	2C	•	8

Model Example: DCT-SQ24M.2C.8

<u>artcobe</u>

Application & Specification Rules

- > Price is for complete base
- > Bases ship KD with 1- disc base and 1- column in separate boxes, field assembly required
- > Bases and tops are priced, specified and shipped separately
- > Available in 30" table or 42" café heights
- > Columns include upper cableway notch for cord management
- > Disc base includes nylon leveling glides
- > Available in black or titanium paint finishes only
- > Specify one (1) base per round and square tops and two (2) bases for racetrack tops



Base Model	Size	Disc Base Ctn Cubes Each	Disc Base Ctn Lbs Each	Column Ctn Cubes Each	Column Ctn Lbs Each	List Price
Base Assembly	30" Table Height					
DCBR-1830	18" dia x 30"h	.5	14.2	2.8	30.2	\$220
DCBR-2430	24" dia x 30"h	.8	24.5	2.8	30.2	\$271



Base Assembly | 42" Table Height

DCBR-1842	18" dia x 42"h	.5	14.2	4.0	41.4	\$260
DCBR-2442	24" dia x 42"h	.8	24.5	4.0	41.4	\$311

Application Guide

	Square Top				Roun	nd Top Racetrack Top			ack Top
	24"	30"	36"	24"	30"	36"	42"	33" x 60"	33" x 72"
30" Table Height	DCBR-1830	DCBR-1830	DCBR-2430	DCBR-1830	DCBR-1830	DCBR-2430	DCBR-2430	DCBR-1830	DCBR-1830
42" Table Height	DCBR-1842	DCBR-1842	DCBR-2442	DCBR-1842	DCBR-1842	DCBR-2442	DCBR-2442	DCBR-1842	DCBR-1842

Model Builder | Cafe' Bases

Base Model		Option Paint Color
		Black (7) \$0 Titanium (4) \$0
DCBR-2430	•	4

Model Example: DCBR-2430.4

drtcobell

Application & Specification Rules

> ALL COMPONENTS SPECIFIED, PRICED AND SHIPPED SEPARATELY



RECTANGLE 2" POST LEG

(1) DTDT-RC3060F (1) DTLK-2AAP (1) DPFS-BBFR

Post Leg Support
Pedestal

> Specify Top, Pedestal, Leg Kit and Accessories



RECTANGLE T-LEG

(1) DTDT-RC3060F (1) DTLK-1TF30 (1) DPFS - BBFR Top T-Leg Support Pedestal

Units

> REQUIRES FIELD INSTALLATION OF TOP, PEDESTAL AND LEGS



D-SHAPE T-LEG

(1) DTDT-D3060F (1) DTLK-1TF30 (1) DPFS-BBFR

Lbs

Top T-Leg Support Pedestal

List Price



P-SHAPE T-LEG

(1) DTDT-PR3072 (1) DTLK-1TF30 (1) DPFS-BBFR P-Top Leg Support Pedestal

Tops

- > Top options include 1-1/8" Particleboard core with HPL and flat edge (F) or 1" MDF core with HPL and flat permatuff edge (M)
- > Must specify "F" or "M" edge code in base model
- > Tops are pre-drilled for pedestal and leg installation
- > All rectangular and D-shape tops are non-handed
- > Field install pedestals for RH or LH application

Cubes

- > P-shaped tops are handed. Specify RH or LH specific tops
- > "P" extends from the user side of the top

List Price



Base Model	Size	Per Carton	Each Ctn	Each Ctn	Flat Edge (F)	Permatuff (M)
Rectangular Top						
DTDT-RC3048 🛚	30"d x 48"w	1	3.9	54.3	\$248	\$310
DTDT-RC3060 🛚	30"d x 60"w	1	4.8	72.6	\$294	\$367
DTDT-RC3072	30"d x 72"w	1	5.6	90.6	\$328	\$409



D-Shape Top						
DTDT-D3060 🛮	30"d x 60"w	1	4.8	70.5	\$362	\$435
DTDT-D3072 7	30"d x 72"w	1	5.6	88.5	\$410	\$491



P-Shape Top						
DTDT-PR3072 7	30"d x 72"w, RH	1	6.7	92.3	\$514	\$595
DTDT-PL3072	30"d x 72"w, LH	1	6.7	92.3	\$514	\$595

Model Builder

Base Model	Option 1 Top Laminate		Option 2 Edge Color
Select the edge type. Must add "F" or "M" as the last character of the base model	See page 49 for available laminates.		FLAT EDGES ONLY (F) Black (0) Natural (8) Titanium (4) PERMATUFF EDGE ONLY (M) Black (0)
DTDT-PL3072 F	Т7	•	8

Model Example: DTDT-PL3072F.T7.8

Leg Supports

2.0" DIAMETER POST LEG

- > FOR USE WITH RECTANGULAR TOPS ONLY
- > Standard with nylon adjustable glides
- > Field installation required

T-LEG SUPPORT

- > USE WITH RECTANGULAR, D-SHAPE and P-SHAPE TOPS > Includes mounting hardware
- > Standard with nylon adjustable glides
- > Field installation required

> 24" Foot Depth



Base Model	Use with Top	Description	Units Per Ctn	Cubes Each	Lbs Each Unctn	List Price
DTLK-2AAP.3.4	Rectangle	Post Leg, 2Pk, Glide, Titanium	2	0.9	13.2	\$64
DTLK-1TF30G.4	Rectangle D,P	T-Leg, 1Pk, Glide, Titanium	1	0.9	6.0	\$158
DTLK-1TF30C.4	Rectangle D,P	T-Leg, 1Pk, Casters, Titanium	1	0.9	6.0	\$202

^{*}Shown with glides

Pedestals

- > Use on all Rectangular, D-Shape and P-Shape Tops
- > Use for RH or LH applications
- > Ships with Top Mounting Bracket and hardware
- > Field installation required

- > Box drawer includes pencil tray and drawer divider
- > File drawer includes follower block
- > File drawer has high sides for front to back filing
- > Pedestals standard with Glides

- > Drawers feature steel ball-bearing drawer slides
- > Standard with Lock / Random Keyed
- > Standard with Full Radius Drawer Pull



Base Model	Size	Description	Units Per Carton	Cubes Each Ctn	Lbs Each Ctn	List Price
DPFS-BBFR.L.4	Box/Box/File	Freestanding Support Pedestal, Titanium	1	9.8	90.0	\$679

Caster Pack - Post Leg

> Field installation required

- > Specify Kit specific to Post or legs only
- > Black only, no color specification required

> Kit includes four (4) pedestal casters and two (2) leg casters



<u>.</u>	Base Model	Use With	Description	Per Carton	Each Ctn	Each Ctn	Price
)	DTD-CPP	Post Leg	Caster Pack, Post Leg	-	0.8	0.8	\$44

Felt Glide Packs



			Units	Cubes	Lbs	List
Base Model	Size	Description	Per Carton	Each Ctn	Each Ctn	Price
TA-GFK	Post Leg	Felt Glide Pack, Post Leg, 100PK	100	0.10	5.0	\$334
TA-GFKTLEG	T-Leg	Felt Glide Pack, T-Leg, 100PK	100	0.10	5.0	\$334

drtcobe

Application & Specification Rules

- > Teacher desk tops are pre-drilled for easier field installation of screens
- > Clear-frosted acrylic screens, includes brackets and hardware for field installation
- > 12"h screens may be installed in two positions.

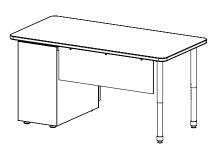
 Up as a privacy screen (9"h above work surface)
 or down as a modesty panel (12" below work surface)
- > 22"h screens extend 9"h above and 12" below work surface for privacy.

Base Model	Size	Units Per Ctn	Cubes Each Ctn	Lbs Each Ctn	List Price
12" H Screens					
TA-SA1224.F	12"h x 24"w	1	0.3	4.0	\$150
TA-SA1236.F	12"h x 36"w	1	0.5	5.8	\$225
TA-SA1248.F	12"h x 48"w	1	0.7	7.7	\$259
TA-SA1260.F	12"h x 60"w	1	0.9	9.6	\$324

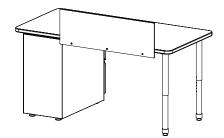
22" H Screens					
TA-SA2224.F	22"h x 24"w	1	0.7	7.1	\$25
TA-SA2236.F	22"h x 36"w	1	1.0	10.4	\$29
TA-SA2248.F	22"h x 48"w	1	1.3	13.8	\$47
TA-SA2260.F	22"h x 60"w	1	1.6	17.2	\$64

Application Guide | Teacher Desk

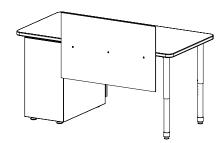
Top Shape	Pedestal Configuration	Desk Width	Use Screen Width		
		48"w	24"w Screen		
	Single	60"w	36"w Screen		
Rectangular		72"W	48"w Screen		
	Double	60"W	24"w Screen		
	Double	72"W	36"w Screen		
D-Shape	Single	60"W	24"w Screen		
р-зпаре	Single	72"W	36"w Screen		
P-Shape	Single	72"W	24"w Screen		



12"h Screen Modesty Position



12"h Screen Privacy Position



22"h Screen Modesty and Privacy

ALPHABET

STATEMENT OF LINE - 106

FINISH CODE MATRIX - 107

SEATING - 109

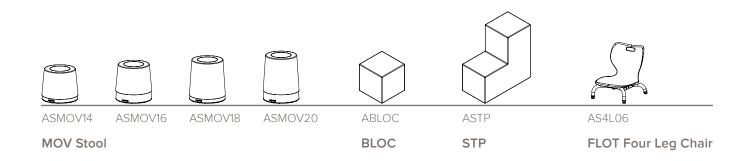
STUDENT DESKS - 118

TABLES - 119

artcobel

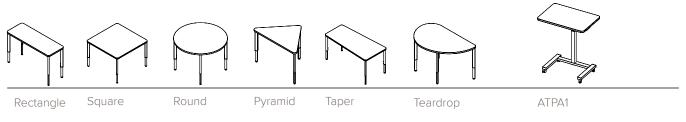
STATEMENT OF LINE

ALPHABET









Shape Tables ARISE Podium

		Seating										Student Desk	Tables	
Frame Finishes Core	Code	MOV Stool	BLOC	STP	FLOT Four Leg Chair	Four Leg Chair	Cantilever Chair	Four Leg Caster Chair	Task Chair	Stool, Swivel	Stool, Four Leg	Four Leg Study Desk	ARISE Podium	Alphabet Tables
Black	7	_	-	_	✓	✓	√	✓	√	√	√	✓	-	✓
Chardark	2	_	_	_	√	✓	√	✓	_	-	√	_	_	_
Chrome	5	_	_	_	√	✓	√	✓	_	-	√	-	_	_
Titanium	4	_	-	-	✓	✓	✓	✓	-	-	√	✓	✓	✓
Laminates Core							1							
Bannister Oak	08	-	_	_	_	_	_	_	_	_	_	✓	✓	√
Fusion Maple	7M	_	_	_	_	_	_	_	_	_	_	✓	✓	✓
Gray Glace	18	_	_	_	_	_	_	_	_	_	_	· ·	√	· /
Gray Nebula	69	_	_	_	_	_	_	_	_	_	_	√	✓	√
Mystique Night	F2	_	_	_	_	_	_	_	_	_	_	√	✓	√
Nepal Teak	72	_	_	_	_	_	_	_	_	-	_	/	√	✓
Wild Cherry	45	_	_	_	_	_	_	_	_	_	_	/	√	✓
Laminates Select	10						l .							
Blue Agave	U9	_	_	T _	T _	_	_	_	_	_	_	√	√	✓
Eggplant Eggplant	V2		_	_		_	_	_	_	_	_	· ·	· ✓	· ·
Pomegranate	V2	_	_	_	_	_	_	_	_	_	_	· ·	<i>√</i>	
Sprout	T5	_	_	_	_	_	_	_	_	_	_	· ·	<i>√</i>	· ·
Sweet Corn	U4	_	_	_	_	_	_	_	_	_	_	· ·	· ·	
Tangerine	T4	_	_	_	_	_	_	_	_	_	_	· ·	· ✓	· ·
Fizz Aqua	4A	_	_	_	_		_	_	_	_	_	· ·	<i>√</i>	· ·
Fizz Cream	4C	_	_	_	_	_	_	_	_	_	_	· ·	<i>√</i>	
Cotton Organic	2G	_	_	_	_	_	_	_	_	_	_	· ·	<i>√</i>	· ·
Cotton Raw	2N	_	_	_	_	_	_	_	_	_	_	· ·	· ✓	· /
Grey Nebula	69	_	_	_	_	_	_	_	_	_	_	· ·	<i>√</i>	· ·
Laminates Premium	00	_											,	
	8A												√	✓
Strandz Astro Strandz Vapor	8A 8B	-	-	-	-	-	-	-	-	-	-	-	√	✓
	8C	-	-					-		-			√	✓
Strandz Cosmic Echo Blond	8H	-	-	-	-	- ✓	- ✓	- ✓	- ✓	- ✓	- ✓	_	√	V /
Echo I Tan	8J	-	-	-	-	√	√	√	✓	√	✓	-	√	√
	8K					√	√	√	✓	√	√		√	√
High Line Walnut Haights	8K 8L	-	-	-	-	∨	√	√	✓	√	√	-	√	✓
Walnut Heights Skyline Walnut	8M	-	-	-	-	√	√	√	✓	√	√	-	√	✓
Laminates Markerboard		-	-			· ·	· ·	_ ·			· ·		· ·	,
													√	✓
White	W5	-	-	-	-	-	-	-	-	-	-	-	✓ ✓	✓ ✓
Dali	WL	-	-	-	-	-	-	-	-	-	-	-	✓ ✓	
Sol Vibrant Grann	WY	-	-	-	-	-	-	-	-	-	-	-		√
Vibrant Green	WG	-	-	-	-	-	-	-	-	-	-	-	√	√
Spectrum Blue	WB	-	-	-	-	-	-	-	-	-	-	-	✓	✓

		Seating											Tables	
Edges i Permatuff (N,M)	Code	MOV Stool	ВГОС	STP	FLOT Four Leg Chair	Four Leg Chair	Cantilever Chair	Four Leg Caster Chair	Task Chair	Stool, Swivel	Stool, Four Leg	Four Leg Study Desk	ARISE Podium	Alphabet Tables
Black	0	-	-	-	-	-	-	-	-	-	-	✓	✓	✓
Edges 3/4" Core Flat Ed	ge (G)		'	'	'	'			'	'	'	'		'
Black	0	-	_	_	_	_	-	-	_	_	_	✓	_	_
Natural	8	-	-	-	-	-	-	-	-	-	-	√	-	-
Titanium	4	-	-	-	-	-	-	-	-	-	-	✓	-	-
Edges 1 1/8" Core Flat Ed	ge (F)											,		
Natural	8	-	_	_	_	-	-	-	_	_	_	-	✓	✓
Titanium	4	-	-	-	-	-	-	-	-	-	-	-	✓	✓
Black	0	-	-	-	-	-	-	-	-	-	-	-	✓	✓
Standard Poly Shell Colors	5													
Apple Green	9E	✓	✓	✓	✓	✓	✓	√	✓	✓	✓	-	-	_
Azure	Z	✓	✓	✓	✓	✓	✓	✓	✓	✓	✓	-	-	-
Blueberry	9H	-	-	-	✓	✓	✓	✓	✓	✓	✓	-	-	-
Burgundy	В	-	-	-	✓	✓	✓	✓	✓	✓	✓	-	-	-
Chocolate	91	-	-	-	✓	✓	✓	✓	✓	✓	✓	-	-	-
Graphite	G	-	-	-	✓	✓	✓	✓	✓	✓	✓	-	-	-
Gray	K	-	-	-	✓	✓	✓	✓	✓	✓	✓	-	-	-
Navy Indigo	М	-	-	-	✓	✓	✓	✓	✓	✓	✓	-	-	-
Onyx	D	✓	✓	✓	✓	✓	✓	✓	✓	✓	✓	-	-	-
Ruby Red	V	✓	✓	✓	✓	✓	✓	✓	✓	✓	✓	-	-	-
Sand	3	-	-	-	✓	✓	✓	✓	√	✓	✓	-	-	-
Squash	9L	-	-	-	✓	✓	✓	✓	✓	✓	✓	-	-	-
Sunset Orange	95	✓	√	✓	√	✓	✓	✓	√	✓	√	-	-	-
Yellow	Υ	-	-	-	✓	✓	✓	✓	✓	✓	✓	-	-	-
Boot Glide Colors														
Graphite	G	-	-	-	✓	✓	-	-	-	-	-	-	-	-
Navy Indigo	М	-	-	-	✓	✓	-	-	-	-	-	-	-	-
Onyx	D	-	-	-	✓	✓	-	-	-	-	-	-	-	-

Specify now for orders beginning May 1, 2016

Application & Specification Rules

- > Always ships fully cartoned, one stool per carton
- > Standard convex base design allows controlled movement in all directions
- > Base provides a wider stance for stable and safe seating

- > Base and seat pad utilize a durable non-skid surface
- > Base and seat pad are standard light gray. Lower inner shell is standard dark gray.
- > Specify outer shell color



Base Model	Seat Height	Max Units Per Ctn	Cubes Each Ctn	Lbs Each Ctn	List Price Each
ASMOV14	14"	1	2.0	10.5	\$235
ASMOV16	16"	1	2.3	11.5	\$235
ASMOV18	18"	1	2.6	13.0	\$250
ASMOV20	20"	1	29	14 ()	\$250

Model Builder

Base Model		1st Option Shell Color	
		Apple Green (9E) Azure (Z) Onyx (D) Ruby Red (V) Sunset Orange (9S)	\$0 \$0 \$0 \$0 \$0
ASMOV18	•	9E	

Model Example: ASMOV18.9E



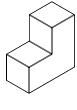
> Always ships fully cartoned, one per carton

> Constructed of durable polyethylene

> Specify poly shell color

\geq

Base Model	Seat Height	Max Units Per Ctn	Cubes Each Ctn	Lbs Each Ctn	List Price Each
BLOC					
ABLOC1414	14"	1	1.8	9.5	\$225
ABLOC1818	18"	1	3.7	14.5	\$275



STP					
ASTP1428	14"/28"	1	5.1	19.0	\$350

Model Builder

Base Model		1st Option Shell Color	
		Apple Green (9E) Azure (Z) Onyx (D) Ruby Red (V) Sunset Orange (9S)	\$0 \$0 \$0 \$0 \$0
ABLOC1818	•	9E	

Model Example: ABLOC1818.9E



- > Always ships fully cartoned, maximum four chairs per carton
- > Standard with nylon Surface Saver glide. For use with or without glide caps
- > Poly shell standard
- > Optional glide caps are available in steel, felt, non-skid or full surface nylon. See page 116.
- > Alphabet FLOT chairs stack five (5) high
- > Glide caps are field installed and attach directly to the nylon surface saver glide



Base Model	Seat	Max Units	Cubes Each	Lbs Each	List Price
	Height	Per Ctn	Ctn	Ctn	Each
AS4L06	6"	4	1.22	7.75	\$125

Model Builder

Base Model		1st Option Glide			2nd Option Frame Color		3rd Option Shell Color
		Boot Glide - Navy Indigo (M) S Boot Glide - Onyx (D)	\$0 \$6 \$6 \$6		Black (7) \$0 Chardark (2) \$0 Chrome (5) \$0 Titanium (4) \$0		POLY Apple Green (9E) Azure (Z) Blueberry (9H) Burgundy (B) Chocolate (91) Graphite (G) Gray (K) Navy Indigo (M) Onyx (D) Ruby Red (V) Sand (3) Squash (9L) Sunset Orange (9S) Yellow (Y)
AS4L06	•	4		•	2	•	9E

Model Example: AS4L06.4.2.9E



drtcobell

Application & Specification Rules

- > Always ships fully cartoned. Poly shell chairs are maximum 4-chairs per carton, bent multi-ply wood shell chairs always ship one per carton.
- > Shell options include glass filled polypropylene or laminated bent multi-ply wood shell
- > Alphabet four leg chairs stack four (4) high (Stacking multi-ply wood shells is not recommended)
- > Optional wire book rack available for 16" and 18" chairs. See page 117 (Not for use on multi-ply wood shell chairs)
- > Standard with Nylon Surface Saver glide. For use with our without glide caps.
- > Optional glide caps are available in steel, felt, non-skid or full surface nylon. See page 117
- > Glide caps are field installed and attach directly to the nylon surface saver glide
- > Meets or exceeds ANSI/BIFMA X6.1-2012 Educational Furniture Test Standards
- > All poly shell Alphabet four leg chairs are rated for use up to 300lbs



Base Model	Seat Height	Max Units Per Ctn	Cubes Each Ctn	Lbs Each Ctn	List Price Each
Dase Model	Tieigitt	T CI Cui		Cui	Lucii
Poly Shell					
AS4L12	12"	4	2.9	10.2	\$125
AS4L14	14"	4	2.9	10.2	\$125
AS4L16	16"	4	3.8	14.8	\$128
AS4L18	18"	4	3.8	15.0	\$128
Multi-ply Wood Shell					



Multi-ply Wood Shell					
AS4L16P	16"	1 (per ctn)	9.6	17.5	\$443
AS4L18P	18"	1 (per ctn)	9.6	18.0	\$443

Model Builder

Base Model		1st Option Glide		•	2nd Option Frame Color		•	3rd Option Shell Color	
		Nylon Surface Saver (4) \$(Boot Glide - Navy Indigo (M) \$(Boot Glide - Onyx (D) \$(Boot Glide - Graphite (G) \$(6		Black (7) \$ Chardark (2) \$ Chrome (5) \$ Titanium (4) \$	0		POLY Apple Green (9E) Azure (Z) Blueberry (9H) Burgundy (B) Chocolate (91) Graphite (G) Gray (K) Navy Indigo (M) Onyx (D) Ruby Red (V) Sand (3) Squash (9L) Sunset Orange (9S) Yellow (Y)	MULTI-PLY WOOD SHELL Echo Blond (8H) Echo Tan (8J) High Line (8K) Walnut Heights (8L) Skyline Walnut (8M)
AS4L16	•	4		•	2		•	9E	

Model Example: AS4L16.4.2.9E

drtcobe

Application & Specification Rules

- > Always ships fully cartoned. Poly shell chairs are maximum 4-chairs per carton, bent multi-ply wood shell chairs always ship one per carton.
- > Shell options include glass filled polypropylene or laminated bent multi-ply wood shell
- > 37mm dual-wheel casters standard black only
- > Standard hard wheel caster

- > Optional wire book rack available for 16" and 18" chairs. See page 116 (Not for use on multi-ply wood shell chairs)
- > Meets or exceeds ANSI/BIFMA X6.1-2012 Educational Furniture Test Standards



Base Model	Seat Height	Max Units Per Ctn	Cubes Each Ctn	Lbs Each Ctn	List Price Each	
Poly Shell						
AS4C16	16"	4	3.8	13.2	\$167	
AS4C18	18"	4	3.8	13.7	\$167	



Multi-ply Wood Shel	I				
AS4C16P	16"	1 (per ctn)	9.6	18.7	\$482
AS4C18P	18"	1 (per ctn)	9.6	19.2	\$482

Model Builder

Base Model		1st Option Caster		2nd Option Frame Color			3rd Option Shell Color	
		Hardwheel (H) \$	60	Black (7) Chardark (2) Chrome (5) Titanium (4)	\$0 \$0 \$0 \$0		POLY Apple Green (9E) Azure (Z) Blueberry (9H) Burgundy (B) Chocolate (91) Graphite (G) Gray (K) Navy Indigo (M) Onyx (D) Ruby Red (V) Sand (3) Squash (9L) Sunset Orange (9S) Yellow (Y)	MULTI-PLY WOOD SHELL Echo Blond (8H) Echo Tan (8J) High Line (8K) Walnut Heights (8L) Skyline Walnut (8M)
AS4C16P	•	Н	•	2		•	8H	

Model Example: AS4C16P.H.2.8H

<u>artcobe</u>

Application & Specification Rules

- > Always ships fully cartoned. Poly shell chairs are maximum 4-chairs per carton, bent multi-ply wood shell chairs always ship one per carton.
- > Shell options include glass filled polypropylene or laminated bent multi-ply wood shell
- > Optional wire book rack available for 16" and 18" chairs. See page 117 (Not for use on multi-ply wood shell chairs)
- > Alphabet cantilever chairs stack four (4) high (Stacking multi-ply wood shells is not recommended)
- > All poly shell Alphabet four leg chairs are rated for use up to 300lbs
- > Meets or exceeds ANSI/BIFMA X6.1-2012 Educational Furniture Test Standards

	Seat	Max Units	Cubes Each	Lbs Each	List Price
Base Model	Height	Per Ctn	Ctn	Ctn	Each
Poly Shell					
ASCL14	14"	4	2.9	13.9	\$163
ASCL16	16"	4	3.8	17.0	\$165
ASCL18	18"	4	3.8	17.6	\$165



Multi-ply Wood Shell					
ASCL16P	16"	1 (per ctn)	9.6	20.9	\$480
ASCL18P	18"	1 (per ctn)	9.6	21.5	\$480

Model Builder

Base Model		1st Option Glide		2nd Option Frame Color		3rd Option Shell Color
		Nylon (3) \$0 Steel (1) \$0 Non-Skid (2) \$6 Felt (F) \$6		Black (7) \$0 Chardark (2) \$0 Chrome (5) \$0 Titanium (4) \$0		POLY Apple Green (9E) Azure (Z) Blueberry (9H) Burgundy (B) Chocolate (91) Graphite (G) Gray (K) Navy Indigo (M) Onyx (D) Ruby Red (V) Sand (3) Squash (9L) Sunset Orange (9S) Yellow (Y)
ASCL18P	•	3	•	4	•	8L

Model Example: ASCL18P.3.4.8L

> Always ships fully cartoned.

- > Shell options include glass filled polypropylene or > Standard with welded foot rest laminated multi-ply wood shell



Base Model	Seat Height	Units Per Ctn	Cubes Each Ctn	Lbs Each Ctn	List Price Each
Poly Shell					
AS4ST24	24"	1	9.0	32.0	\$211
AS4ST30	30"	1	11.5	34.0	\$217



Multi-ply Wood Shell					
AS4ST24P	24"	1	9.0	36.5	\$526
AS4ST30P	30"	1	11.5	38.5	\$532

Model Builder

Base Model		1st Option Glide	2nd Option Frame Color		3rd Option Shell Color
		Nylon Surface Saver (4) \$0 Field installed GLIDE CAPS available in steel, felt, non-skid and full surface nylon. See page 117	Black (7) \$0 Chardark (2) \$0 Chrome (5) \$0 Titanium (4) \$0		POLY Apple Green (9E) Azure (Z) Blueberry (9H) Burgundy (B) Chocolate (91) Graphite (G) Gray (K) Navy Indigo (M) Onyx (D) Ruby Red (V) Sand (3) Squash (9L) Sunset Orange (9S) Yellow (Y)
AS4ST30	•	4	4	•	9E

Model Example: AS4ST30.4.4.9E

- > Always ship fully cartoned, poly and multi-ply wood shell > Standard with Five-star base with swivel and models ship one unit per carton
- > Shell options include glass filled polypropylene or laminated bent multi-ply wood shell
- > Stool includes height adjustable 18" diameter foot ring
- pneumatic height adjustment
- > Base available with hard casters or bell glides
- > Black base only, no color specification required
- > Meets or exceeds ANSI/BIFMA X6.1-2012 Educational Furniture Test Standards

Base Model	Description	Seat Height	Units Per Ctn	Cubes Each Ctn	Lbs Each Ctn	List Price Each
Task Chair			_			
ASTA18	Poly shell	16" - 21"	1	6.2	23.5	\$240
ASTA18P	Multi-ply wood shell	16" - 21"	1	6.2	24.8	\$555



Stool						
ASST18	Poly shell	22" - 32"	1	6.2	28.0	\$283
ASST18P	Multi-ply wood shell	22" - 32"	1	6.2	29.3	\$598

Model Builder

Base Model		1st Option Caster/Glide		2nd Option Shell Color	
		Hard wheel Caster (H) \$0 Bell Glide (B) \$13		POLY Apple Green (9E) Azure (Z) Blueberry (9H) Burgundy (B) Chocolate (91) Graphite (G) Gray (K) Navy Indigo (M) Onyx (D) Ruby Red (V) Sand (3) Squash (9L) Sunset Orange (9S) Yellow (Y)	MULTI-PLY WOOD SHELL Echo Blond (8H) Echo Tan (8J) High Line (8K) Walnut Heights (8L) Skyline Walnut (8M)
ASTA18	•	Н	•	9E	

Model Example: ASTA18.H.9E

Surface Saver Glide Caps

> 100 glide CAPS (caps only) per kit. Includes one (1) installation/removal tool per kit

Base Model

- > Use base model only for specification. No options required.
- > Includes one (1) glide cap removal tool per kit

- > For use on all series chairs with nylon surface saver glides to replace or change glide type in the field
- > For use on all chairs or desks with nylon surface saver glides (4)
- > Glide caps are NOT for use on standard nylon (3) or steel (1) swivel glides
- > Glide caps are field installed and attach directly to the nylon surface saver glide (4)

Lbs Each

Ctn

List Price

> Caps are interchangable

Cubes Each

Ctn

Surface Saver Glide Caps | Replacement Kits

Description

ASA-GCK1	Glide Caps Steel	100	0.1	2.0	\$78
ASA-GCK2	Glide Caps I Non-Skid	100	0.1	1.0	\$64
ASA-GCK3	Glide Caps Nylon	100	0.1	0.8	\$41
ASA-GCKF	Glide Caps Felt	100	0.1	1.4	\$64

Units Per

Ctn

Underseat Wire Book Basket

one (1) ASA-CWBB you will receive four (4) baskets

- > Wire book basket is not for use on multi-ply wood shell chairs
- > Wire book basket sold as 4-pack only. By ordering
- > Wire book basket available in chrome only, no color specification required
- > Wire book basket for use on poly shell 16" and 18" four leg and poly shell cantilever models only. Not for use on 12" or 14" chairs



Base Model	Description	Units Per Ctn	Cubes Each Ctn	Lbs Each Ctn	List Price
ASA-CWBB	4-pack, chrome only	4	2.1	9.9	\$121

Chair Dolly



Base Model	Description	Units Per Ctn	Cubes Each Ctn	Lbs Each Ctn	List Price
2-Wheel Unive	orsal				
016U	> Lifts under the seat	1	11.3	31.0	\$366

> For use with 4-Leg or Cantilever chairs

OLTCO DE

Application & Specification Rules

- > Always ships fully cartoned with desks pre-set at 29"h
- > 20x26 ship maximum two units per carton and 20x36 ship one per carton
- > Fully welded leg and frame assembly
- > Both upper and lower leg is painted specified frame color. Not available in chrome
- > Standard with adjustable nylon leveling glides, 1" adjustment range
- > Felt glides (TA-GFK) available for field installation only. See page 117 for glide packs
- > Available with or without factory installed book boxes. Back pack hook not available factory installed
- > See page 28 to order book boxes or back pack hooks separately for field installation

Base Model	Description	Height	Max Units Per Ctn	Cubes Each Ctn	Lbs Each Ctn	List Price Each
Rectangle 20"	x 26"					
ASWA6G	3/4" Laminate Flat Edge (G)	22" – 35"	2	13.0	77.0	\$361
ASWA6N	3/4" Laminate Permatuff Edge (N)	22" – 35"	2	13.0	77.0	\$399
Rectangle 20"		22" 25"		45.0	F40	\$400
ASWAJG	3/4" Laminate I Flat Edge (G)	22" – 35"	1	15.0	54.0	\$400
ASWAJN	3/4" Laminate I Permatuff Edge (N)	22" – 35"	1	15.0	54.0	\$446

Model Builder

Base Model		1st Option Glide			2nd Option Frame Color		•	3rd Option Top Laminate	4th Option Edge Color
		Nylon (3)	\$0		Black (7) Titanium (4)	\$0 \$0		See page 107 for available laminates	Flat Edge (G) Black (0) Natural (8) Titanium (4) Permatuff (N) Black (0)
ASWA6G	•	3		•	4		•	T7	4

Model Example: ASWA6G.3.4.T7.4

- > Standard 24"d x 36"w laminate top with 1-1/8" particle board core and flat edge or 1" MDF core with permatuff edge
- > Fully welded base standard with 50mm hard wheel locking casters
- > Recommended accessories are specified separately and field installed. Tops are not pre-drilled.

Base Model

Description

- > Smooth and efficient pneumatic cylinder, one-hand operation
- > Unit ships KD, field assembly required
- > Top height adjustment range of 30.5" 50.0"
- > Standard in titanium finish

Cubes Each

Ctn

0.2

0.7

6

Lbs Each

Ctn

<1

7.1

92

List

Price

\$13

\$255

\$453



, [Base Model	Description	Max Units Per Ctn	Cubes Each Ctn	Lbs Each Ctn	Core/Select Laminates List Price	Premium Laminates List Price	Markerboard Laminates List Price
,	ATPA1F	Arise, 24" x 36" Top, Flat Edge Height Adjustable 30.5" - 50.0"	1	7.4	88.0	\$1,350	\$1,380	\$1,425
,	ATPA1M	Arise, 24" x 36" Top, Permatuff Edge Height Adjustable 30.5" - 50.0"	1	7.4	88.0	\$1,406	\$1,436	N/A

Units

Per Ctn

1

1













TA-GR3

Screen TA-SA2224.F

Mobile Pedestal DPM-BFR.L.4



TA-1BBP17	17.13"w x 13.25"d x 5.5"h	1	1.7	3.8	\$57
Wire Book Box	, Single Pack				
TA-1BBW15	15"w x 13.25"d x 5.25"h, Chrome	1	1.4	4.0	\$62
TA-1BBW20	20"w x 18.5"d x 5.25"h, Chrome	1	2.6	5.4	\$62
Perforated Me	tal Book Box, Single Pack		1	1	
TA-1BBM16	16"w x 13.22"d x 5.13"h, Titanium	1	1.4	4.8	\$78
TA-1BBM22	21.75"w x 14.25"d x 5.13"h, Titanium	1	1.7	5.9	\$78
Full Metal Boo	k Box, Single Pack			1	
TA-1BBFM17	17"w x 14.0"d x 5"h, Titanium	1	1.7	7.5	\$78
Backpack Hoo	k		1	1	
TA-BPH1	2.25"w x 1.22"d x 2.35"h, Chrome, 1-Pack	1	0.1	0.1	\$10

Model Builder

24"w x 22"h

Base Model		1st Option Frame Color		2nd Option Top Laminate		3rd Option Edge Color
		Titanium (4) \$0		See page 107 for available laminates		Flat Edge (F) Black (O) Natural (8) Titanium (4) Permatuff (M) Black (O) Replace (M) Black (O)
ATPA1F	•	4	•	T5	•	4

ATPA1F.4.T5.4 Model Example:

3" Round Grommet (Black)

Box/File, Locking (Titanium)

artcobel

Application & Specification Rules

- > Tops always ship fully cartoned
- > Tops and leg kits are specified and shipped separately. See page 124 for leg kits
- > Flat edge (F) is standard on 1-1/8" particleboard core with high pressure laminate
- > Permatuff edge (M) is standard 1" MDF core with high pressure laminate
- > Tops include quick-set brackets factory installed for easy field installation of legs
- > All tops require 4-legs with the exception of Pyramid which uses 3-legs



ALL ITEMS ON THIS PAGE ARE DISCONTINUED





Model Builder

Base Model		1st Option Top Laminate		2nd Option Edge Color
		See page 107 for available laminates		Natural (8) Titanium (4) Black (0)
ATT-RD42F	•	8A	•	8

Model Example: ATT-RD42F.8A.8

artcobel

Application & Specification Rules

- > Tops always ship fully cartoned
- > Tops and leg kits are specified and shipped separately. See page 124 for leg kits
- > Flat edge (F) is standard on 1-1/8" particleboard core with high pressure laminate
- > Permatuff edge (M) is standard 1" MDF core with high pressure laminate
- > Tops include quick-set brackets factory installed for easy field installation of legs
- > All tops require 4-legs with the exception of Pyramid which uses 3-legs









Model Builder

Base Model		1st Option Top Laminate		2nd Option Edge Color
		See page 107 for available laminates		Natural (8) Titanium (4) Black (0)
ATT-PY36F	•	8L	•	8

Model Example: ATT-PY36F.8L.8

- > Tops always ship fully cartoned
- > Tops and leg kits are specified and shipped separately. See page 124 for leg kits
- > Flat edge (F) is standard on 1-1/8" particleboard core with high pressure laminate
- > Permatuff edge (M) is standard 1" MDF core with high pressure laminate
- > Tops include quick-set brackets factory installed for easy field installation of legs
- > All tops require 4-legs with the exception of Pyramid which uses 3-legs



ALL ITEMS ON THIS PAGE ARE DISCONTINUED





Model Builder

Base Model		1st Option Top Laminate		2nd Option Edge Color
		See page 107 for available laminates		Black (0)
ATT-RD42M	•	8A	•	0

Model Example: ATT-RD42M.8A.0

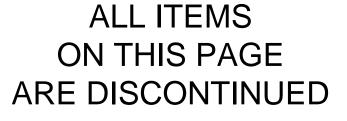
grtcobe

Application & Specification Rules

- > Tops always ship fully cartoned
- > Tops and leg kits are specified and shipped separately. See page 124 for leg kits
- > Flat edge (F) is standard on 1-1/8" particleboard core with high pressure laminate
- > Permatuff edge (M) is standard 1" MDF core with high pressure laminate
- > Tops include quick-set brackets factory installed for easy field installation of legs
- > All tops require 4-legs with the exception of Pyramid which uses 3-legs









Model Builder

Base Model		1st Option Top Laminate		2nd Option Edge Color		
		See page 107 for available laminates		Black (0)		
ATT-PY36M	•	8L	•	0		

Model Example: ATT-PY36M.8L.8

Leg Kits

- > Tops and leg kits are specified and shipped separately. See pages 120-123 for tops
- > All tops require 4-legs with the exception of Pyramid which uses 3-legs
- > Field installed only, legs ship pre-set for 29" table height
- > Legs are height adjustable 22" – 35" in 1" increments
- > Standard with nylon leveling glide, 1" adjustment range
- > Both upper and lower leg is painted specified color
- > Legs are not available in chrome



Caster Pac

- > 50mm, dual-ha 3/8-16 x 1" thre
- > Black only







Model Builder | Leg Kits

Base Model		1st Option Glide	2nd Option Leg Color
		Nylon (3) \$0	Black (7) \$0 Titanium (4) \$0
ATLI-4AP	•	3	4

Model Example: ATLI-4AP.3.4



PRODIGY

STATEMENT OF LINE - 126

FINISH CODE MATRIX - 127

SEATING - 128

artcobell

STATEMENT OF LINE

PRODIGY



P100 Series | Four Leg Stacking Chair

		Seating
Frame Finishes Core		P100 Series Four Leg Chair
Black	7	✓
Chardark	2	✓
Chrome	5	✓
Titanium	4	✓
Standard Poly Shell Co	lors	
Graphite	G	✓
Navy Indigo	М	✓
Onyx	D	✓
Royal Blue	9B	✓
Ruby Red	V	✓
Boot Glide Colors		
Graphite	G	✓
Navy Indigo	М	✓
Onyx	D	✓

grtcobel

Application & Specification Rules

- > Always ships fully cartoned
- > P167 only available with 37mm dual wheel casters. Use code H in glide option field below.
- > Chairs stack 4 high

- > Standard with Nylon Surface Saver glide. For use with our without glide caps.
- > Standard with poly shell

- > Optional glide caps are available in steel, felt, non-skid or full surface nylon. See page 117
- > Glide caps are field installed and attach directly to the nylon surface saver glide



Base Model	Description	Seat Height	Max Units Per Ctn	Cubes Each Ctn	Lbs Each Ctn	List Price Each
P105		151/2"	5	2.3	13.0	\$91
P107		171/2"	5	3.9	14.0	\$100



Caster Chair					
P167	171/2"	5	4.5	18.5	\$146

Model Builder

Base Model	1st Option Glide			2nd Option Frame Color			3rd Option Shell Color
	Nylon Surface Saver (4) (P105, P107 only) Casters, Hardwheel (H) (P167 Only) Boot Glide - Navy Indigo (M) Boot Glide - Onyx (D) Boot Glide - Graphite (G)	\$0 \$0 \$6 \$6 \$6		Black (7) Chardark (2) Chrome (5) Titanium (4)	\$0 \$0 \$0 \$0		Graphite (G) Navy Indigo (M) Onyx (D) Royal Blue (9B) Ruby Red (V)
P167	Н		•	7		•	М

Model Example: P167.H.7.M

The warranty information below is effective on all Artcobell products for orders manufactured after January 1, 2016. For warranty information concerning orders placed prior to January 1, 2016. please refer to the warranty information contained in the published price list of the corresponding year. For additional information relating to warranty, please contact your Customer Service Representative.

Effective January 1, 2016

Artcobell warrants to the original purchaser that its products are free from defects in material and workmanship under normal classroom or commercial use for as long as the life of the product, except as set forth below.

During the warranty period, Artcobell will replace, or at its option, repair locally, repair at its factory, or return the purchase price of any Artcobell brand product manufactured after January 1, 2016 that, upon inspection by Artcobell, is determined to be defective in material or workmanship.

This warranty is subject to the following provisions:

Some natural variations occurring in polypropylene material or other natural materials are inherent to their character and are not considered defects. Artcobell does not warrant the colorfastness or matching of colors, grains, or textures of these materials. Customer's Own Material (COM) selected by and used atthe request of an original purchaser is not warranted.

Our products are intended for interior use — exterior use of them will void the warranty.

The materials and components listed below are covered from the date of sale according to the following:

- Mobile Cafeteria table torsion bars 5 years
- Seating controls, glides, pneumatic cylinders, casters, chroming and polymer-based components and foam – 3 years
- User-adjustable worksurface mechanisms, tablet arm mechanisms, lounge products, occasional tables, seating upholstery fabrics and vinyls and other covering materials – 3 years

This warranty does not apply to:

- · Normal wear and tear
- · Damage from environmental factors
- Damage from sharp objects (e.g., writing utensils, heeled shoes, scissors, jewelry, and keys)
- Damage from accident, alteration, misuse, or improper installation or maintenance
- Modifications or attachments to the product not approved by Artcobell
- Products used for rental purposes
- Damage caused by the carrier in-transit, which is handled under separate terms
- Third-party products Artcobell, to the extent possible, will pass through to the original purchaser (and process claims under) any warranty provided by third-party products supplied to Artcobell.
- All warranty claims are to be made in writing by the original purchaser. The original purchaser may be required to produce the invoice or other evidence to establish that a claim is within the warranty period.

To the extent allowed by law, Artcobell makes no other warranty, either express or implied, including any warranty or merchantability or fitness for a particular purpose. Artcobell is not liable for any indirect consequential or incidental damages. This warranty contains the original purchaser's exclusive remedy.

Your Artcobell Dealer is our resource in supporting your warranty requests. To obtain service under this warranty, please contact your Artcobell Dealer.